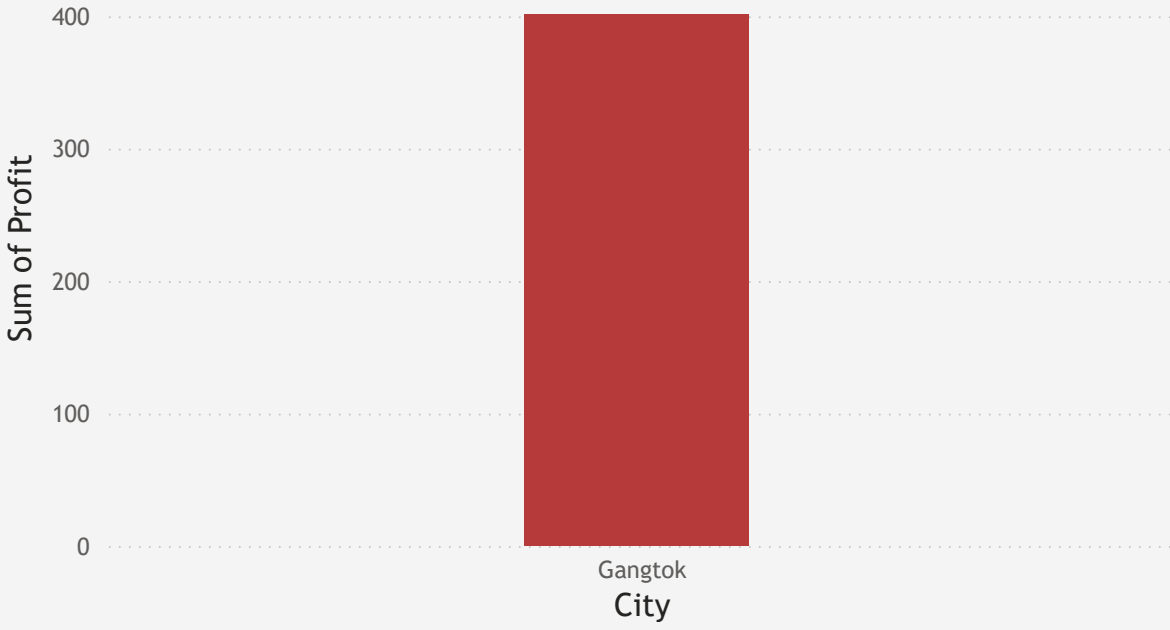


Sum of Profit by City



City

☐ Gangtok

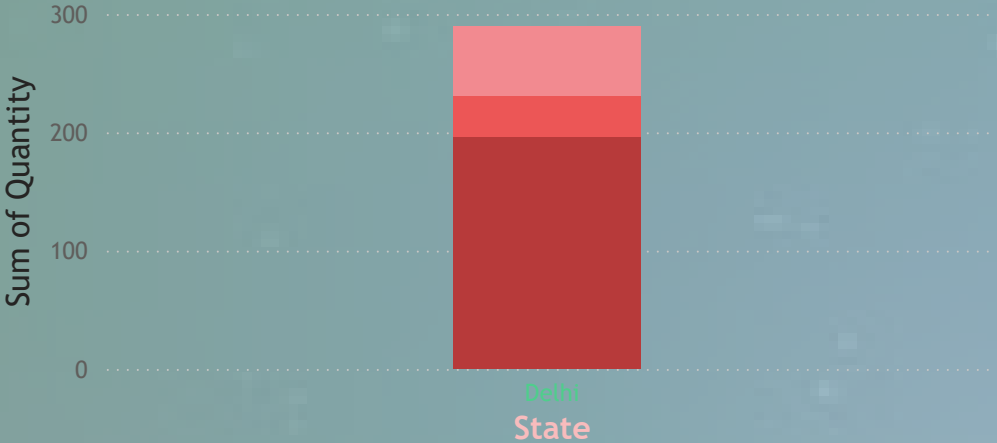
City

Ahmedabad	Amritsar	Bangalore
Bhopal	Chandigarh	Chennai
Delhi	Gangtok	Goa

DASHBOARD FOR THE GRAPH SUM OF QUANTITY AND CATEGORY

Sum of Quantity by State and Category

Category ● Clothing ● Electronics ● Furniture



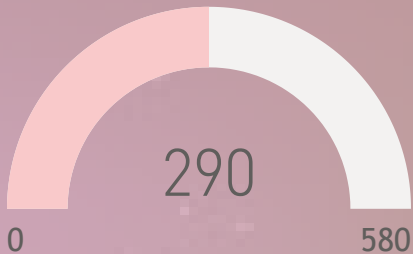
1958

Sum of Profit

State

Delhi

Sum of Quantity



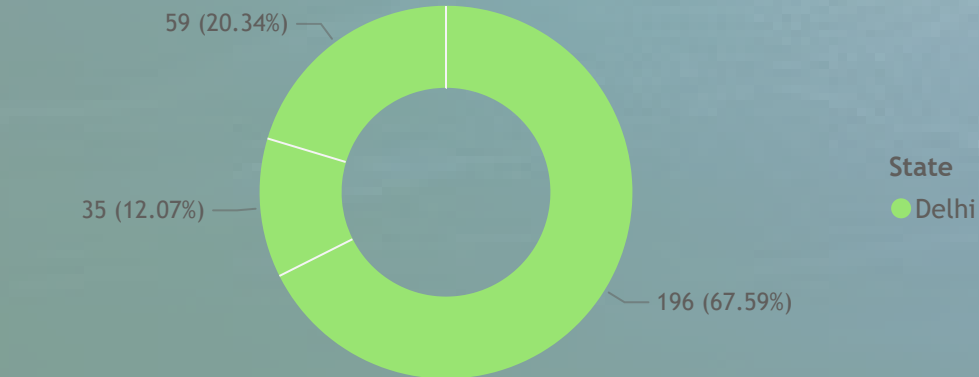
290

Sum of Quantity

State

Delhi

Sum of Quantity by State and Category



State	Sum of Quantity	Category
Delhi	196	Clothing
Delhi	59	Furniture
Total	290	

Delhi
State

196
Sum of Quantity

Clothing
Category

Delhi
State

35
Sum of Quantity

Electronics
Category

Delhi
State

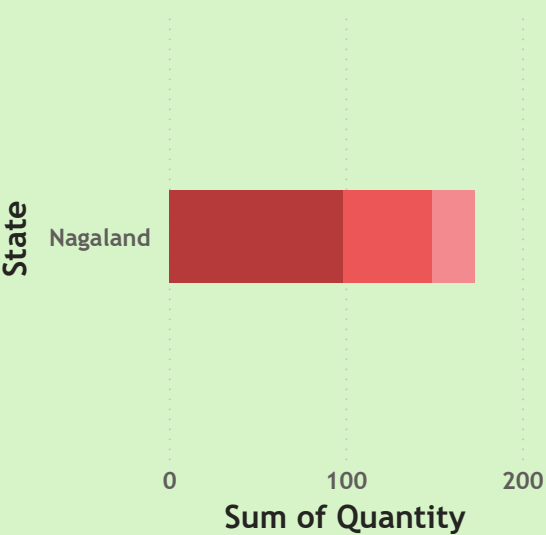
59
Sum of Quantity

Furniture
Category



State Wise Quantity and Profit

Category ● Clothing ● Electronics ▶



State	Sum of Quantity	Category
Nagaland	99	Clothing
Nagaland	50	Electronics
Nagaland	24	Furniture
Total	173	

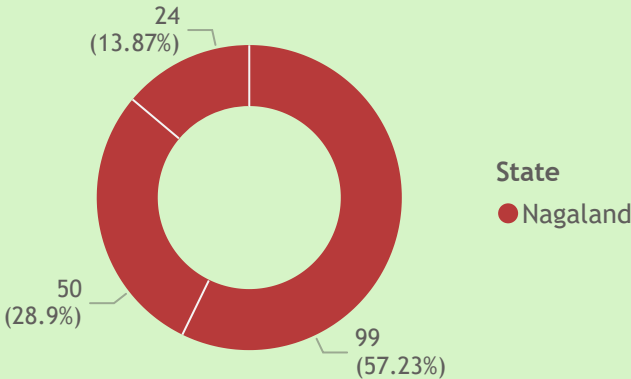
State Wise Quantity and Profit



40
Sum of Profit

173
Sum of Quantity

State Wise Quantity and Profit



Count of State by State

