



Credit Card Transaction Report

Q4

Q3

Q2

Q1

Week_Start_Date

All

Revenue

55M

Interest Earned

7.8M

Transaction
Amount

45M

Count

656K

Silver

Blue

Gold

Platinum

F

M

Low

Medium

High

Card_Category	Sum of Revenue	Sum of Interest_Earned	Sum of Total_Trans_Amt
---------------	----------------	------------------------	------------------------

Blue

46139398

6495888

36957875

Silver

5586332

812081

4586746

Gold

2454072

373784

2024078

Platinum

1135608

161629

953314

Total

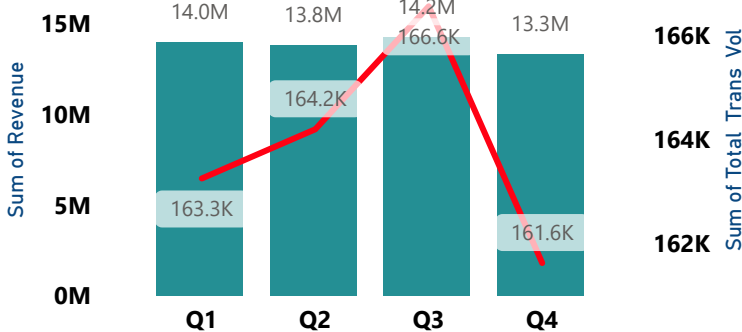
55315410

7843382

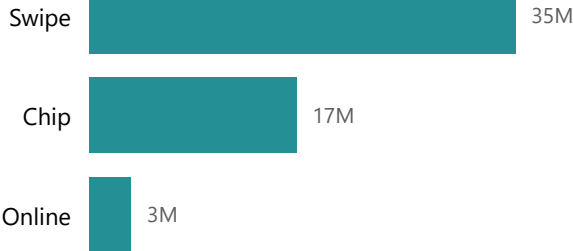
44522013

Revenue & Trans. done in quarters

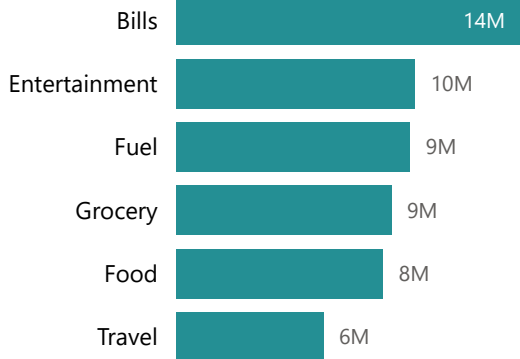
Sum of Revenue Sum of Total_Trans_Vol



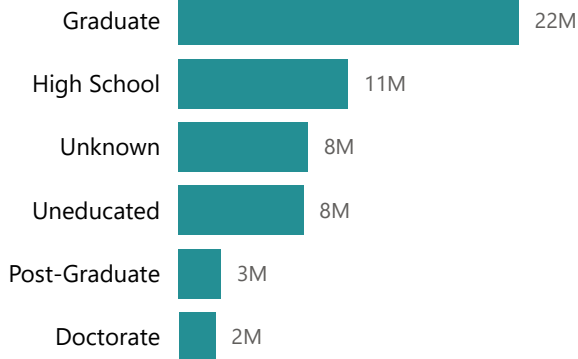
Revenue by Customer Job



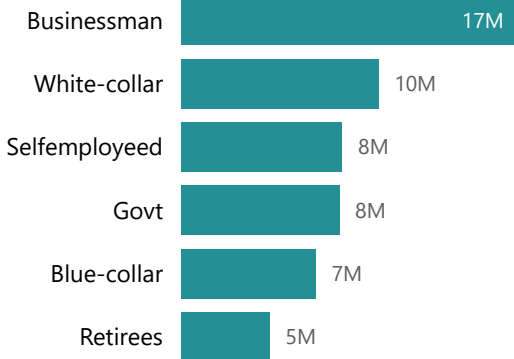
Revenue by Expenditure Type



Revenue by Education level Type



Revenue by Customer Job



Revenue from each card type

