

# BANK LOAN REPORT | SUMMARY



Total Loan Applications

38576

MTD Loan Applications

4314

MoM Loan Applications

6.9%

Total Funded Amount

\$435.76M

MTD Funded Amount

\$54M

MoM Loan Applications

13.0%

Average Interest Rate

12.0%

MTD Avg Int Rate

12.36%

MoM Avg Int Rate

3.47%

Average DTI

13.33%

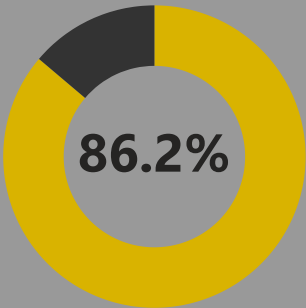
MTD Avg DTI

13.67%

MoM Loan Applications

2.73%

Good Loan



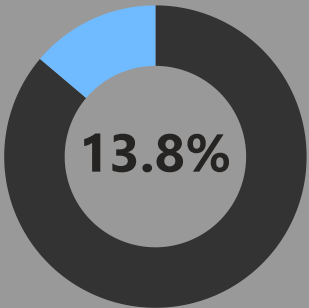
Good Loan Applications

33.2K

Good Loan Funded Amt

\$370.2M

Bad Loan



Bad Loan Applications

5.3K

Bad Loan Funded Amt

\$65.5M

address\_state

All

grade

All

purpose

All

Summary

Overview

Details

## Loan Status

loan_status	Total Loan Applications	Total Funded Amount	MTD Loan Applications	MTD funded Amount	Average Interest Rate	Average DTI
Charged Off	5333	\$6,55,32,225	649	\$87,32,775	13.9%	14.00%
Current	1098	\$1,88,66,500	213	\$39,46,625	15.1%	14.72%
Fully Paid	32145	\$35,13,58,350	3452	\$4,13,02,025	11.6%	13.17%
Total	38576	\$43,57,57,075	4314	\$5,39,81,425	12.0%	13.33%

# BANK LOAN REPORT | OVERVIEW



Select Meas...

Total Loan Appli...

address\_state

All

grade

All

Good vs Bad...

All

Summary

Overview

Details

Total Loan Applications

38576

MTD Loan Applications

4314

MoM Loan Applications

6.9%

Total Funded Amount

\$435.76M

MTD Funded Amount

\$54M

MoM Loan Applications

13.0%

Average Interest Rate

12.0%

MTD Avg Int Rate

12.36%

MoM Avg Int Rate

3.47%

Average DTI

13.33%

MTD Avg DTI

13.67%

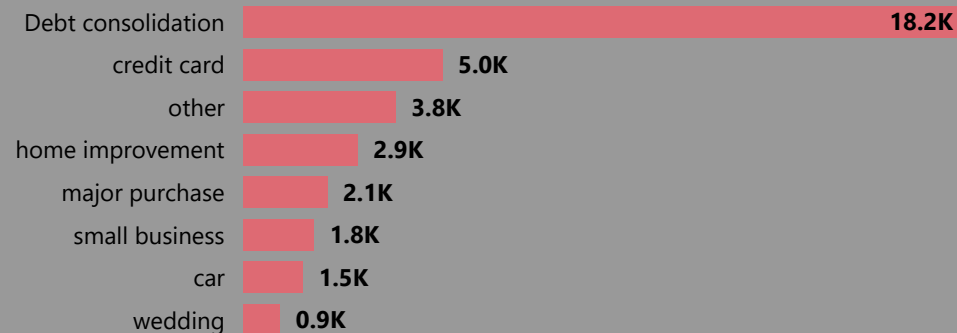
MoM Loan Applications

2.73%

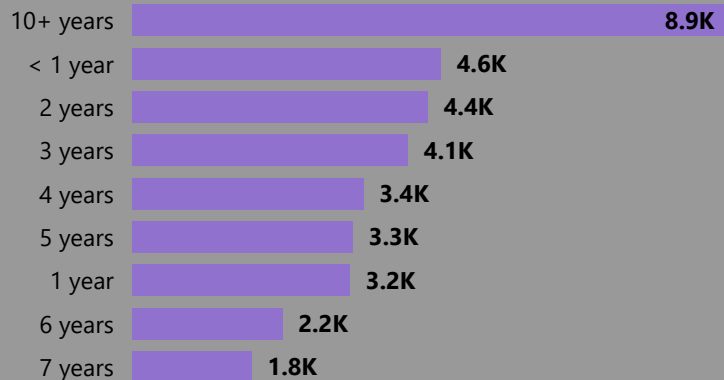
Total Loan Applications by Month



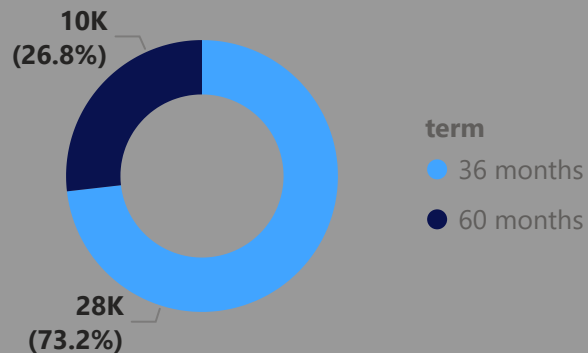
Total Loan Applications by purpose



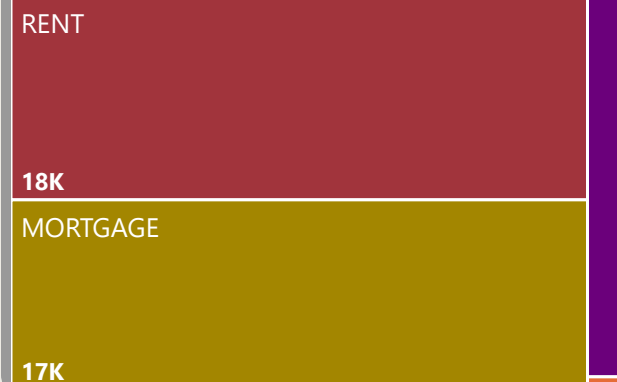
Total Loan Applications by Employee length



Total Loan Applications by term



Total Loan Applications by home\_ownership





# BANK LOAN REPORT | DETAILS

Total Loan Applications

38576

MTD Loan Applications

4314

MoM Loan Applications

6.9%

Total Funded Amount

\$435.76M

MTD Funded Amount

\$54M

MoM Loan Applications

13.0%

Average Interest Rate

12.0%

MTD Avg Int Rate

12.36%

MoM Avg Int Rate

3.47%

Average DTI

13.33%

MTD Avg DTI

13.67%

MoM Loan Applications

2.73%

Select Meas...

Total Loan Appli...

address\_state

All

grade

All

Good vs Bad...

All

Summary

Overview

Details

id	purpose	home_ownership	grade	sub_grade	issue_date	Total Funded Amount	Sum of int_rate	Sum of installment
54734	Debt consolidation	RENT	B	B4	09 August 2021	\$25,000	0.12	829.10
55742	credit card	RENT	B	B5	08 May 2021	\$7,000	0.11	228.22
57245	Debt consolidation	OWN	C	C2	10 March 2021	\$1,200	0.13	40.50
57416	Debt consolidation	RENT	C	C3	09 November 2021	\$10,800	0.14	366.86
58915	Debt consolidation	RENT	B	B3	08 April 2021	\$7,500	0.10	162.34
59006	credit card	MORTGAGE	C	C5	09 September 2021	\$3,000	0.14	102.92
61390	credit card	MORTGAGE	A	A5	10 February 2021	\$4,000	0.08	125.13
61419	Debt consolidation	RENT	D	D2	10 February 2021	\$5,600	0.15	194.02
62102	Debt consolidation	RENT	B	B1	10 April 2021	\$3,200	0.10	103.08
65426	car	MORTGAGE	B	B1	09 August 2021	\$4,000	0.11	131.22
65640	home improvement	MORTGAGE	C	C2	08 May 2021	\$5,000	0.11	87.19
66431	Debt consolidation	RENT	B	B5	09 February 2021	\$2,525	0.12	84.12
Total						\$43,57,57,075	4,647.96	1,26,09,065.74