



Overall



Vehicle Type



Revenue



Cancellation



Ratings

Date

01-07-2024

30-07-2024

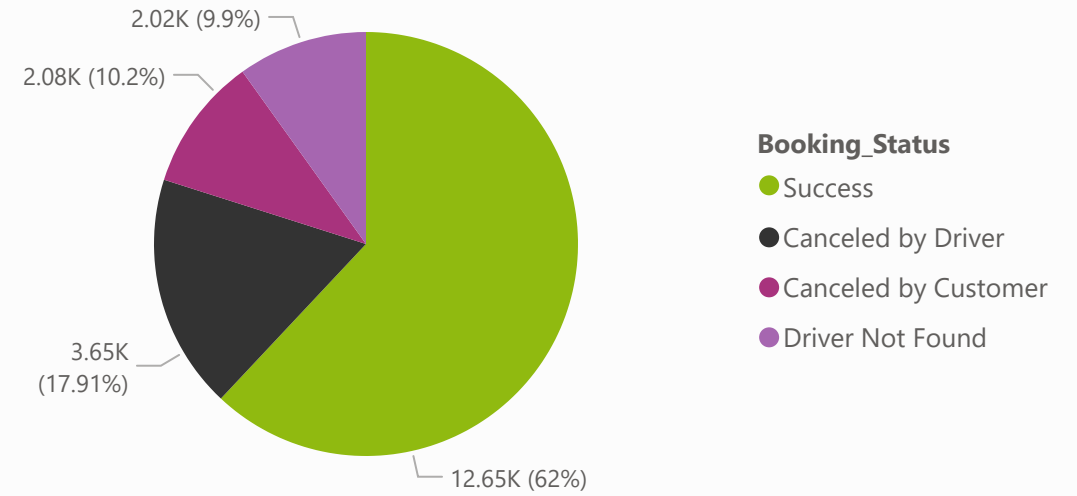
Total Bookings

20407

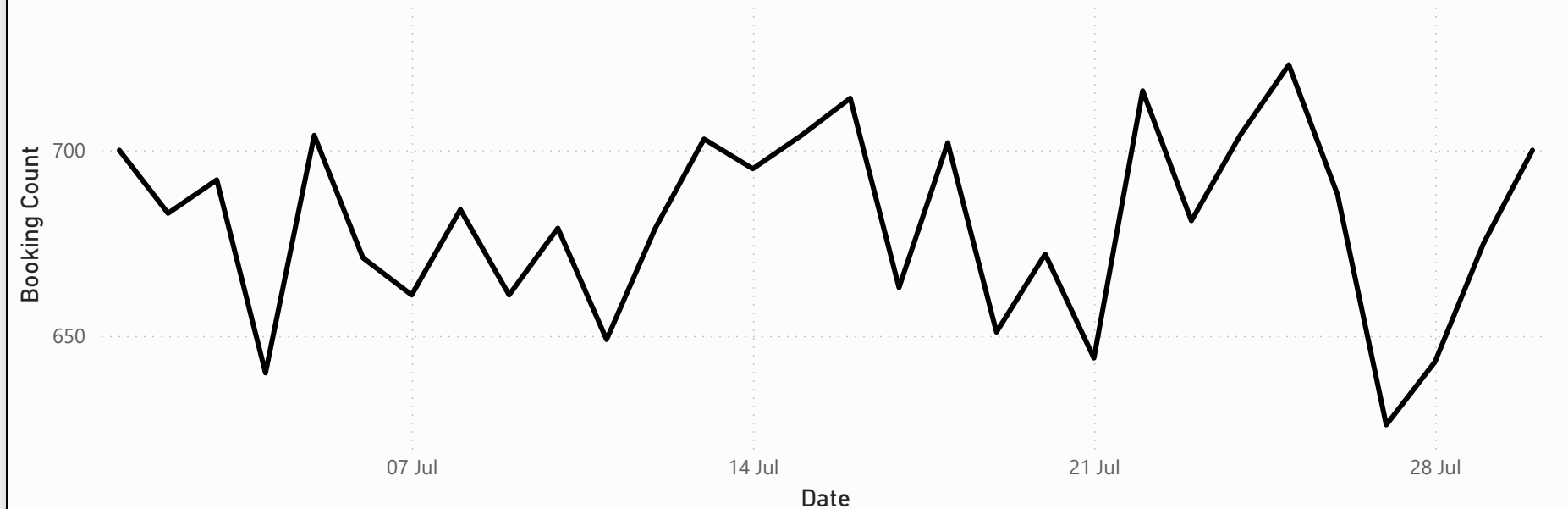
Total Success Booking Values

6900234

Booking Status Breakdown



Ride Volume Over Time





Overall



Vehicle Type



Revenue



Cancellation



Ratings

01-07-2024



30-07-2024



Vehicle Type	Total Booking Value	Success Booking Value	Avg. Distance Travelled	Total Distance Travelled
 Prime Sedan	1.67M	1.06M	24.28	44.97K
 Prime SUV	1.58M	962.25K	25.07	44.73K
 Prime Plus	1.54M	934.88K	24.68	41.46K
 Mini	1.57M	973.65K	25.02	45.06K
 Auto	1.59M	992.78K	10.00	18.12K
 Bike	1.58M	985.07K	25.70	47.64K
 E-Bike	1.62M	994.76K	25.16	46.99K



Overall



Vehicle Type



Revenue

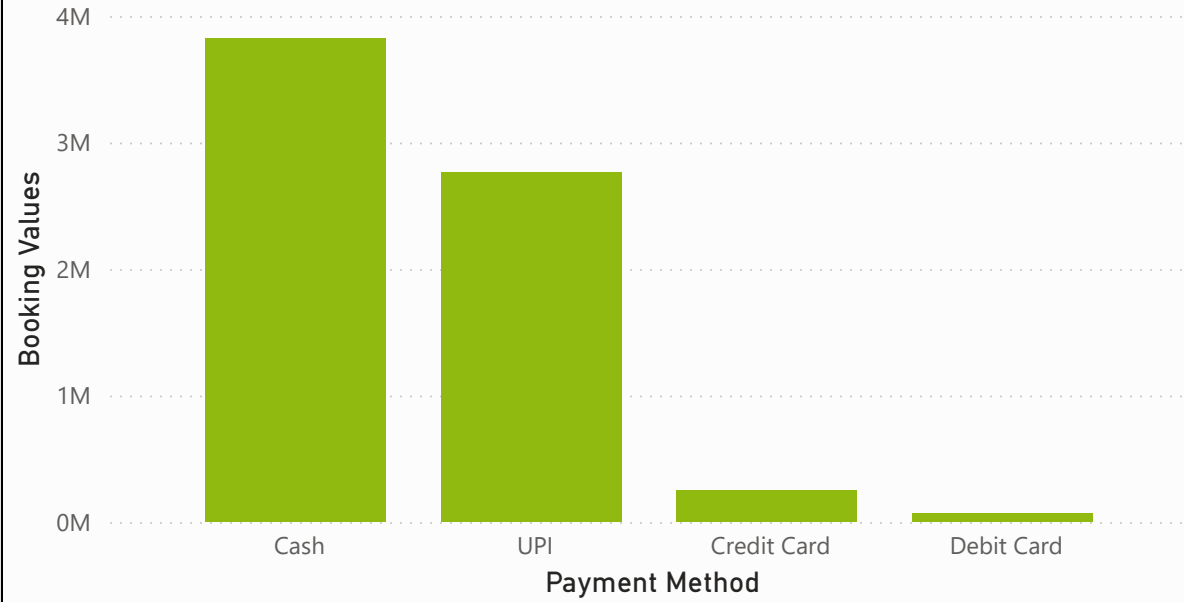


Cancellation



Ratings

Revenue By Payment Method



Date

01-07-2024

30-07-2024

Customer_ID Sum of Booking_Value

CID185837 3313

CID307511 3242

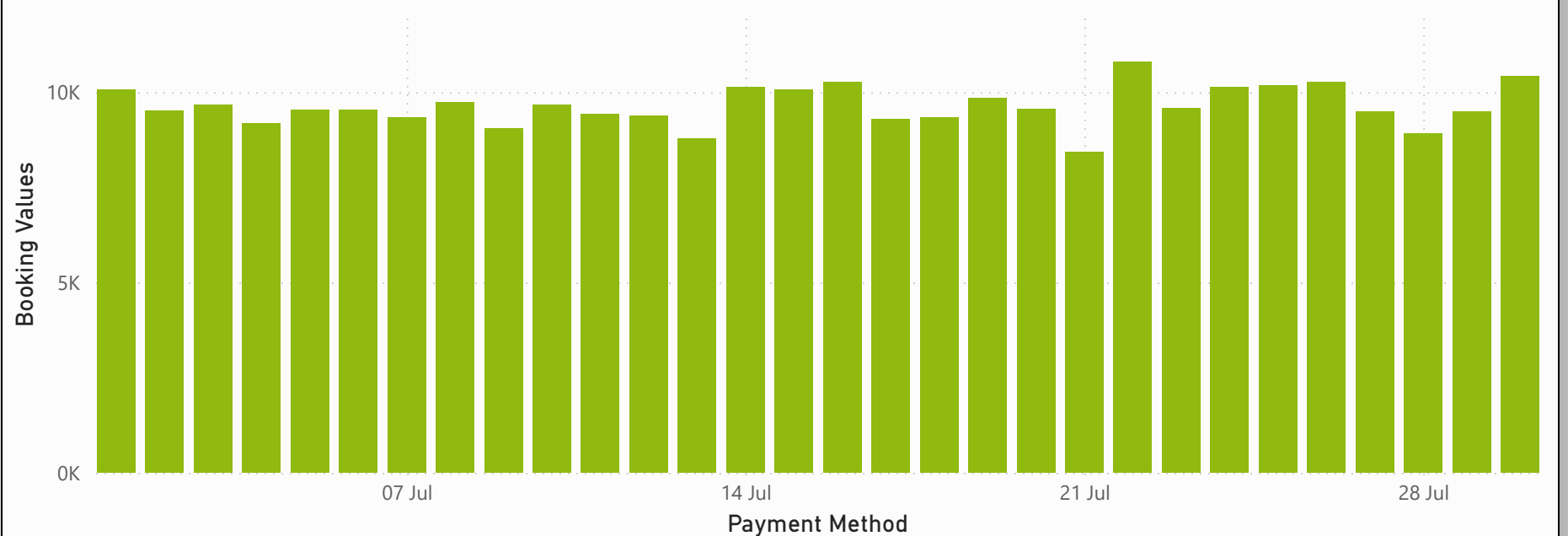
CID353074 3269

CID749265 3429

CID836942 3757

Total 17010

Revenue By Payment Method





Overall



Vehicle Type



Revenue



Cancellation



Ratings

Date

01-07-2024

30-07-2024

Total Bookings

20407

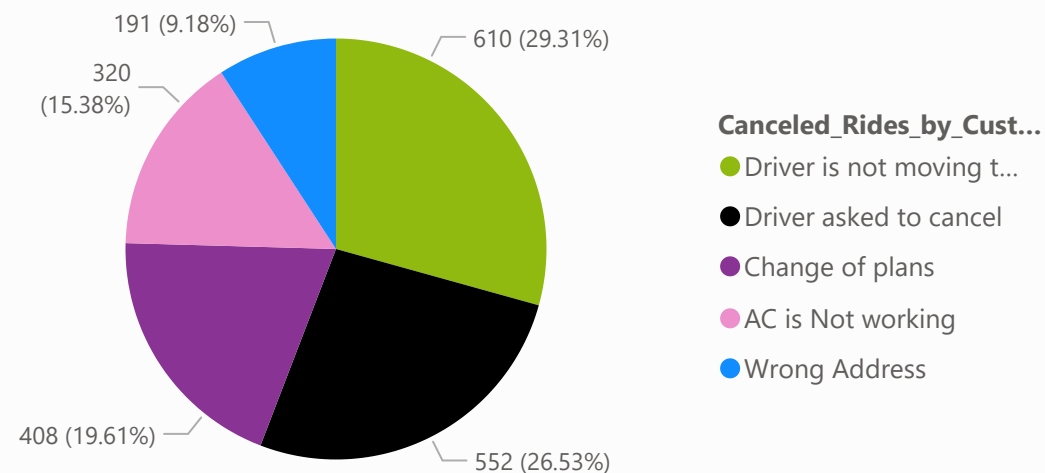
Total Success Bookings

12652

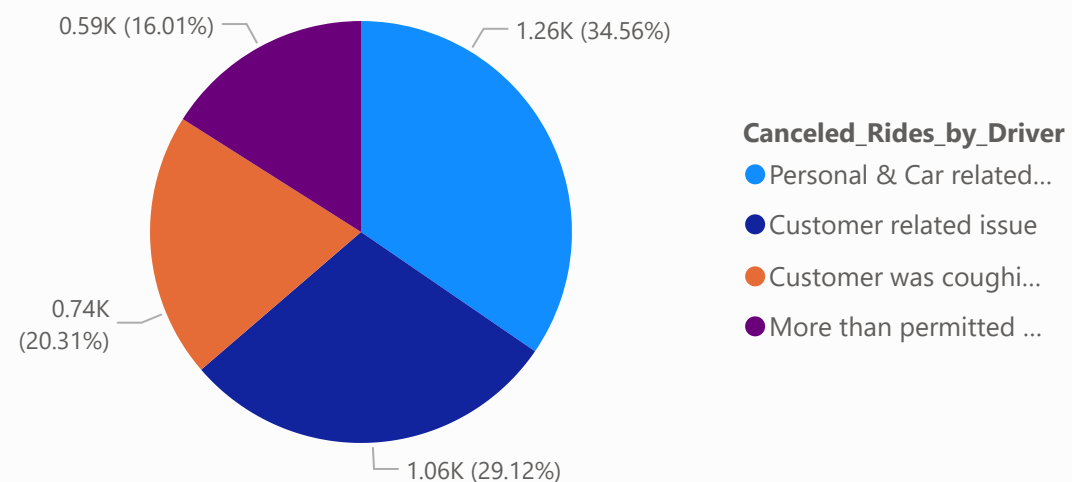
Total Cancelled Bookings

5735

Cancel Rides By Customers



Cancel Rides By Drivers





Overall



Vehicle Type



Revenue



Cancellation



Ratings

Date

01-07-2024



30-07-2024



Driver Ratings

Prime Sedan	Prime SUV	Prime Plus	Mini	Auto	Bike	E-Bike
4.00	4.00	4.01	3.99	3.99	3.99	4.00

Customer Ratings

Prime Sedan	Prime SUV	Prime Plus	Mini	Auto	Bike	E-Bike
3.99	3.98	4.00	4.02	4.00	3.98	3.98