

Super Store Sales Dashboard

Central

East

South

West

Sales

1.6M

AvgDelivery

4

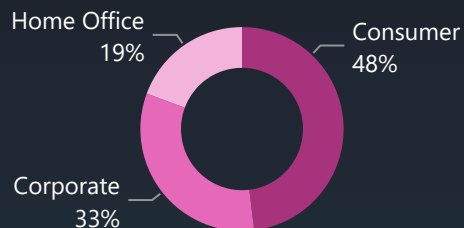
Profit

175K

Quantity


22K

Sales by Segment

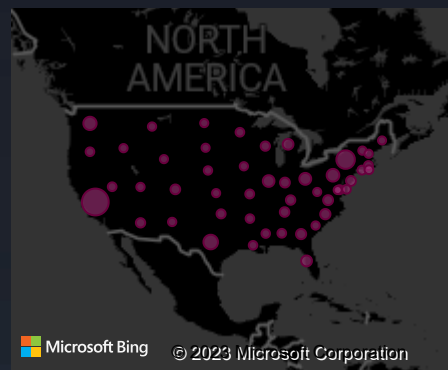


Sales by Year

Year ● 2019 ● 2020



Profit & Sales by State



Sales by States

Calif... 0.34M

New... 0.19M

Texas 0.12M

Was... 0.09M

Pen... 0.08M

Ohio 0.07M

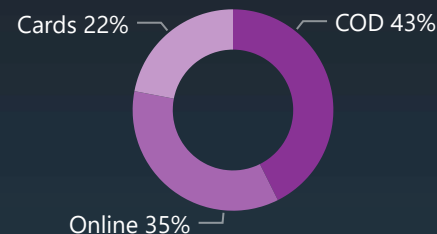
Illinois 0.06M

Flori... 0.05M

Mich... 0.05M

Nort... 0.04M

Sales by Payment Mode



Sales by Ship Mode

Stand... 0.91M


Seco... 0.31M

First ... 0.24M

Same... 0.10M

Profit

Year ● 2019 ● 2020



Sales by Sub-Category

Phones 0.20M

Chairs 0.18M

Binders 0.17M

Sales by Category

Technology 0.20M

Furniture 0.18M

Office Sup... 0.17M

Forecasting Sales

