

Credit Card Transaction Report



Week Start Date

All

Revenue

55M

Interest

8M

Amount

45M

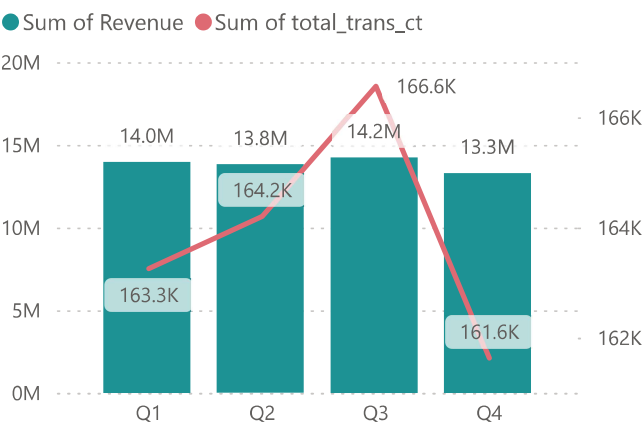
Count

656K

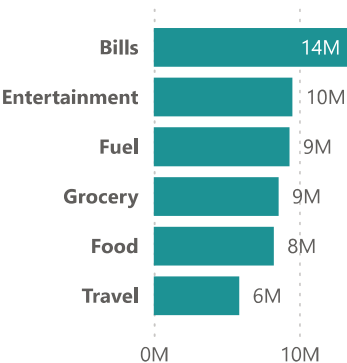
Card Category Revenue Sum of Interest Earned Sum of Annual Fees

Silver	5586332	812081	4586746
Platinum	1135608	161629	953314
Gold	2454072	373784	2024078
Blue	46139398	6495888	36957875
Total	55315410	7843382	44522013

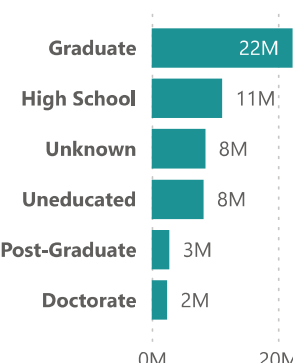
QTR Revenue & Total_Trans_Count



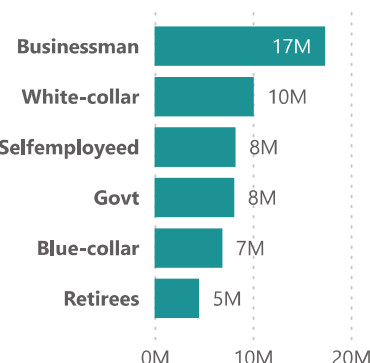
Revenue By Expend_Type



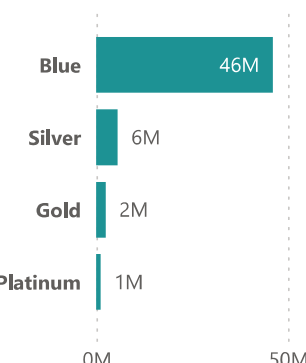
Revenue By Education Level



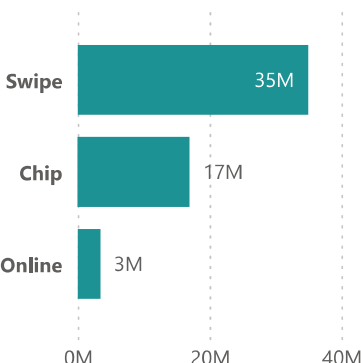
Revenue By Profession



Revenue by Card Category



Revenue By Chip



Credit Card Customer Report



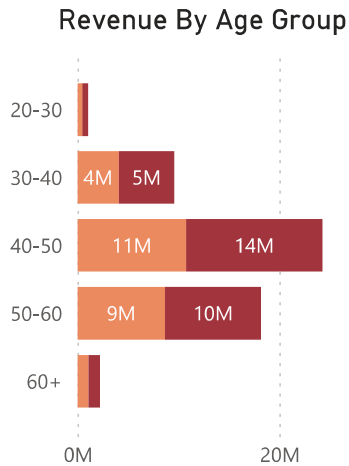
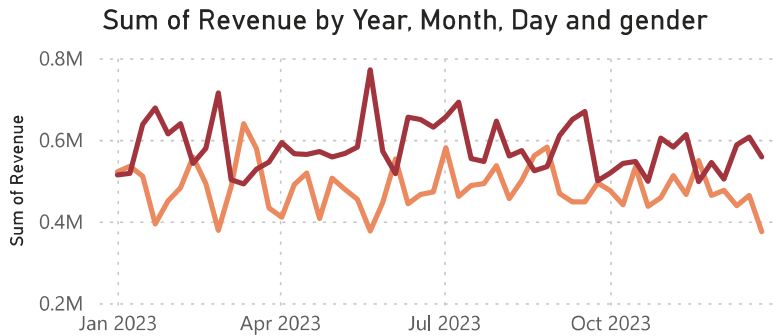
Week Start Date
All

Revenue
55M

Interest
8M

Income
576M

Count
656K



Customer Job	Revenue	Interest Earned	Sum of Income
Blue-collar	6904279	952801	72262158
Businessman	17387832	2539390	186959919
Govt	8111701	1160016	88773989
Retirees	4535184	630359	48675030
Total	55315410	7843382	575914439

