

Credit Card Customer Report

Revenue

55M

Income

576M

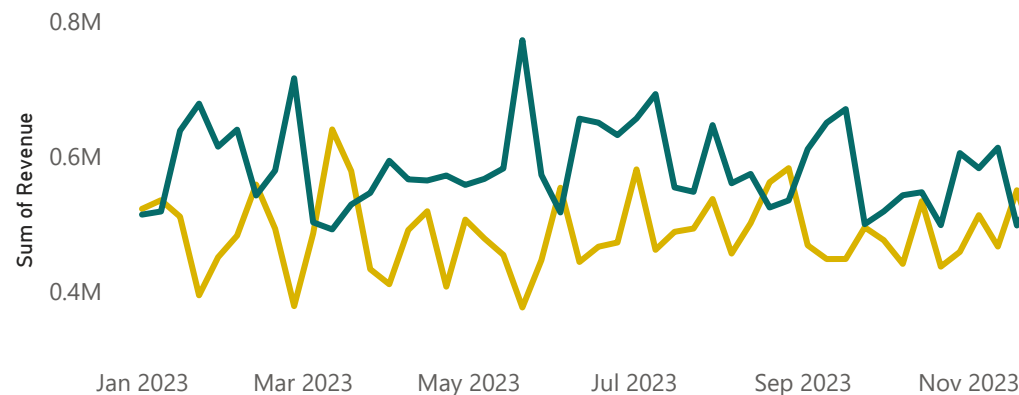
Total Intrest

7.84M

CSS

3.19

Revenue by week



Q4

Q3

Q2

Q1

Week_Start_Date

All

Silver

Blue

Gold

Platinum

M

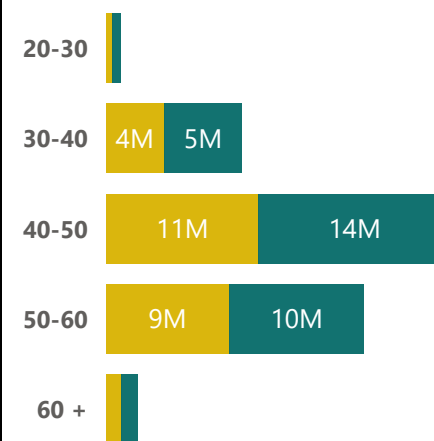
F

Swipe

Online

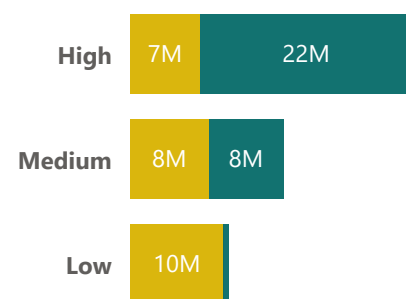
Chip

Revenue by AgeGroup

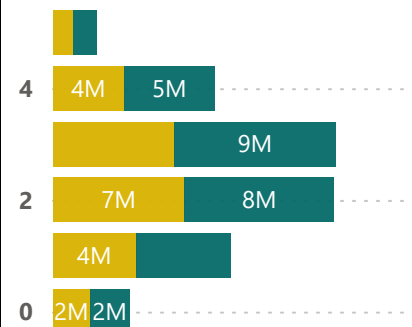


Customer_Job	Sum of Revenue	Sum of Income
Blue-collar	6904279	72262158
Businessman	17387832	186959919
Govt	8111701	88773989
Retirees	4535184	48675030
Selfemployed	8261758	75313288
White-collar	10114656	103930055
Total	55315410	575914439

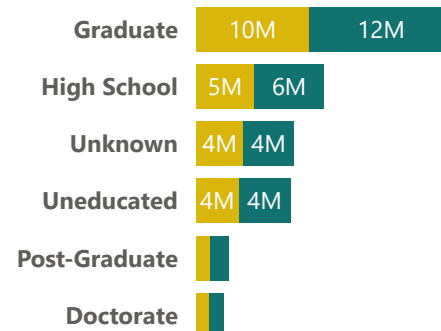
Sum of Revenue by IncomeGroup and Gender



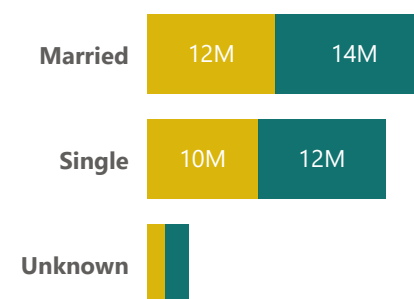
Sum of Revenue by Dependent_Count and Gender



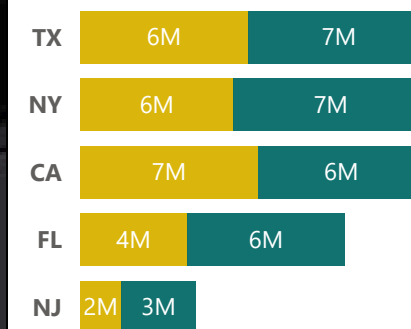
Sum of Revenue by Education_Level and Gender



Sum of Revenue by Marital_Status and Gender



Sum of Revenue by state_cd and Gender



Credit Card Transaction Report

Revenue

55M

T Amount

45M

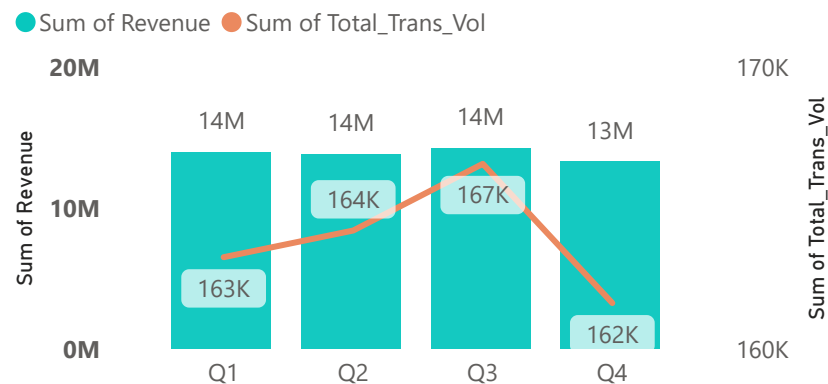
Total Intrest

7.84M

Total Count

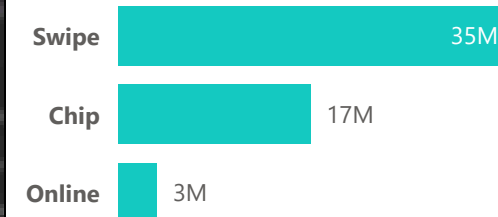
656K

Sum of Revenue and Sum of Total_Trans_Vol by Qtr

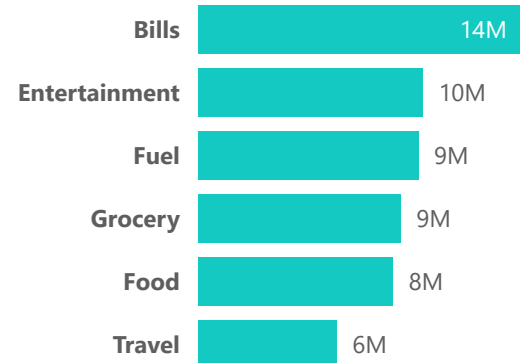


Card_Category	Sum of Revenue	Sum of Total_Trans_Amt	Sum of Interest_Earned
Blue	46139398	36957875	64,95,887.74
Gold	2454072	2024078	3,73,784.16
Platinum	1135608	953314	1,61,629.05
Silver	5586332	4586746	8,12,081.28
Total	55315410	44522013	78,43,382.23

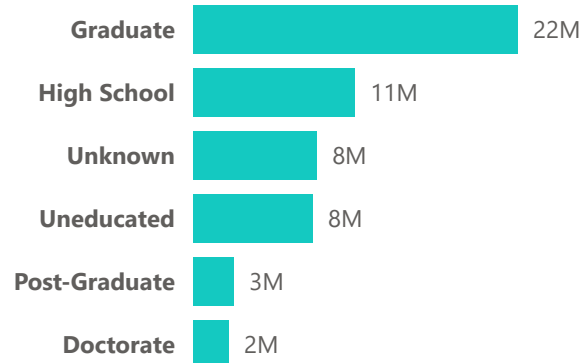
Sum of Revenue by Use Chip



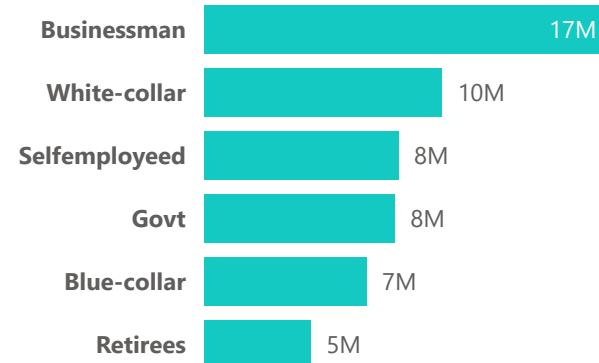
Sum of Revenue by Exp Type



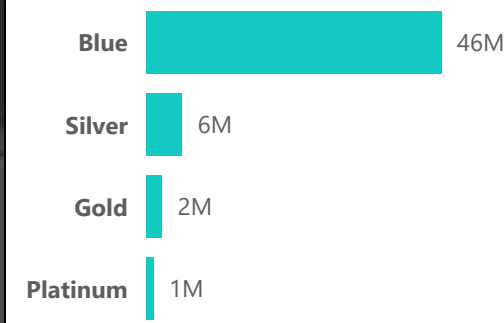
Sum of Revenue by Education_Level



Sum of Revenue by Customer_Job



Sum of Revenue by Card_Category



Q4

Q3

Q2

Q1

Week_Start_Date

All

Silver

Blue

Gold

Platinum

Medium

Low

High

F

M