



BANK LOAN REPORT | SUMMARY

SUMMARY

OVERVIEW

Details

STATE

All

GRADE

All

PURPOSE

All

| | | | | | | | | | |
|-------------------------|------|---------------------|-------|-----------------------|-------|-----------------------|------|-------------|------|
| Total Loan Applications | | Total Funded Amount | | Total Amount Received | | Average Interest Rate | | Average DTI | |
| 38.6K | | \$435.8M | | \$473.1M | | 12.0% | | 13.3% | |
| MTD | MoM | MTD | MoM | MTD | MoM | MTD | MoM | MTD | MoM |
| 4.3K | 6.9% | \$54.0... | 13.0% | \$58.1M | 15.8% | 12.4% | 3.5% | 13.7% | 2.7% |

| | | | |
|--|--|--|--|
| GOOD LOAN ISSUED | | BAD LOAN ISSUED | |
| <div><div></div><div>86.2%</div></div> | | <div><div></div><div>13.8%</div></div> | |
| Good Loan Applications | | Bad Loan Applications | |
| 33K | | 5.3K | |
| Good Loan Funded Amount | | Bad Loan Funded Amount | |
| \$370.2M | | \$65.5M | |
| Good Loan Received Amount | | Bad Loan Received Amount | |
| \$435.8M | | \$37.3M | |

| LOAN STATUS | | | | | | | |
|-------------|-------------------------|---------------------|-----------------------|-------------------|---------------------------|---------------------|---------|
| Loan Status | Total Loan Applications | Total Funded Amount | Total Amount Received | MTD Funded Amount | MTD Total Amount Received | Avg Interested Rate | Avg DTI |
| Current | 1098 | \$1,88,66,500 | \$2,41,99,914 | \$39,46,625 | \$49,34,318 | 15.10% | 14.72% |
| Charged Off | 5333 | \$6,55,32,225 | \$3,72,84,763 | \$87,32,775 | \$53,24,211 | 13.88% | 14.00% |
| Grand Total | 38576 | \$43,57,57,075 | \$47,30,70,933 | \$5,39,81,425 | \$5,80,74,380 | 12.05% | 13.33% |



BANK LOAN REPORT | OVERVIEW

SUMMARY

OVERVIEW

Details

Select Measure

Total Loan Applications

State

All

Grade

All

Good Vs Bad

All

Total Loan Applications

38.6K

MTD

4.3K

MoM

6.9%

Total Funded Amount

\$435.8M

MTD

\$54.0...

MoM

13.0%

Total Amount Received

\$473.1M

MTD

\$58.1M

MoM

15.8%

Average Interest Rate

12.0%

MTD

12.4%

MoM

3.5%

Average DTI

13.3%

MTD

13.7%

MoM

2.7%

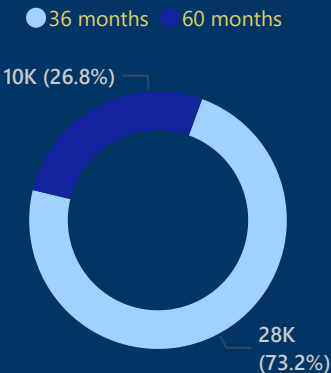
Total Loan Applications by MONTH



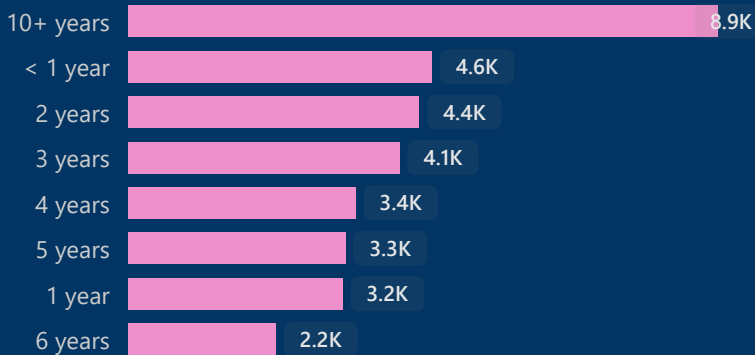
Total Loan Applications by State



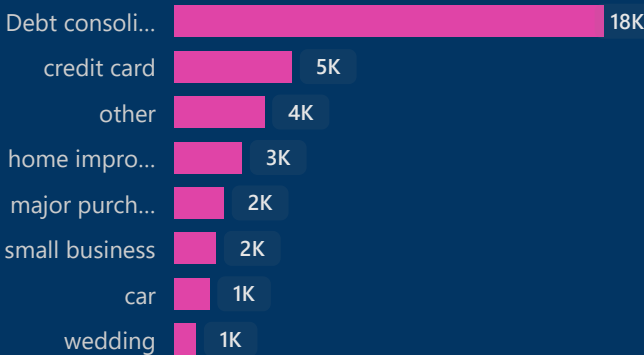
Total Loan Applications by Term




Total Loan Applications by Employee Length



Total Loan Applications by purpose



Total Loan Applications by Home Ownership





SUMMARY

OVERVIEW

Details

State

All

Grade

All

Good Vs Bad

Bad Loan

BANK LOAN REPORT | DETAILS

Total Loan Applications

5333

MTD

0.6K

MoM

15.7%

Total Funded Amount

\$65.5M

MTD

\$8.7M

MoM

16.3%

Total Amount Received

\$37.3M

MTD

\$5.3M

MoM

33.3%

Average Interest Rate

13.9%

MTD

14.3%

MoM

-0.4%

Average DTI

14.0%

MTD

14.7%

MoM

4.3%

| Id | Purpose | Home_Ownership | Grade | Issue_Date | Total Funded Amount | Sum of int_rate | Sum of installment | Total Amount Received |
|--------|--------------------|----------------|-------|-------------------|---------------------|-----------------|--------------------|-----------------------|
| 61419 | Debt consolidation | RENT | D | 10 February 2021 | \$5,600 | 0.15 | 194.02 | \$6,475 |
| 65426 | car | MORTGAGE | B | 09 August 2021 | \$4,000 | 0.11 | 131.22 | \$2,755 |
| 111227 | credit card | MORTGAGE | E | 07 August 2021 | \$20,000 | 0.13 | 678.08 | \$20,340 |
| 113179 | wedding | MORTGAGE | C | 07 August 2021 | \$1,000 | 0.11 | 32.55 | \$704 |
| 118523 | small business | MORTGAGE | F | 07 August 2021 | \$6,500 | 0.15 | 225.37 | \$4,054 |
| 118533 | home improvement | MORTGAGE | B | 07 August 2021 | \$2,500 | 0.10 | 80.26 | \$2,087 |
| 118823 | home improvement | MORTGAGE | D | 07 August 2021 | \$2,500 | 0.13 | 84.00 | \$2,221 |
| 119043 | Debt consolidation | MORTGAGE | C | 07 August 2021 | \$15,450 | 0.11 | 507.46 | \$11,653 |
| 123228 | small business | RENT | B | 07 September 2021 | \$20,000 | 0.10 | 642.02 | \$12,838 |
| 123230 | small business | OWN | C | 07 August 2021 | \$3,175 | 0.12 | 104.76 | \$628 |
| 127472 | small business | MORTGAGE | F | 07 September 2021 | \$2,125 | 0.15 | 73.68 | \$2,580 |
| 127830 | credit card | MORTGAGE | D | 07 September 2021 | \$8,000 | 0.12 | 266.37 | \$7,295 |
| 131782 | Debt consolidation | RENT | E | 07 October 2021 | \$7,725 | 0.14 | 263.09 | \$6,138 |
| 132892 | Debt consolidation | MORTGAGE | D | 07 October 2021 | \$9,000 | 0.12 | 301.04 | \$4,016 |
| 133301 | other | MORTGAGE | C | 07 October 2021 | \$4,650 | 0.10 | 150.66 | \$4,074 |
| 136491 | small business | RENT | D | 07 October 2021 | \$5,000 | 0.12 | 166.48 | \$2,477 |
| 137271 | Debt consolidation | RENT | D | 07 October 2021 | \$2,100 | 0.12 | 70.25 | \$2,314 |
| 139790 | educational | RENT | D | 07 October 2021 | \$3,000 | 0.12 | 100.35 | \$3,598 |