

HR_Analytics

Department

Human Resources

Research & Development

Sales

1480

Sum of Employee...

238

Sum of AttritionCo...

16.08...

AttritionRate

37

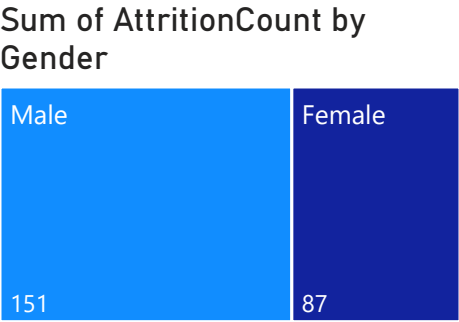
Average of Age

7K

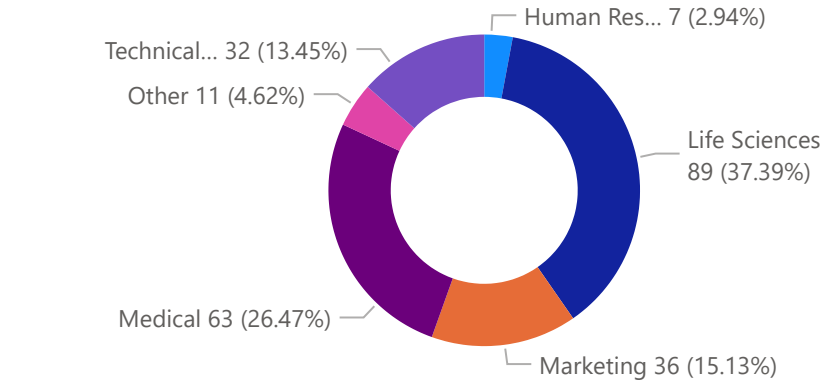
Average Income

7

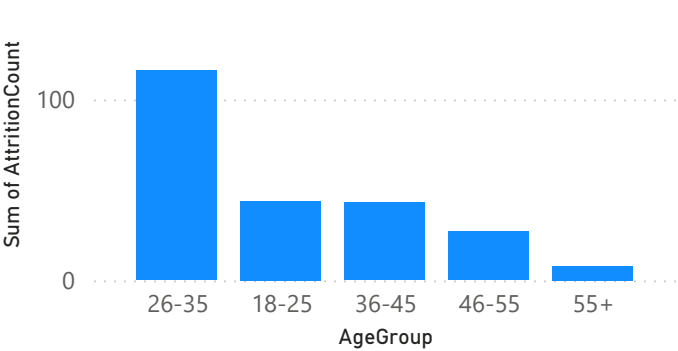
Average of Years of Co...



Sum of AttritionCount by EducationField

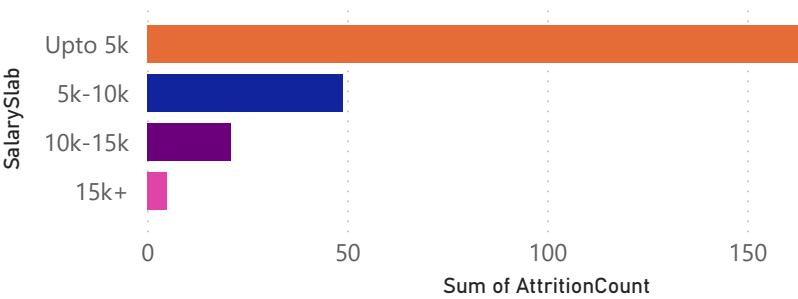


Sum of AttritionCount by AgeGroup

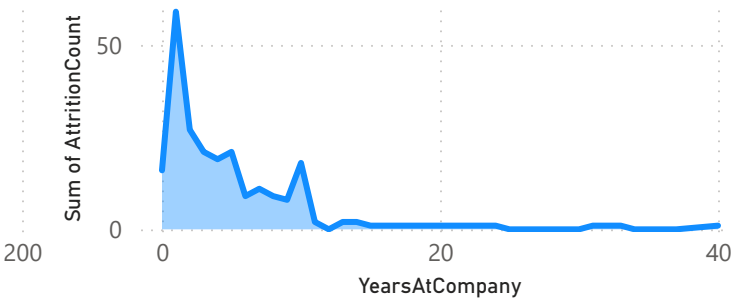


	1	2	3	4	Total
Healthcare Representative	2	2	1	4	9
Human Resources	5	2	3	2	12
Laboratory Technician	20	8	21	13	62
Manager	1	2	1	1	5
Manufacturing Director	2	2	4	2	10
Research Director	0	1	1	0	2
Research Scientist	13	10	15	9	47
Sales Executive	17	9	18	14	58
Sales Representative	7	10	9	7	33
Total	67	46	73	52	238

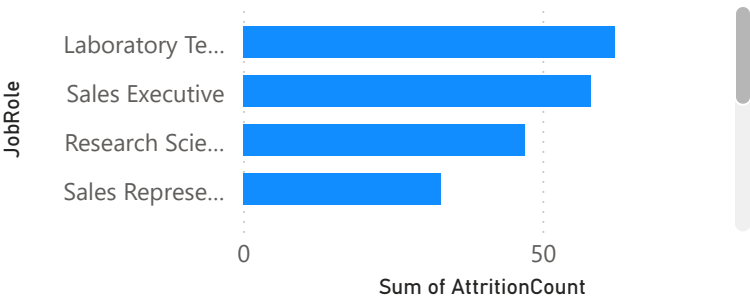
Sum of AttritionCount by SalarySlab





Sum of AttritionCount by YearsAtCompany



Sum of AttritionCount by JobRole

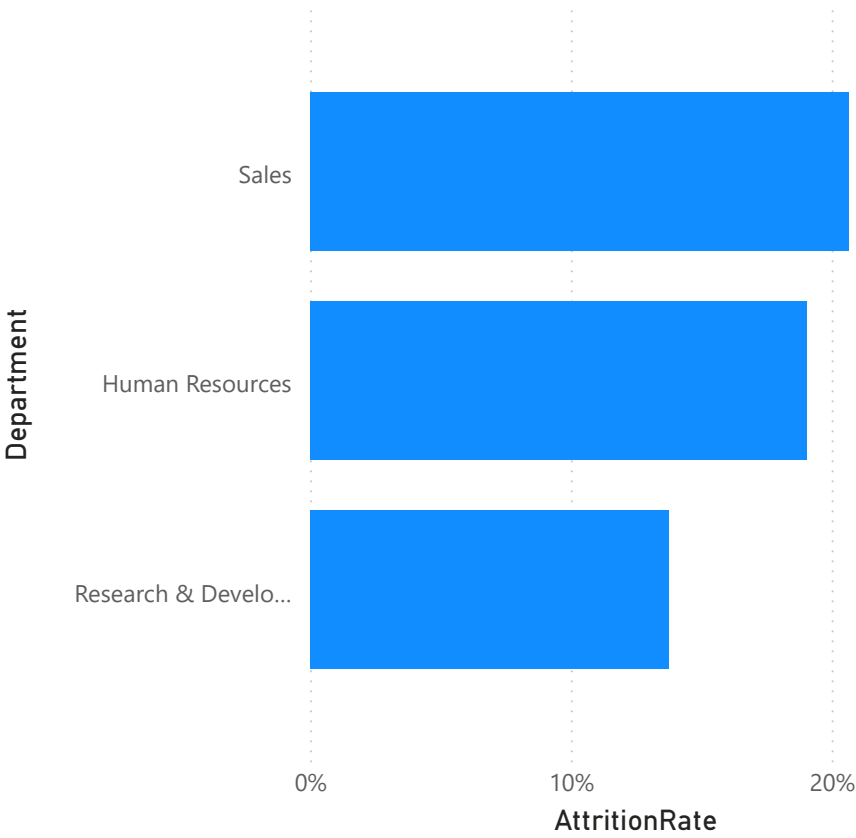


Attrition Count and Attrition Ratio



Q and A

AttritionRate by Department



Help Q&A understand people better by adding synonyms. Add synonyms now

education field, attrition rate, department, gender tree map

