

Outlet Location Type

☐ Tier 1

☐ Tier 2

☐ Tier 3

Outlet Size

All

Item Type

All



Developed  
by  
**Gauri S. Wagh**

**\$1.20M**  
TOTAL SALES

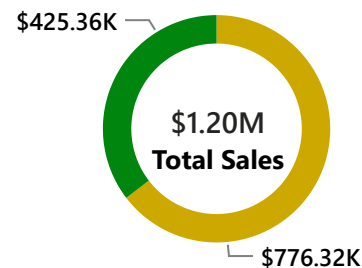
**141**  
AVERAGE SALESS

**3.9**  
AVERAGE RATING

**8523**  
NO. OF ITEMS

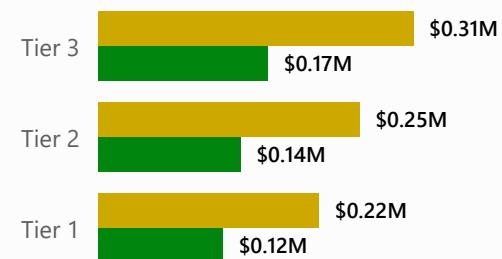
### Fat Content

Low Fat Regular

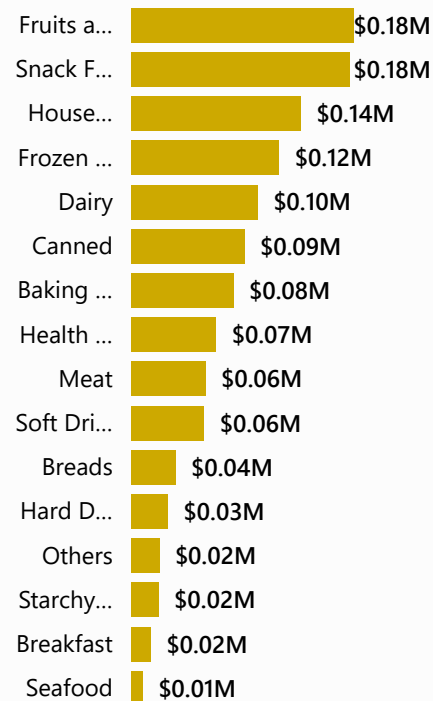


### Fat by Outlet

Low Fat Regular

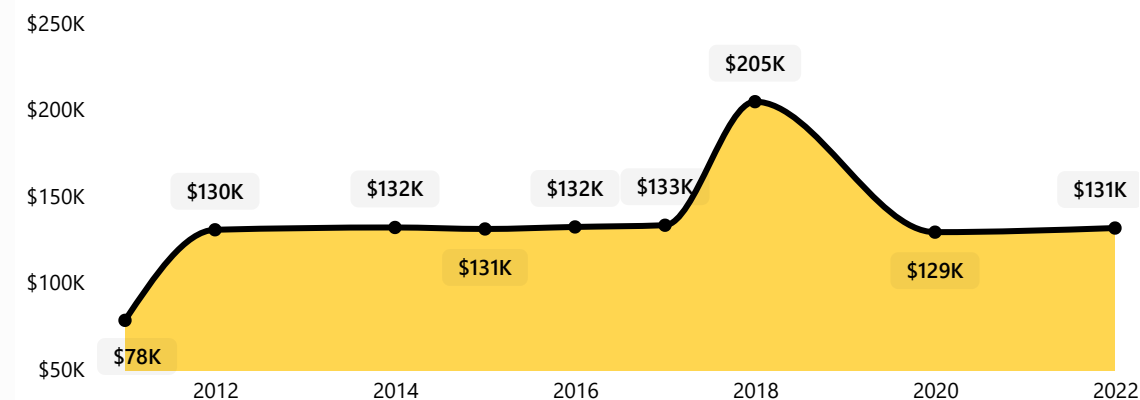


### Item Type



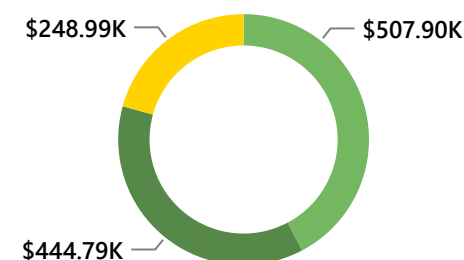
\$0.0M \$0.1M \$0.2M

### Outlet Establishment

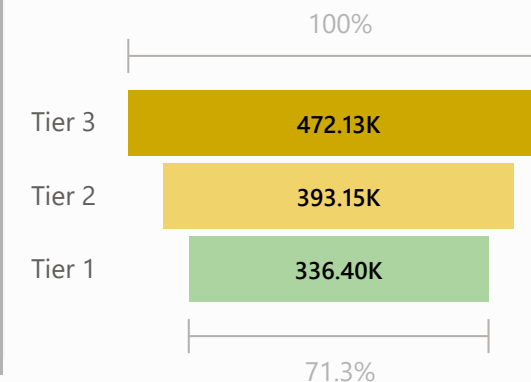


### Outlet Size

Medium Small High



### Outlet Location



### Outlet Type

Outlet Type	Total Sales	No. of Items	Avg Sales	Avg Rating	Item Visibility
Supermarket Type1	\$787.55K	5577	141	3.92	0.06
Grocery Store	\$151.94K	1083	140	3.93	0.10
Supermarket Type3	\$130.71K	935	140	3.91	0.06
Supermarket Type2	\$131.48K	928	142	3.93	0.06