

CROP PRODUCTION ANALYSIS IN INDIA

PRODUCTION INSIGHTS

PAGES

GO TO AREA
ANALYSIS

GO TO REGIONAL
TRENDS

GO TO SEASONAL
ANALYSIS

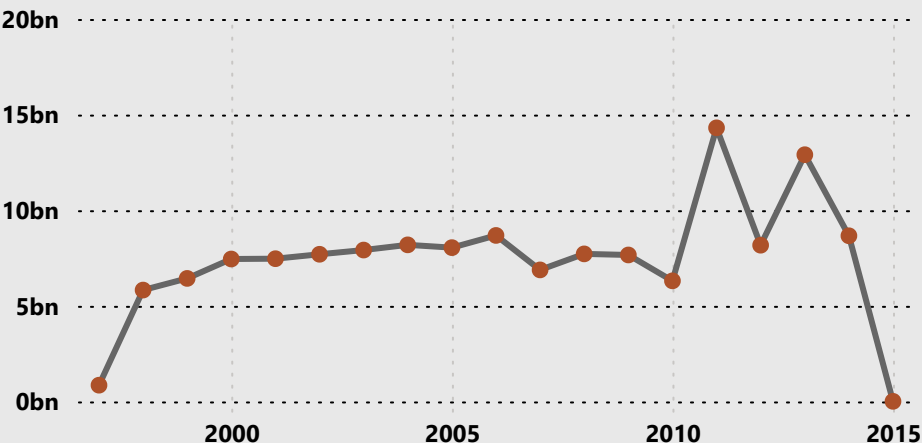
YEAR

- ☐ 1997
- ☐ 1998
- ☐ 1999
- ☐ 2000
- ☐ 2001
- ☐ 2002


STATE

- ☐ Andaman and...
- ☐ Andhra Pradesh
- ☐ Arunachal Pra...
- ☐ Assam
- ☐ Bihar
- ☐ Chandigarh
- ☐ Chhattisgarh
- ☐ Dadra and Na...
- ☐ Goa
- ☐ Gujarat
- ☐ Haryana

CROP PRODUCTION TREND ANALYSIS



TOTAL PRODUCTION OF EACH CROPS



TOTAL PRODUCTION

141.2bn

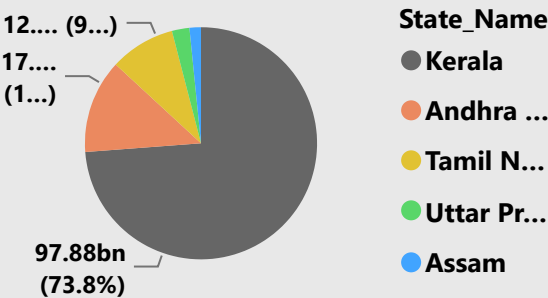
CROP PRODUCED

124

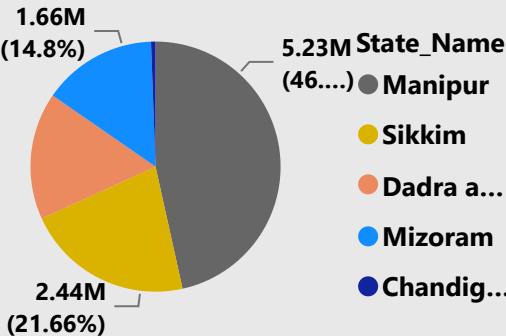
TOTAL PRODUCTION PER SEASON



TOP 5 STATES BY PRODUCTION



BOTTOM 5 STATES BY PRODUCTION



PRODUCING STATES

33

PRODUCING DISTRICTS

646

AREA ANALYSIS

PAGES

GO TO
PRODUCTION...

GO TO REGIONAL
TRENDS

GO TO SEASONAL
ANALYSIS

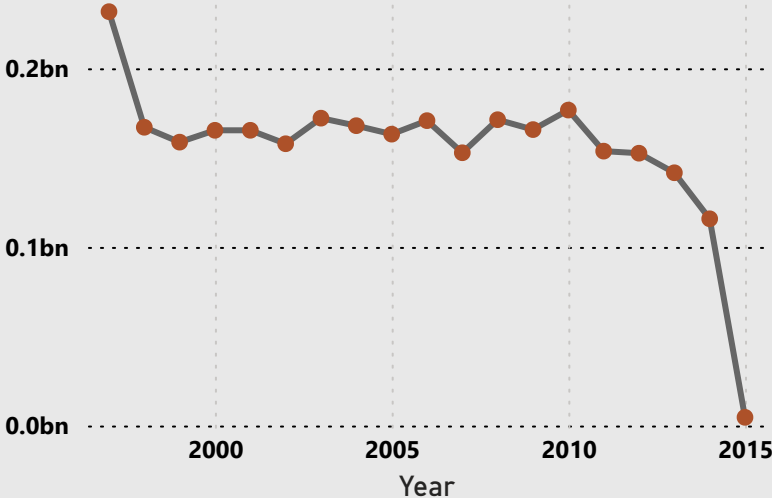
YEAR

- ☐ 1997
- ☐ 1998
- ☐ 1999
- ☐ 2000
- ☐ 2001
- ☐ 2002
- ☐ 2003
- ☐ 2004

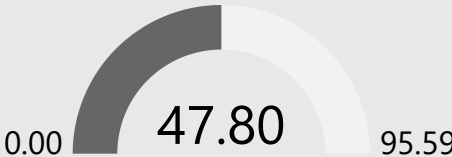
STATE

- ☐ Andaman and Ni...
- ☐ Andhra Pradesh
- ☐ Arunachal Pradesh
- ☐ Assam
- ☐ Bihar
- ☐ Chandigarh
- ☐ Chhattisgarh
- ☐ Dadra and Naga...
- ☐ Goa
- ☐ Gujarat
- ☐ Harvana


AREA UNDER CULTIVATION OVER TIME



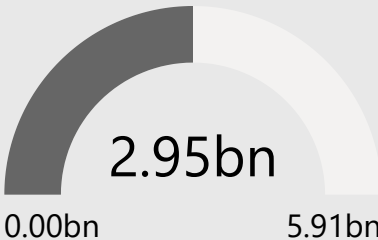
OVERALL AREA USE EFFICIENCY



TOP 5 STATES WITH HIGHEST AREA USE EFFICIENCY



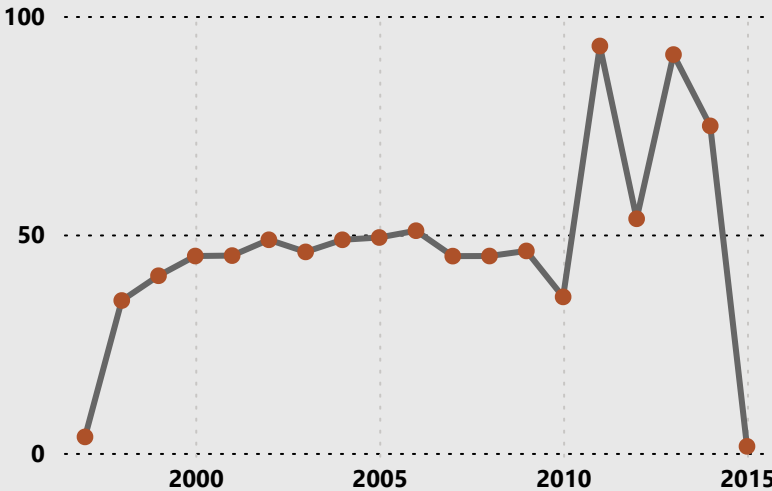
TOTAL AREA CULTIVATED



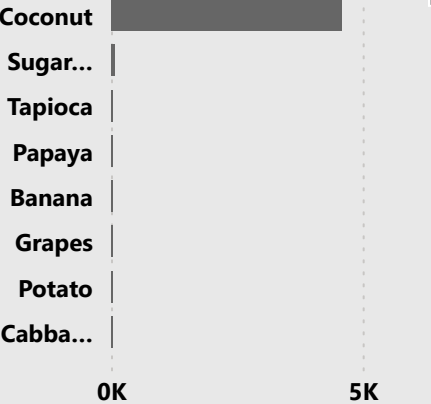
TOP 5 STATES WITH LARGEST AREA UNDER CULTIVATION



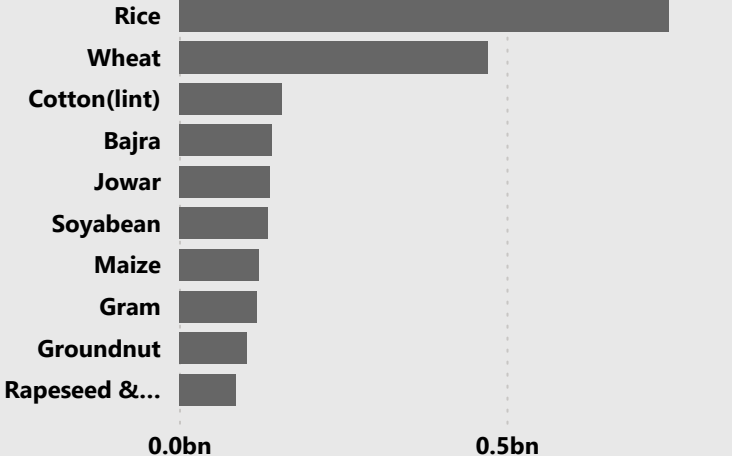
AREA USE EFFICIENCY



YIELD PER HECTARE OF CROPS



AREA PER CROP



REGIONAL TRENDS

PAGES

GO TO
PRODUCTION...

GO TO AREA
ANALYSIS

GO TO SEASONAL
ANALYSIS

YEAR

- ☐ 1997
- ☐ 1998
- ☐ 1999
- ☐ 2000
- ☐ 2001
- ☐ 2002
- ☐ 2003
- ☐ 2004

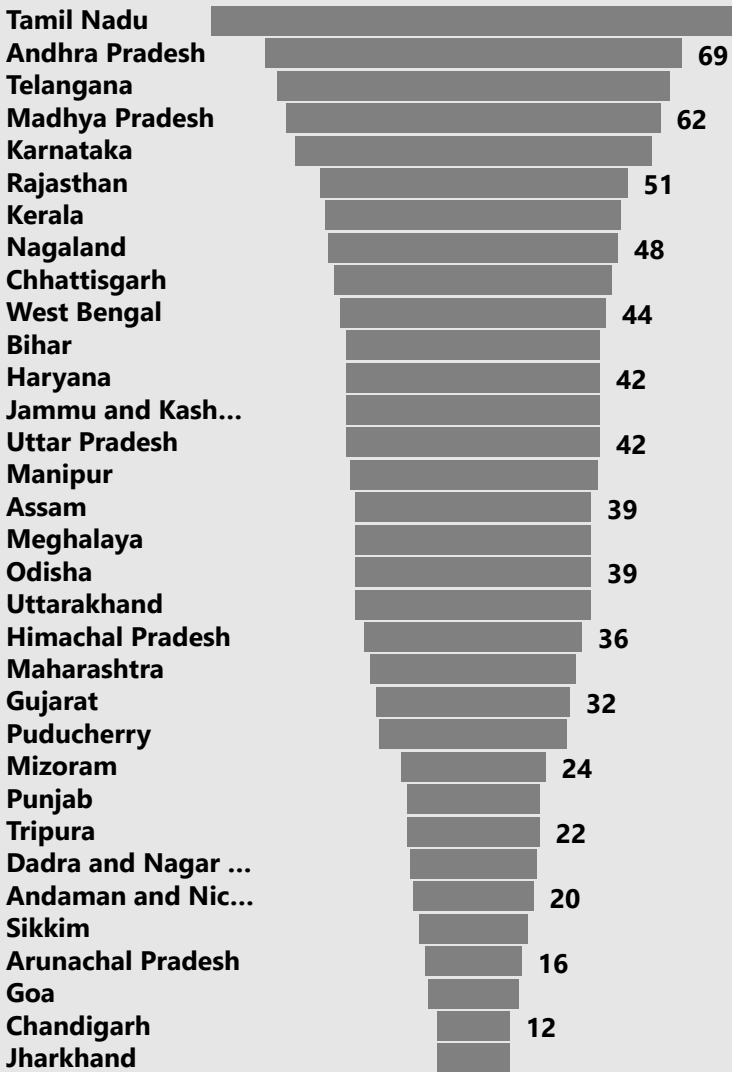
STATES

- ☐ Andaman and ...
- ☐ Andhra Pradesh
- ☐ Arunachal Pra...
- ☐ Assam
- ☐ Bihar
- ☐ Chandigarh
- ☐ Chhattisgarh
- ☐ Dadra and Na...
- ☐ Goa
- ☐ Gujarat

CROP PRODUCTION ANALYSIS OF STATES & DISTRICTS

STATE	DISTRICT	CROP	PRODUCTION
Kerala	KOZHIKODE	Coconut	15.28bn
Kerala	MALAPPURAM	Coconut	14.51bn
Kerala	THIRUVANANTHAPURAM	Coconut	10.01bn
Kerala	THRISSUR	Coconut	9.92bn
Kerala	KANNUR	Coconut	9.78bn
Andhra Pradesh	EAST GODAVARI	Coconut	8.21bn
Kerala	KASARAGOD	Coconut	7.73bn
Kerala	KOLLAM	Coconut	7.14bn
Kerala	PALAKKAD	Coconut	6.36bn
Kerala	ERNAKULAM	Coconut	5.02bn
Kerala	ALAPPUZHA	Coconut	4.80bn
Andhra Pradesh	WEST GODAVARI	Coconut	4.20bn
Kerala	KOTTAYAM	Coconut	3.02bn
Tamil Nadu	COIMBATORE	Coconut	2.48bn
Andhra Pradesh	SRIKAKULAM	Coconut	2.12bn
Kerala	PATHANAMTHITTA	Coconut	1.97bn
Kerala	IDUKKI	Coconut	1.51bn
Tamil Nadu	THANJAVUR	Coconut	1.39bn
Tamil Nadu	TIRUPPUR	Coconut	1.01bn
Andhra Pradesh	VISAKHAPATANAM	Coconut	0.97bn
Kerala	WAYANAD	Coconut	0.75bn

OVERALL CROP DIVERSITY COUNT OF
STATES



STATE COUNT

33

DISTRICT COUNT

646

RANK OF STATES
BY PRODUCTION

1

RANK OF STATES
BY AREA
CULTIVATED

1

RANK OF STATES
BY AREA USE
EFFICIENCY

7

SEASONAL ANALYSIS

PAGES

GO TO PRODUCTION...

GO TO AREA ANALYSIS

GO TO REGIONAL ANALYSIS

SEASON

- ☐ Autumn
- ☐ Kharif
- ☐ Rabi
- ☐ Summer
- ☐ Whole Year
- ☐ Winter

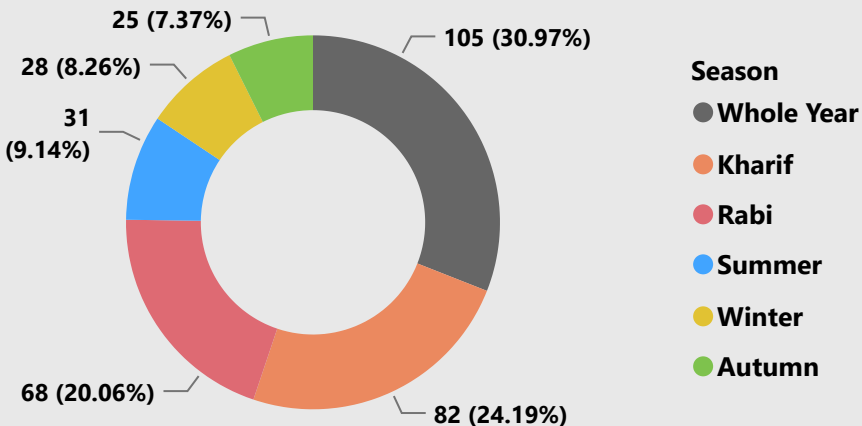
STATES

- ☐ Andaman and Nico...
- ☐ Andhra Pradesh
- ☐ Arunachal Pradesh
- ☐ Assam
- ☐ Bihar
- ☐ Chandigarh
- ☐ Chhattisgarh
- ☐ Dadra and Nagar H...
- ☐ Goa
- ☐ Gujarat
- ☐ Haryana
- ☐ Himachal Pradesh

SEASONAL ANALYSIS OF CROP PRODUCTION

SEASON	CROP	STATE	PRODUCTION
Whole Year	Coconut	Kerala	97.80bn
Whole Year	Coconut	Andhra Pradesh	16.81bn
Whole Year	Coconut	Tamil Nadu	10.94bn
Whole Year	Coconut	Assam	1.95bn
Kharif	Sugarcane	Uttar Pradesh	1.41bn
Whole Year	Sugarcane	Tamil Nadu	0.85bn
Whole Year	Sugarcane	Uttar Pradesh	0.79bn
Whole Year	Coconut	West Bengal	0.72bn
Whole Year	Coconut	Andaman and Nicobar Islands	0.72bn
Whole Year	Sugarcane	Maharashtra	0.64bn
Whole Year	Sugarcane	Karnataka	0.52bn
Whole Year	Coconut	Goa	0.50bn
Rabi	Wheat	Uttar Pradesh	0.47bn
Whole Year	Coconut	Puducherry	0.38bn
Kharif	Sugarcane	Maharashtra	0.30bn
Rabi	Wheat	Punjab	0.28bn
Kharif	Rice	Uttar Pradesh	0.22bn
Whole Year	Sugarcane	Gujarat	0.21bn
Whole Year	Sugarcane	Andhra Pradesh	0.18bn
Kharif	Rice	Punjab	0.18bn
Winter	Rice	West Bengal	0.17bn

CROP COUNT BY SEASON



SEASONAL VARIATION OF AREA ALLOCATED

