



NETFLIX STOCK PRICE

Opening price when trading begins

587.46K

Closing price during a trading session

587.41K

Question and answer

Ask a question about your data



Try one of these to get started

Highest price when stock traded

596.39K

Lowest price when stock traded

577.94K

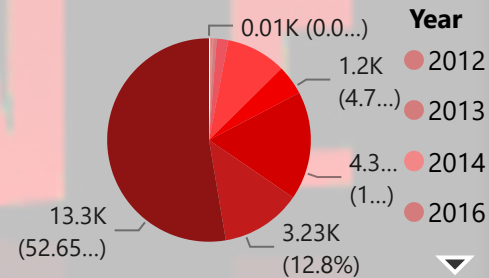
Quarter, year wise report

Year, Quarter

2002

- Qtr 1
- Qtr 2
- Qtr 3
- Qtr 4

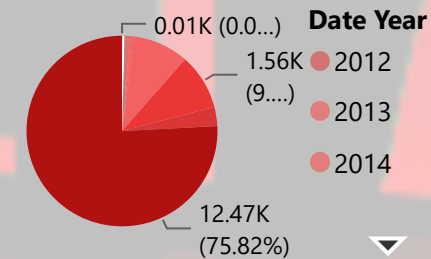
Variance of High by Year from 2012



Standard deviation of Volume



Variance of Low by Year from 2012

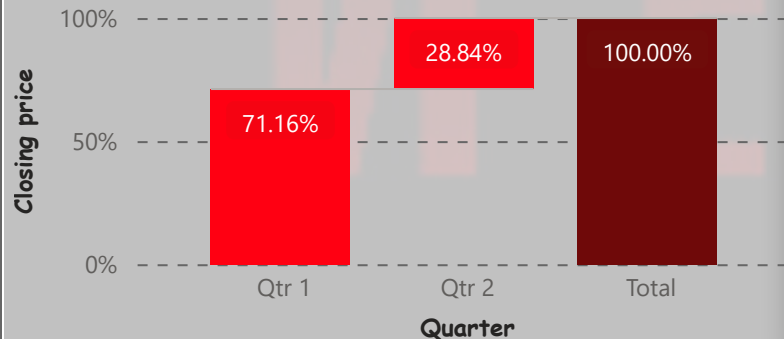


Adjusted closing price by month, year wise

Year	Month	Sum of
2002	May	
2002	June	
2002	July	
2002	August	
Total		5

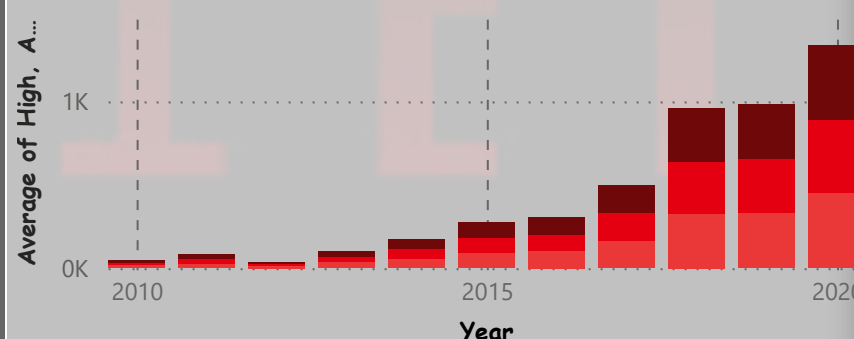
Percentage of Opening and closing by Quarter

● Increase ● Decrease ● Total



Average of High, Low and Open by Year

● Average of High ● Average of Low ● Average of Open



Maximum of Closing price by Year

