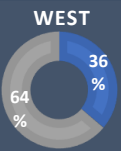
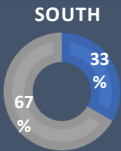


Office Chair Sales
Dashboard



| Jan | Feb | Mar | Apr | May | Jun |
|-------|-------|-------|--------|--------|--------|
| 75105 | 77500 | 81165 | 126565 | 114670 | 110885 |

Total Sales KPI
585890



| | Jan | Feb | Mar | Apr | May | Jun | Grand Total |
|------------------|-----|-----|-----|-----|-----|-----|-------------|
| Number of Orders | 257 | 253 | 296 | 443 | 408 | 376 | 2033 |

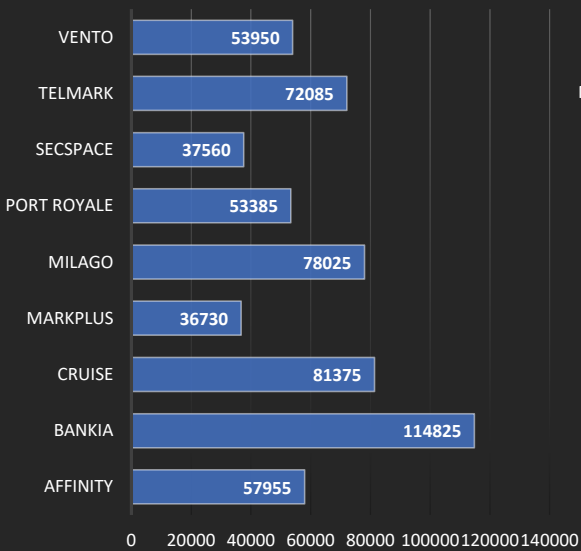
North
South
West

Jan
Feb
Mar
Apr
May
Jun

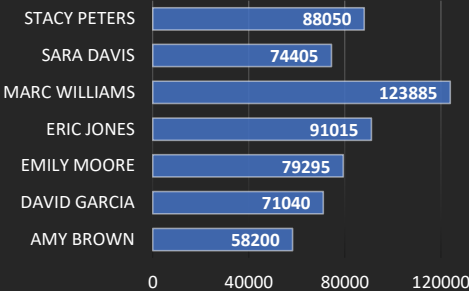
Aero
Cosmo
Energy
Flash

Presented by-
Gayathri

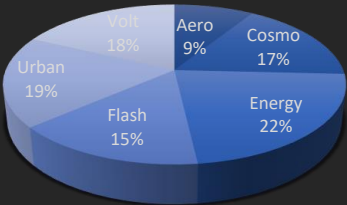
Total Sales By Company



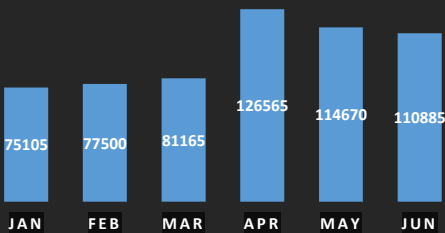
TOTAL SALES BY CLIENT



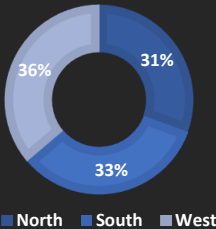
TOTAL SALES BY MODEL



TOTAL SALES BY MONTH



TOTAL SALES BY REGION



ORDERS BY COLORS

