

KPI / PROBLEM STATEMENT :

1. Create a Dataset containing the 10 highest reported rape cases in India, in the span of years 2001-2014.

| | Year | Highest_reported_rape_cases |
|---|------|-----------------------------|
| ► | 2014 | 5076 |
| | 2013 | 4335 |
| | 2014 | 3759 |
| | 2014 | 3467 |
| | 2014 | 3438 |
| | 2012 | 3425 |
| | 2011 | 3406 |
| | 2013 | 3285 |
| | 2010 | 3135 |
| | 2013 | 3063 |

2. Create a Dataset containing the 10 highest reported deaths caused by Dowry cases in India, in the span of years 2001-2014.

| | Year | Dowry Deaths |
|---|------|--------------|
| ► | 2014 | 2469 |
| | 2013 | 2335 |
| | 2011 | 2322 |
| | 2012 | 2244 |
| | 2008 | 2237 |
| | 2009 | 2232 |
| | 2010 | 2217 |
| | 2001 | 2211 |
| | 2007 | 2076 |
| | 2002 | 1893 |

3. Create a dataset containing the 10 highest reported Domestic violence cases in India, in the span of years 2001-2014.

| | Year | Domestic_voilence |
|---|------|-------------------|
| ► | 2014 | 23278 |
| | 2012 | 19865 |
| | 2011 | 19772 |
| | 2013 | 18116 |
| | 2010 | 17796 |
| | 2009 | 16112 |
| | 2014 | 15905 |
| | 2013 | 15094 |
| | 2013 | 15084 |
| | 2008 | 13663 |

- Create a Dataset containing the 10 highest reported Importation cases in India, in the span of years 2001-2014.

| | Year | Importation of Girls |
|---|------|----------------------|
| ▶ | 2001 | 83 |
| | 2005 | 74 |
| | 2005 | 61 |
| | 2005 | 60 |
| | 2007 | 56 |
| | 2005 | 48 |
| | 2011 | 45 |
| | 2006 | 42 |
| | 2008 | 39 |
| | 2001 | 39 |

- Find out the total number of cases, in the span of 2001-2014 under each category, state-wise.

| STATE/UT | Total_Rapes | Total_Kidnapping_Abduction | Total_Dowry_Deaths | Total_Assault_on_Modesty | Total_Insult_Modesty |
|-------------------|-------------|----------------------------|--------------------|--------------------------|----------------------|
| ANDHRA PRADESH | 32150 | 34504 | 13844 | 126952 | 86964 |
| ARUNACHAL PRADESH | 1316 | 1470 | 6 | 1996 | 48 |
| ASSAM | 40190 | 62074 | 3268 | 38256 | 254 |
| BIHAR | 30758 | 57086 | 32206 | 16958 | 694 |
| CHHATTISGARH | 29308 | 11808 | 2758 | 47096 | 3968 |
| GOA | 3562 | 640 | 38 | 1264 | 468 |
| GUJARAT | 11644 | 24670 | 1188 | 23186 | 3230 |
| HARYANA | 17110 | 20016 | 7572 | 17142 | 17866 |
| HIMACHAL PRADESH | 4674 | 4116 | 112 | 9256 | 1220 |
| JAMMU & KASHMIR | 7038 | 21164 | 294 | 28638 | 9168 |
| JHARKHAND | 22835 | 14186 | 7896 | 9888 | 566 |
| KARNATAKA | 13505 | 16262 | 7036 | 65750 | 2276 |
| KERALA | 20030 | 4462 | 700 | 84138 | 7630 |
| MADHYA PRADESH | 90996 | 35608 | 21090 | 195478 | 28964 |
| MAHARASHTRA | 48974 | 33388 | 9596 | 114704 | 33534 |
| MANIPUR | 1068 | 2606 | 6 | 1322 | 6 |
| MIZORAM | 2642 | 670 | 36 | 1470 | 124 |
| MEGHALAYA | 2070 | 30 | 8 | 1988 | 70 |
| NAGALAND | 562 | 190 | 2 | 260 | 24 |

| STATE/UT | Total_Rapes | Total_Kidnapping_Abduction | Total_Dowry_Deaths | Total_Assault_on_Modesty | Total_Insult_Modesty |
|------------------|-------------|----------------------------|--------------------|--------------------------|----------------------|
| MIZORAM | 2070 | 30 | 8 | 1988 | 70 |
| NAGALAND | 562 | 190 | 2 | 260 | 24 |
| ODISHA | 30480 | 25588 | 10782 | 80214 | 7468 |
| PUNJAB | 14656 | 15096 | 3524 | 12410 | 1728 |
| RAJASTHAN | 45684 | 66278 | 11854 | 83362 | 794 |
| SIKKIM | 570 | 180 | 4 | 586 | 34 |
| TAMIL NADU | 16660 | 30908 | 5060 | 43404 | 21170 |
| TRIPURA | 5060 | 2202 | 752 | 7344 | 114 |
| UTTAR PRADESH | 51150 | 135906 | 57256 | 91212 | 53130 |
| UTTARAKHAND | 3752 | 6484 | 1574 | 4366 | 3190 |
| WEST BENGAL | 47876 | 61158 | 12308 | 66908 | 5348 |
| A & N ISLANDS | 282 | 188 | 18 | 510 | 96 |
| CHANDIGARH | 770 | 1682 | 90 | 1088 | 342 |
| D & N HAVELLI | 112 | 188 | 2 | 100 | 8 |
| DAKSHIN & ORISSA | 60 | 44 | 6 | 40 | 4 |
| DELHI | 12848 | 31300 | 3154 | 15068 | 3374 |
| LAKSHADWEEP | 20 | 2 | 0 | 14 | 4 |
| PUDUCHERRY | 208 | 306 | 56 | 1314 | 600 |
| ANN Islands | 54 | 24 | 2 | 90 | 16 |

| | | | | | |
|-------------|------|-------|-----|-------|------|
| PUDUCHERRY | 208 | 306 | 56 | 1314 | 600 |
| ANN Islands | 54 | 24 | 2 | 90 | 16 |
| D&N Haveli | 20 | 36 | 0 | 6 | 4 |
| Delhi UT | 7464 | 15286 | 594 | 15674 | 4554 |
| Telangana | 1958 | 1422 | 578 | 6376 | 2284 |

- Find out the top 5 states, where the maximum number of cases has been reported in TOTAL in the span of 2001-2014, each category-wise.



- For the "Rape" case

| STATE/UT | Highest_reported_rape_cases |
|------------------|-----------------------------|
| ▶ MADHYA PRADESH | 90996 |
| UTTAR PRADESH | 51150 |
| MAHARASHTRA | 48974 |
| WEST BENGAL | 47876 |
| RAJASTHAN | 45684 |

- For Kidnapping and abduction case

| STATE/UT | Total_Kidnapping_Abduction |
|-----------------|----------------------------|
| ▶ UTTAR PRADESH | 135906 |
| RAJASTHAN | 66278 |
| ASSAM | 62074 |
| WEST BENGAL | 61158 |
| BIHAR | 57086 |



- For cases of deaths due to dowry

| Result Grid   Filter Rows: <input type="text"/> | | |
|---|----------------|--------------------|
| | STATE/UT | Total_Dowry_Deaths |
| ▶ | UTTAR PRADESH | 57256 |
| | BIHAR | 32206 |
| | MADHYA PRADESH | 21090 |
| | ANDHRA PRADESH | 13844 |
| | WEST BENGAL | 12308 |

- For Domestic Violence case

| | STATE/UT | Domestic_voillence |
|---|----------------|--------------------|
| ▶ | WEST BENGAL | 344124 |
| | ANDHRA PRADESH | 280906 |
| | RAJASTHAN | 262200 |
| | UTTAR PRADESH | 193738 |
| | MAHARASHTRA | 193202 |

- For the Importation of Girls case

| Result Grid   Filter Rows: <input type="text"/> | | |
|---|----------------|----------------------------|
| | STATE/UT | Total_Importation_of_Girls |
| ▶ | BIHAR | 904 |
| | JHARKHAND | 298 |
| | WEST BENGAL | 254 |
| | MADHYA PRADESH | 134 |
| | KARNATAKA | 94 |