



Domino's Pizza Sales Dashboard

(13 Days Sales Analysis)

₦ 47.37M

Total Revenue

₦ 45.24M

Sales Target

5000

Total Order

16

Pizza Item

5

Manager

15K

Pizza Sold

Branch

Gbagada

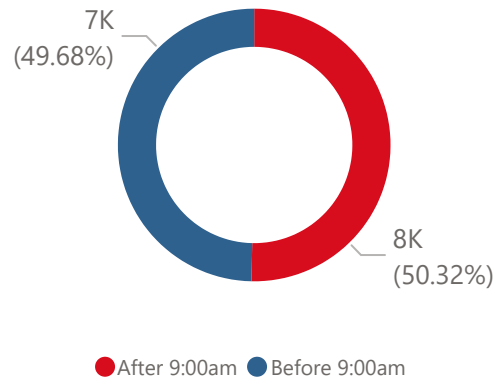
Lekki

Ibadan

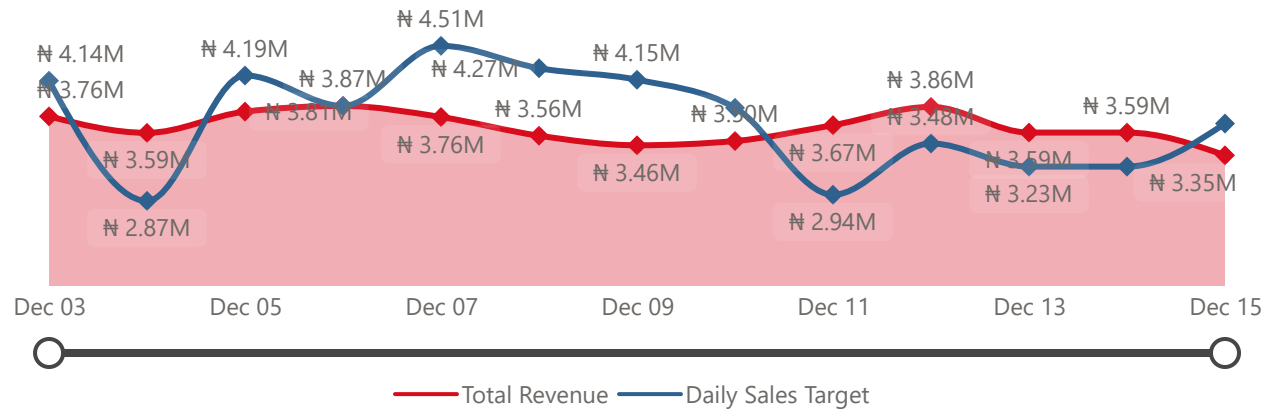
Surulere

Ikoyi

Peak Hour



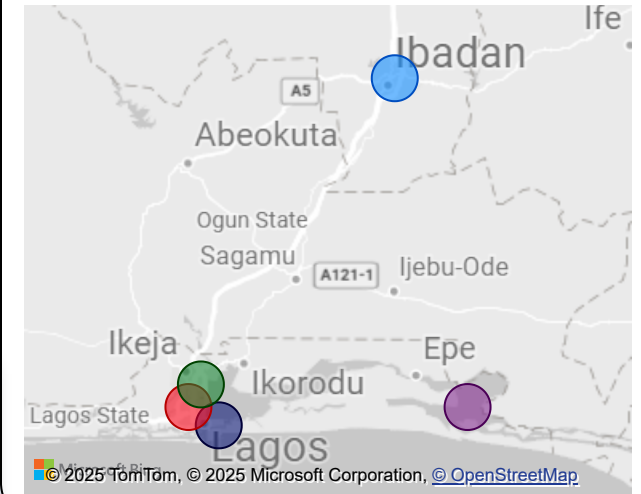
Revenue Achieved Vs Sales Target on Daily Basis




Date

All

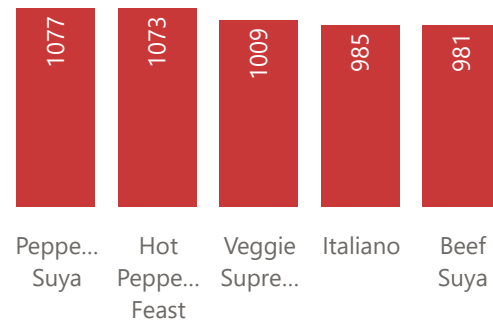
Branch Location



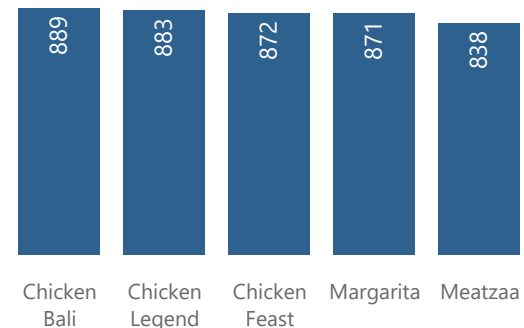
Weekly Revenue



Top 5 Pizza Item by QTY



Bottom 5 Pizza Item by QTY



Page 1

Page 2

Page 3



Domino's Pizza Sales Dashboard

(13 Days Sales Analysis)

₦ 47.37M

Total Revenue

₦ 45.24M

Sales Target

5000

Total Order

16

Pizza Item

5

Manager

15K

Pizza Sold

Branch

Gbagada

Lekki

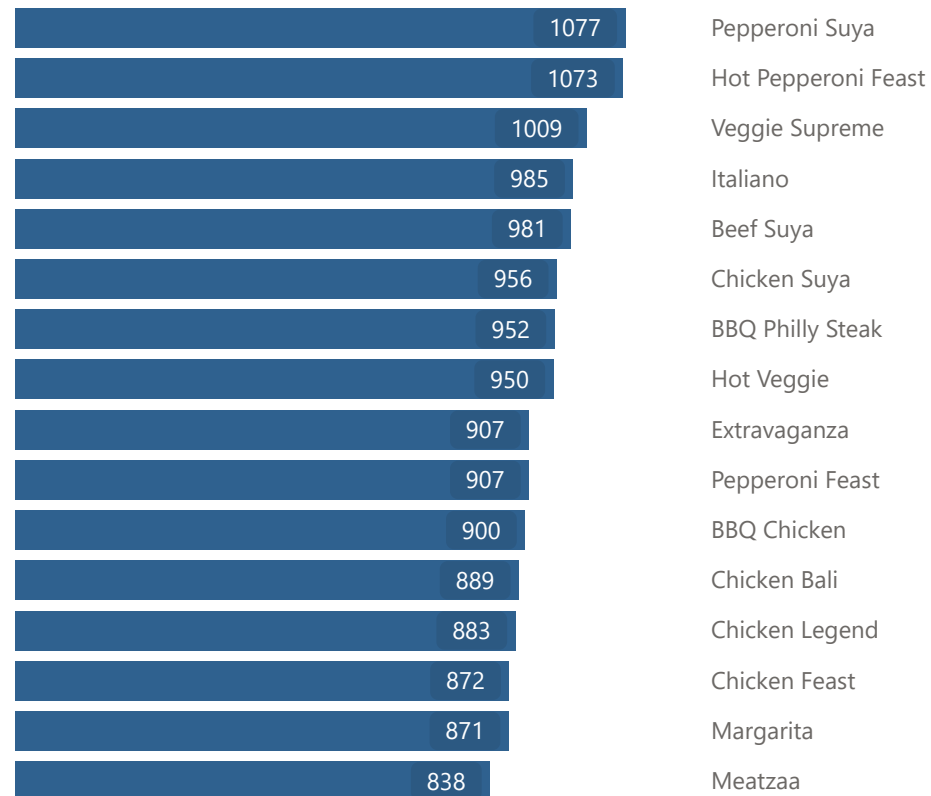
Ibadan

Surulere

Ikoyi

Pizza Sold	Sum of Revenue	Sales Target
Meatzaa	₦ 1,676,000	₦ 1,508,400
Chicken Feast	₦ 1,744,000	₦ 1,395,200
Chicken Legend	₦ 1,766,000	₦ 1,766,000
Chicken Bali	₦ 1,778,000	₦ 1,600,200
Extravaganza	₦ 1,814,000	₦ 1,451,200
Beef Suya	₦ 2,943,000	₦ 2,943,000
Italiano	₦ 2,955,000	₦ 3,250,500
Veggie Supreme	₦ 3,027,000	₦ 2,421,600
Pepperoni Suya	₦ 3,231,000	₦ 2,907,900
Margarita	₦ 3,484,000	₦ 3,832,400
BBQ Chicken	₦ 3,600,000	₦ 4,320,000
Pepperoni Feast	₦ 3,628,000	₦ 3,265,200
Hot Veggie	₦ 3,800,000	₦ 3,040,000
BBQ Philly Steak	₦ 3,808,000	₦ 3,808,000
Chicken Suya	₦ 3,824,000	₦ 3,441,600
Hot Pepperoni Feast	₦ 4,292,000	₦ 4,292,000


Total Sold in terms of Pizza Category.



Week Name

All

Top 5 Pizza in Terms of Revenue



Page 1

Page 2

Page 3



Domino's Pizza Sales Dashboard

(13 Days Sales Analysis)

₦ 47.37M

Total Revenue

₦ 45.24M

Sales Target

5000

Total Order

16

Pizza Item

5

Manager

15K

Pizza Sold

Branch

Gbagada

Lekki

Ibadan

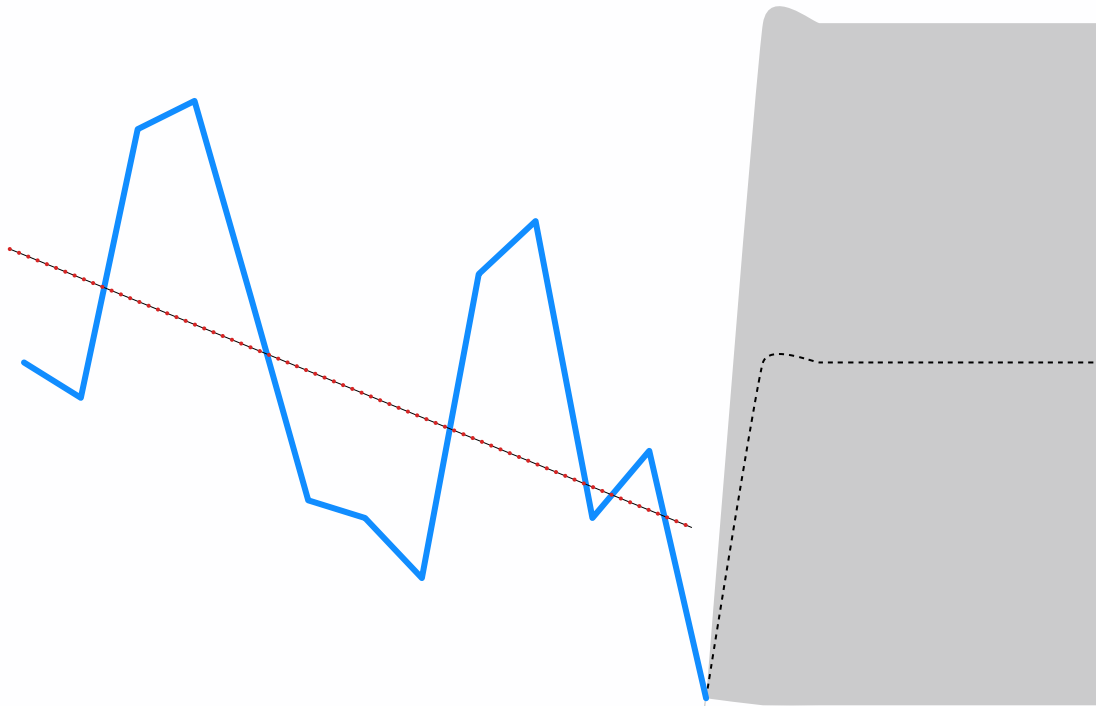
Surulere

Ikoyi

Week Name

All

Following 7 Days Sales Forecasting

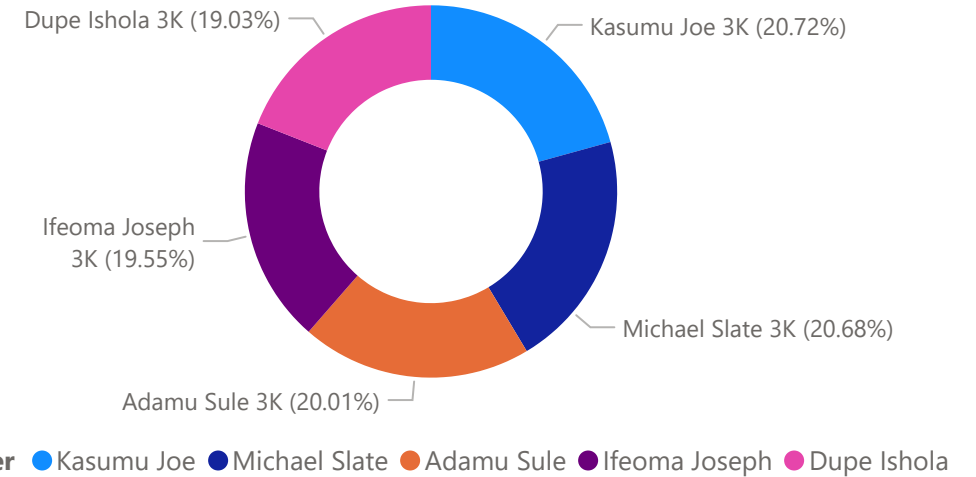


Dec 06

Dec 13

Dec 20

Total sales by Branch/Manager (QTY)



Page 1

Page 2

Page 3