

SALES ANALYSTICS DASHBOARD



Sales

\$9,753,049!

LY: \$10,818,191 (-9.85%)



No. of Sales

4167!

LY: 4306 (-3.23%)



Profit

\$3,045,558!

LY: \$3,609,827 (-15.63%)



Profit %

31%!

LY: 33% (-6.42%)



2019

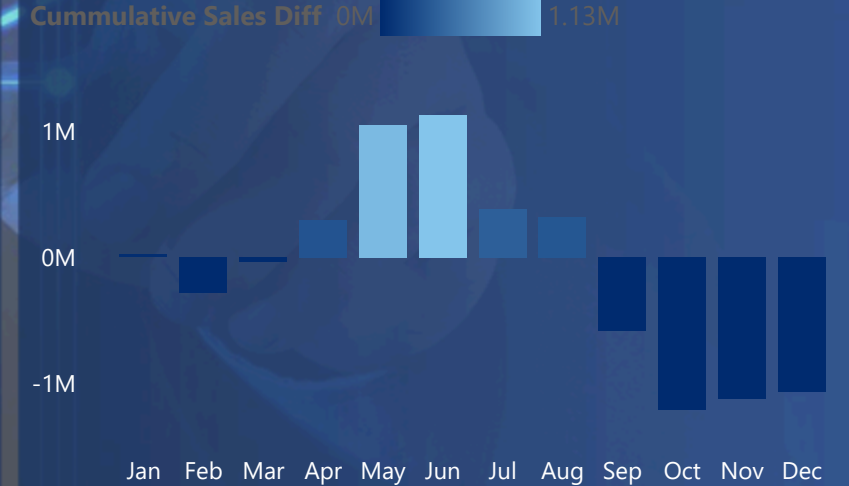


Date	Total Sales	Salesperson Name	Product Name
1/1/2019	\$1,887	Andrew Bowman	Product 73
1/1/2019	\$3,774	Brian Hansen	Product 73
1/1/2019	\$1,887	Carl Hall	Product 73
1/1/2019	\$3,774	Carl Hall	Product 73
1/1/2019	\$1,887	Joe Sims	Product 73
1/1/2019	\$7,548	Joshua Cook	Product 73
1/1/2019	\$1,887	Kevin Butler	Product 73
1/1/2019	\$1,887	Robert Reed	Product 73
1/1/2019	\$1,887	Roger Ramos	Product 73
1/1/2019	\$5,661	Roger Robertson	Product 73
1/1/2019	\$5,661	Ryan Butler	Product 73
1/1/2019	\$3,774	Scott Clark	Product 73
Total	\$9,753,049		

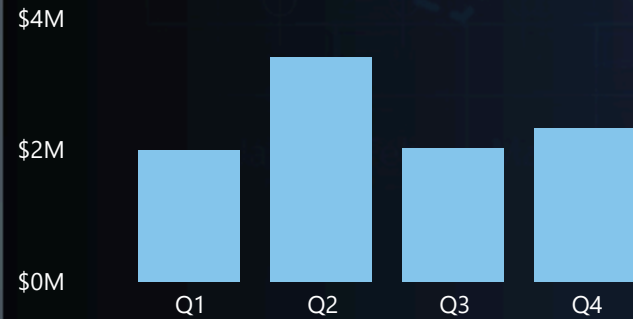
Cummulative Sales vs Cummulative Sales LY



Cummulative Sales Diff



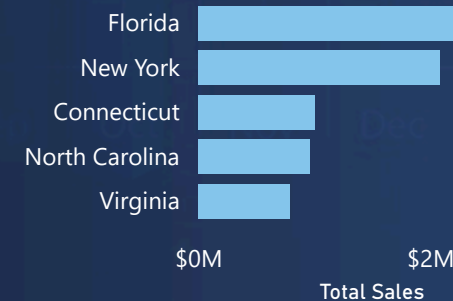
Total Sales by Short Quarter



Top 5 Products



Top 5 States



Top 5 Customers

