


laravel

- 1.laravel版本
- 2.找laravel.com(11) 不找laravel.tw(5)

2.php 版本

Version	PHP (*)	Release	Bug Fixes Until	Security Fixes Until
9	8.0 - 8.2	February 8th, 2022	August 8th, 2023	February 6th, 2024
10	8.1 - 8.3	February 14th, 2023	August 6th, 2024	February 4th, 2025
11	8.2 - 8.4	March 12th, 2024	September 3rd, 2025	March 12th, 2026
12	8.2 - 8.4	February 24th, 2025	August 13th, 2026	February 24th, 2027

 [Home](#) | [Getting Started](#) | [Download](#) | [Documentation](#) | [Browse Packages](#)

Download Composer Latest: v2.8.5

Windows Installer

The installer - which requires that you have PHP already installed - will download Composer for you and set up your PATH environment variable so you can simply call `composer` from any directory.

Download and run [Composer-Setup.exe](#) - it will install the latest composer version whenever it is executed.






Command-line installation

To quickly install Composer in the current directory, run the following script in your terminal. To automate the installation, use [the guide on installing Composer programmatically](#).

```
php -r "copy('https://getcomposer.org/installer', 'composer-setup.php');"
php -r "if (hash_file('sha384', 'composer-setup.php') === 'dac665fdc30fdd8ec78b38b9800061b4150413ff2e3b6f88543c
php composer-setup.php
php -r "unlink('composer-setup.php');"
```

This installer script will simply check some `php.ini` settings, warn you if they are set incorrectly, and then download the latest

-  bootstrap-5.3.3-examples.zip
-  **Composer-Setup.exe**
-  revision (1).icon

git bash内

cd .. 回上一層  
cd folder 前往下一層  
pwd 目前位置  
ls 檔案清單  
ctrl + l 清空畫面  
history  
php artisan  
php artisan serve // xampp 開啟start apache

```
user@Teacher MINGW64 /c/xampp/htdocs
$ php artisan
Could not open input file: artisan
```

```
73 cd ..
74 pwd
75 ls
76 history
```

---

## laravel 10

永遠把網站的指令 貼到obsidan or 記事本

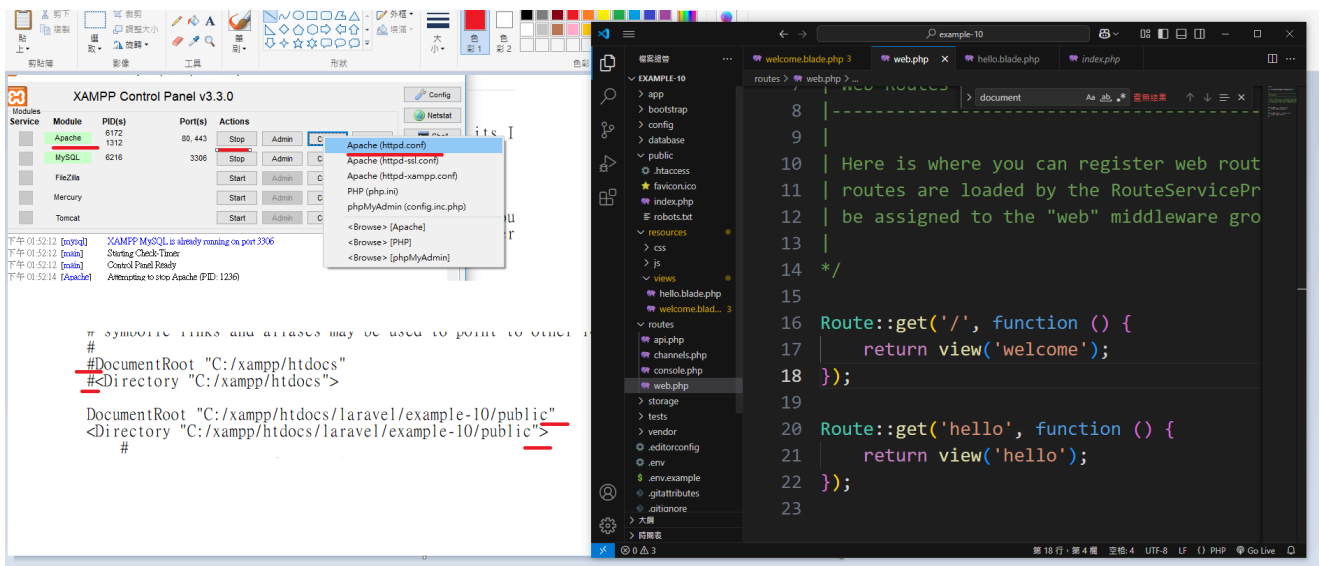
```
composer create-project "laravel/laravel:^10.0" example-app
composer create-project "laravel/laravel:^10.0" example-10
```

```
user@Teacher MINGW64 /c/xampp/htdocs/laravel
$ composer create-project "laravel/laravel:^10.0" example-10
Creating a "laravel/laravel:^10.0" project at "./example-10"
Installing laravel/laravel (v10.3.3)
- Installing laravel/laravel (v10.3.3): Extracting archive
```

```
> @php artisan vendor:publish --tag=laravel-assets --ansi --t  
INFO No publishable resources for tag [laravel-assets].  
No security vulnerability advisories found.  
> @php artisan key:generate --ansi  
INFO Application key set successfully.  
user@Teacher MINGW64 /c/xampp/htdocs/laravel  
$ ls  
example-10/  
user@Teacher MINGW64 /c/xampp/htdocs/laravel  
$ cd example-10/  
user@Teacher MINGW64 /c/xampp/htdocs/laravel/example-10
```

```
user@Teacher MINGW64 /c/xampp/htdocs/laravel  
$ cd example-10/  
user@Teacher MINGW64 /c/xampp/htdocs/laravel/example-10  
$ php artisan  
Laravel Framework 10.48.28  
Usage:
```

```
user@Teacher MINGW64 /c/xampp/htdocs/laravel/exa  
$ cd ..  
user@Teacher MINGW64 /c/xampp/htdocs/laravel  
$ php artisan  
Could not open input file: artisan  
user@Teacher MINGW64 /c/xampp/htdocs/laravel  
$ |
```



1. Don't Repeat Yourself

2. convention over configuration

laravel 10 安裝

route ok

view ok

route data to view

index 1f 2f 3f

下次上課 route / controller