

Crime Rate in Maryland USA

George.B

2022-12-15

SUMMARY

problem

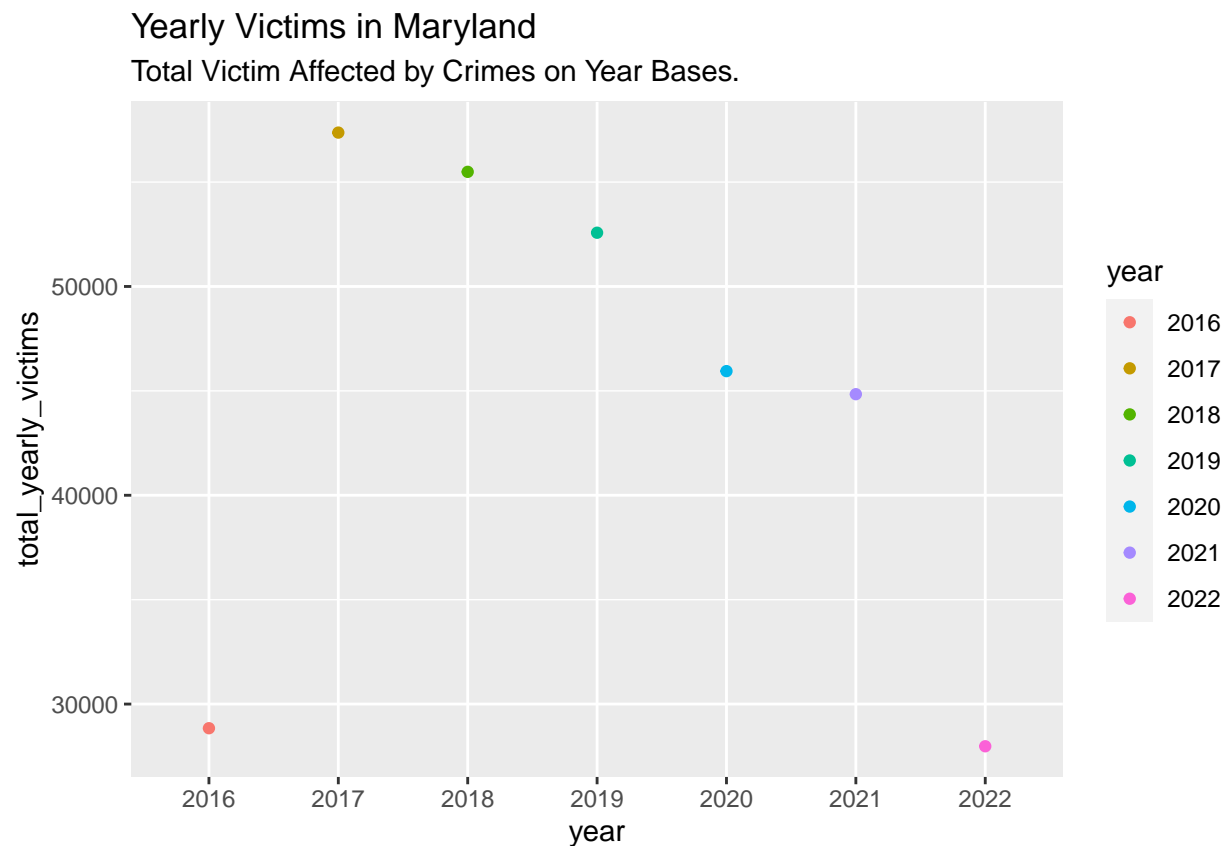
- What is the total numbers of crimes committed in Maryland from 2016 to 2022, What Cities in Maryland are mostly affected by these crimes and how do we reduce the crime rate in these Cities.

research

- According to statista.com, research show that Maryland has an unemployment rate as follows:-
 - 4.3% unemployment rate in 2016.
 - 4% in 2017
 - 3.6% in 2018
 - 83.4% in 2019
 - 6.7% in 2020
 - 5.8% in 2021
- according to statista.com in 2021, the educational section research shows individual's educational qualification level by percentage:-
- 3.7% of Maryland residents/indigenes could not finish or do not attend the 9th grade.
- 5.2% goes to individual between 9th grade to 12th grade but no diploma.
- 23.8% graduated high school(includes equivancy).
- 17.8% has some college but no degree.
- 6.9% has associate's degree.
- 22.4% has bachelor's degree.
- 20.2% are graduates or has professional degree.
- Cost of living in Maryland USA is high with:-
 - rent and utilities - one person = \$1300 and forfamily = \$2249.
 - food - one person = \$500 and family = \$1400.
 - Transport - 8one person = \$100 and family = \$250.
- with a average salary of \$50,000 to \$60,000 yearly.
 - salary after tax \$4500 monthly.

Analysis and Data Visualisation

```
## # A tibble: 7 x 2
##   year total_yearly_victims
##   <chr>          <dbl>
## 1 2016            28843
## 2 2017            57369
## 3 2018            55489
## 4 2019            52574
## 5 2020            45945
## 6 2021            44841
## 7 2022            27979
```



- The table above show the total records of individuals affected by crimes in Maryland.
- The data visualization shows that
 - 2016 and 2022 has the lowest number of crimes committed below 30,000 crimes each, while
 - 2017,2018 and 2019 record crimes committed of over 50,000 crimes committed each in Maryland alone.

```
## # A tibble: 10 x 4
## # Groups:   total_yearly_victims, month [10]
##   total_yearly_victims month year year_vic
##   <dbl> <chr> <chr> <dbl>
## 1      4861 11    2017    4861
## 2      4874 07    2016    4874
```

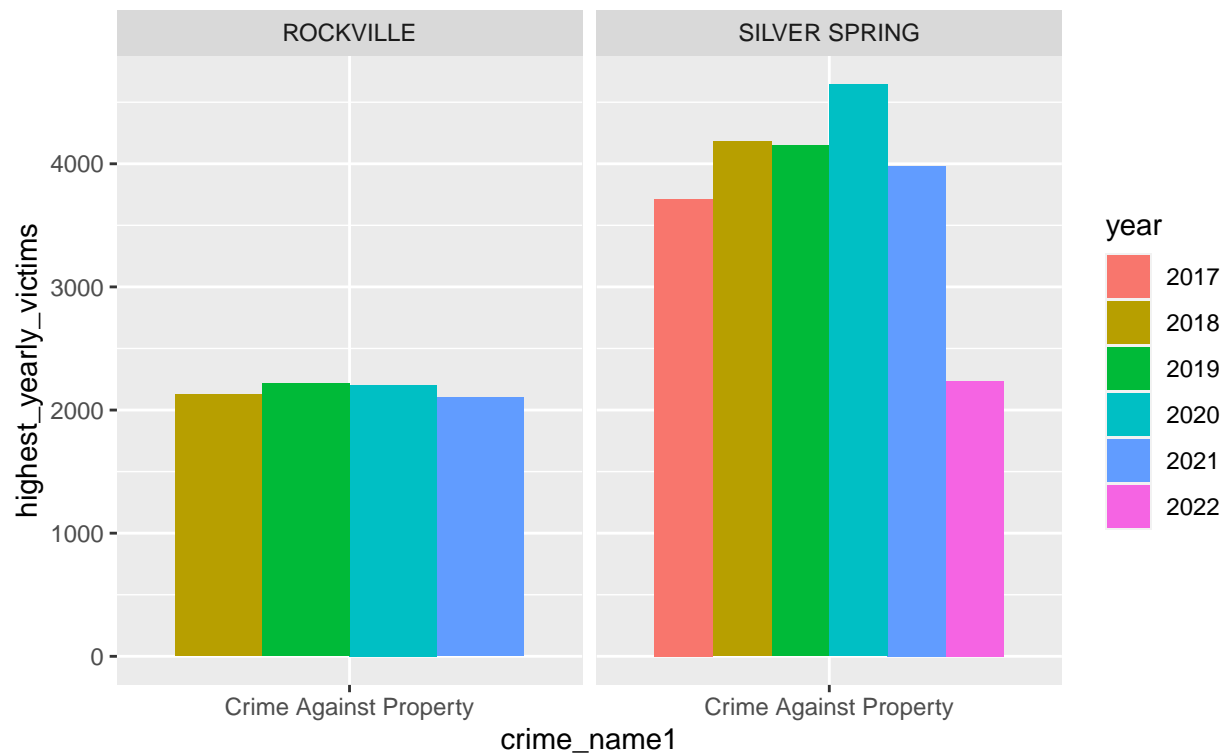
```
## 3          4876 10    2016    4876
## 4          4884 09    2017    4884
## 5          4892 07    2018    4892
## 6          4902 09    2016    4902
## 7          4909 12    2016    4909
## 8          4928 05    2017    4928
## 9          4993 08    2017    4993
## 10         5051 10    2017    5051
```

- The table above shows the months with the highest number of crimes recorded in each year in Maryland.

```
## # A tibble: 10 x 5
## # Groups:   total_yearly_victims, year, crime_name1 [10]
##   total_yearly_victims year crime_name1 city highest_yea-1
##   <dbl> <chr> <chr> <chr> <dbl>
## 1      2102 2021 Crime Against Property ROCKVILLE 2102
## 2      2125 2018 Crime Against Property ROCKVILLE 2125
## 3      2203 2020 Crime Against Property ROCKVILLE 2203
## 4      2216 2019 Crime Against Property ROCKVILLE 2216
## 5      2236 2022 Crime Against Property SILVER SPRING 2236
## 6      3714 2017 Crime Against Property SILVER SPRING 3714
## 7      3981 2021 Crime Against Property SILVER SPRING 3981
## 8      4147 2019 Crime Against Property SILVER SPRING 4147
## 9      4180 2018 Crime Against Property SILVER SPRING 4180
## 10     4645 2020 Crime Against Property SILVER SPRING 4645
## # ... with abbreviated variable name 1: highest_yearly_victims
```

Yearly: Crimes by Cities

Cities in Maryland with the Highest Number of Crimes

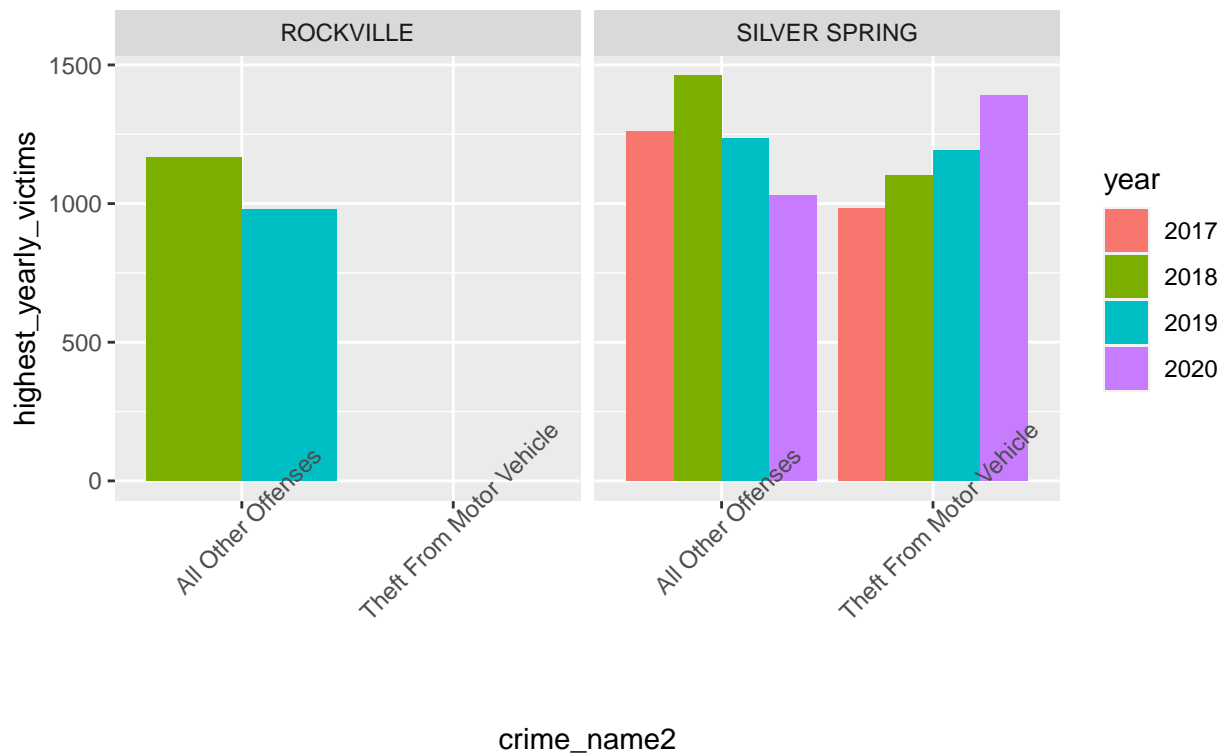


- This table shows that **Crime Against Property** has the highest number committed between 2017 to 2021.
- The chart shows that Silver Spring has the highest number of crimes(crimes against property) with a record of 2236 to 4645 from 2017 to 2021.
- While Rockville follows with crimes recorded(crimes against property) between 2102 to 2216 from 2017 to 2021.

```
## # A tibble: 10 x 5
## # Groups:   total_yearly_victims, year, crime_name2 [10]
##   total_yearly_victims year crime_name2 city highest_y~1
##   <dbl> <chr> <chr> <chr> <dbl>
## 1          980 2019 All Other Offenses ROCKVILLE 980
## 2          984 2017 Theft From Motor Vehicle SILVER SPRING 984
## 3         1028 2020 All Other Offenses SILVER SPRING 1028
## 4         1101 2018 Theft From Motor Vehicle SILVER SPRING 1101
## 5         1168 2018 All Other Offenses ROCKVILLE 1168
## 6         1193 2019 Theft From Motor Vehicle SILVER SPRING 1193
## 7         1235 2019 All Other Offenses SILVER SPRING 1235
## 8         1262 2017 All Other Offenses SILVER SPRING 1262
## 9         1389 2020 Theft From Motor Vehicle SILVER SPRING 1389
## 10        1461 2018 All Other Offenses SILVER SPRING 1461
## # ... with abbreviated variable name 1: highest_yearly_victims
```

Yearly: Crimes by Cities

Cities in Maryland with the Highest Number of Crimes



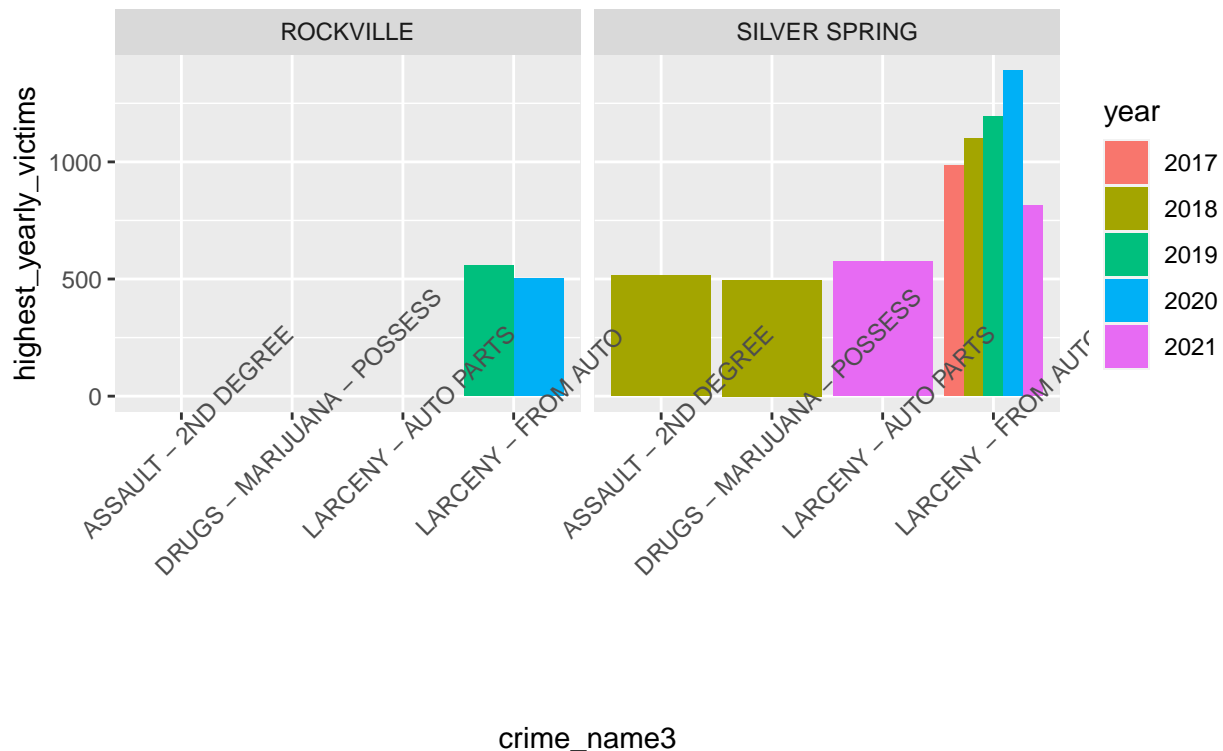
- This table shows that **Theft from Motor Vehicle** and **All Other Offenses** has the highest number committed between 2017 to 2021.

- The chart above shows that Silver Spring still has the highest number of crime in terms of Theft from Motor Vehicle and All Other Offenses with a record between 984 to 1416 in the pass 5 years. While Rockville follows again with a record number of 980 to 1160 crime from Theft from Motor Vehicle** and **All Other Offenses in the pass five years.

```
## # A tibble: 10 x 5
## # Groups:   total_yearly_victims, year, crime_name3 [10]
##   total_yearly_victims year  crime_name3      city      highest-1
##         <dbl> <chr> <chr>         <chr>         <dbl>
## 1           496 2018 DRUGS - MARIJUANA - POSSESS SILVER SPRING     496
## 2           501 2020 LARCENY - FROM AUTO      ROCKVILLE     501
## 3           516 2018 ASSAULT - 2ND DEGREE     SILVER SPRING     516
## 4           559 2019 LARCENY - FROM AUTO      ROCKVILLE     559
## 5           575 2021 LARCENY - AUTO PARTS     SILVER SPRING     575
## 6           813 2021 LARCENY - FROM AUTO      SILVER SPRING     813
## 7           984 2017 LARCENY - FROM AUTO      SILVER SPRING     984
## 8          1101 2018 LARCENY - FROM AUTO      SILVER SPRING    1101
## 9          1193 2019 LARCENY - FROM AUTO      SILVER SPRING    1193
## 10         1389 2020 LARCENY - FROM AUTO      SILVER SPRING    1389
## # ... with abbreviated variable name 1: highest_yearly_victims
```

Yearly: Crimes by Cities

Cities in Maryland with the Highest Number of Crimes



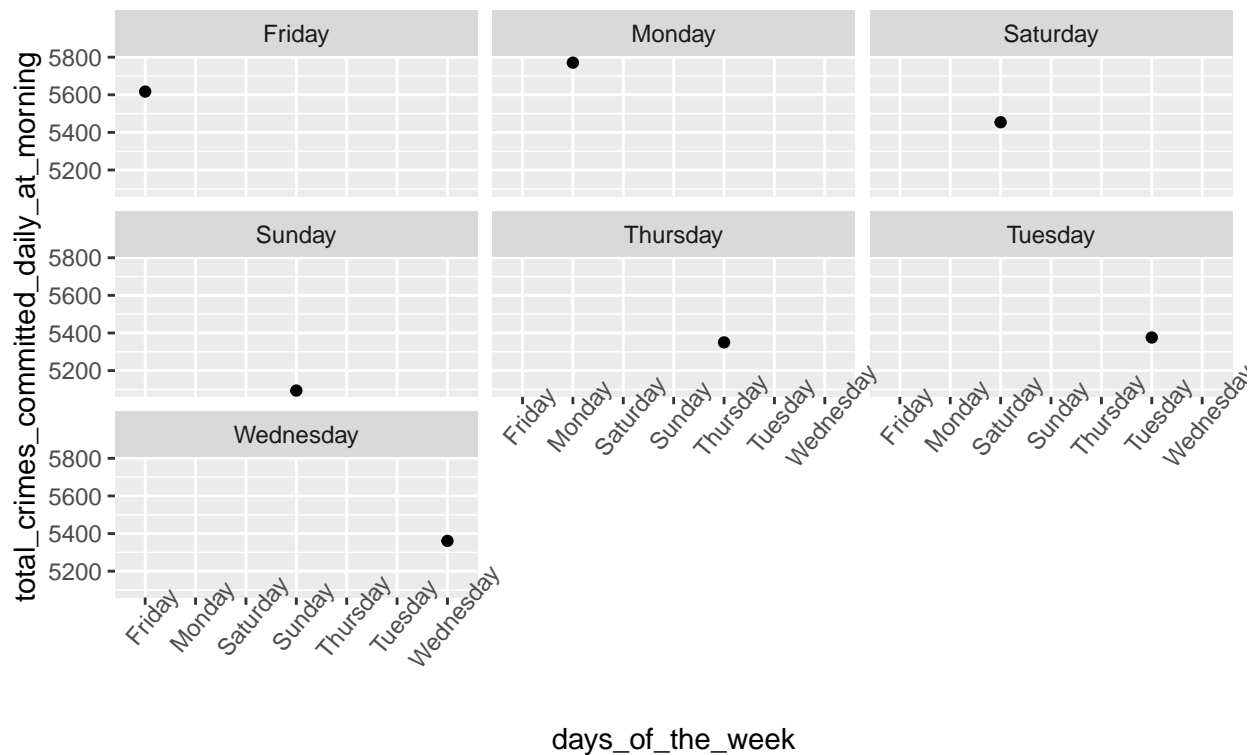
- This table shows that **Assault**, **Drugs** and **Larceny** has the highest number committed between 2017 to 2021.
- The above chart shows that Silver still has the highest number of Assault, Drugs and Larceny crimes committed in the state of Maryland with Assault and Drugs having a crime record of 494 and 516 each, while Larceny has a record of over 550 to 1389 in the pass 5 years.

- And Rockville has the second highest number of Larceny record of 501 to 559, and has no high record of Assault and Drugs in the passed 5 years

```
## # A tibble: 7 x 2
##   days_of_the_week total_crimes_committed_daily_at_morning
##   <chr>                <int>
## 1 Friday                5617
## 2 Monday                5771
## 3 Saturday              5454
## 4 Sunday                5094
## 5 Thursday              5350
## 6 Tuesday               5376
## 7 Wednesday            5361
```

Weekly Crimes

Number of Crimes committed in the Morning from 2016 to 2022



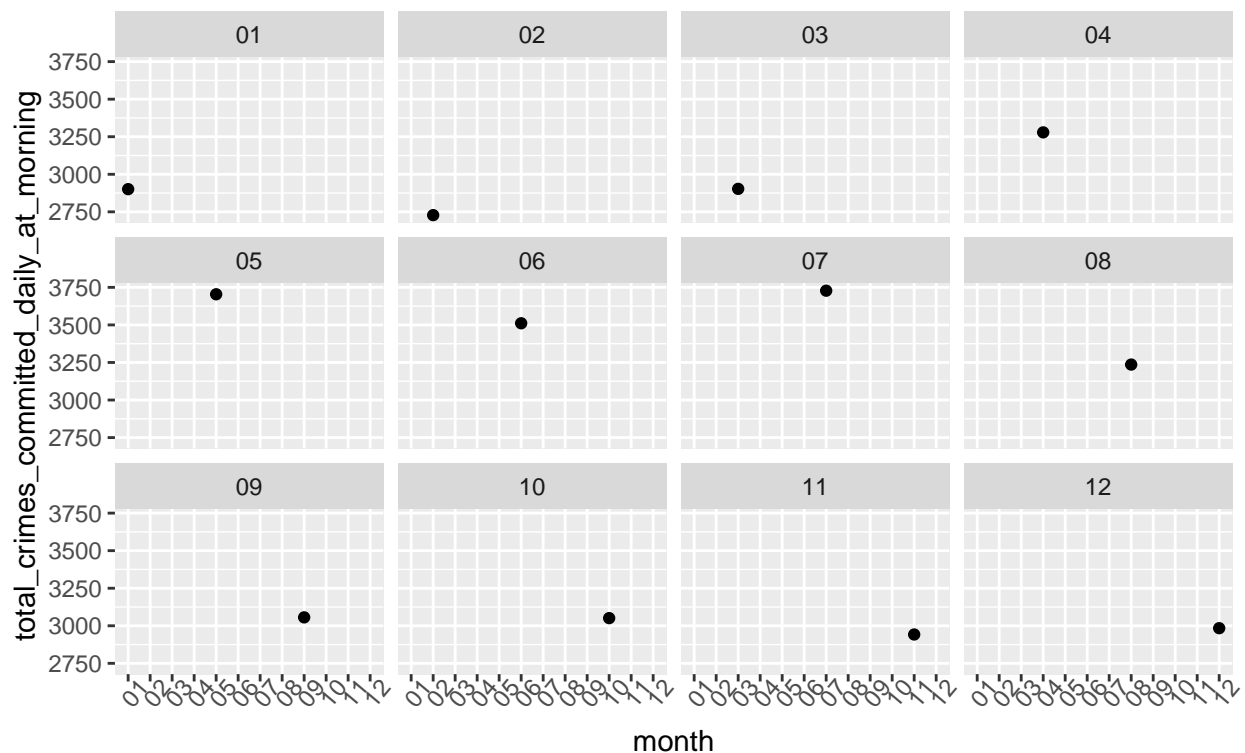
- This table shows the total number of crimes committed weekly committed in the morning from 2016 to 2022.
- The data chart shows that **Mondays**, **Fridays** and **Saturdays** has higher crimes are been committed in the morning.
- While **Sunday** has the lowest number o crime committed in the morning in the pass six years.

```
## # A tibble: 12 x 2
##   month total_crimes_committed_daily_at_morning
##   <chr>                <int>
## 1 01                2901
## 2 02                2728
```

```
## 3 03 2903
## 4 04 3279
## 5 05 3704
## 6 06 3511
## 7 07 3728
## 8 08 3236
## 9 09 3056
## 10 10 3051
## 11 11 2942
## 12 12 2984
```

Total Monthly Crimes

Number of Crimes committed in the Morning from 2016 to 2022



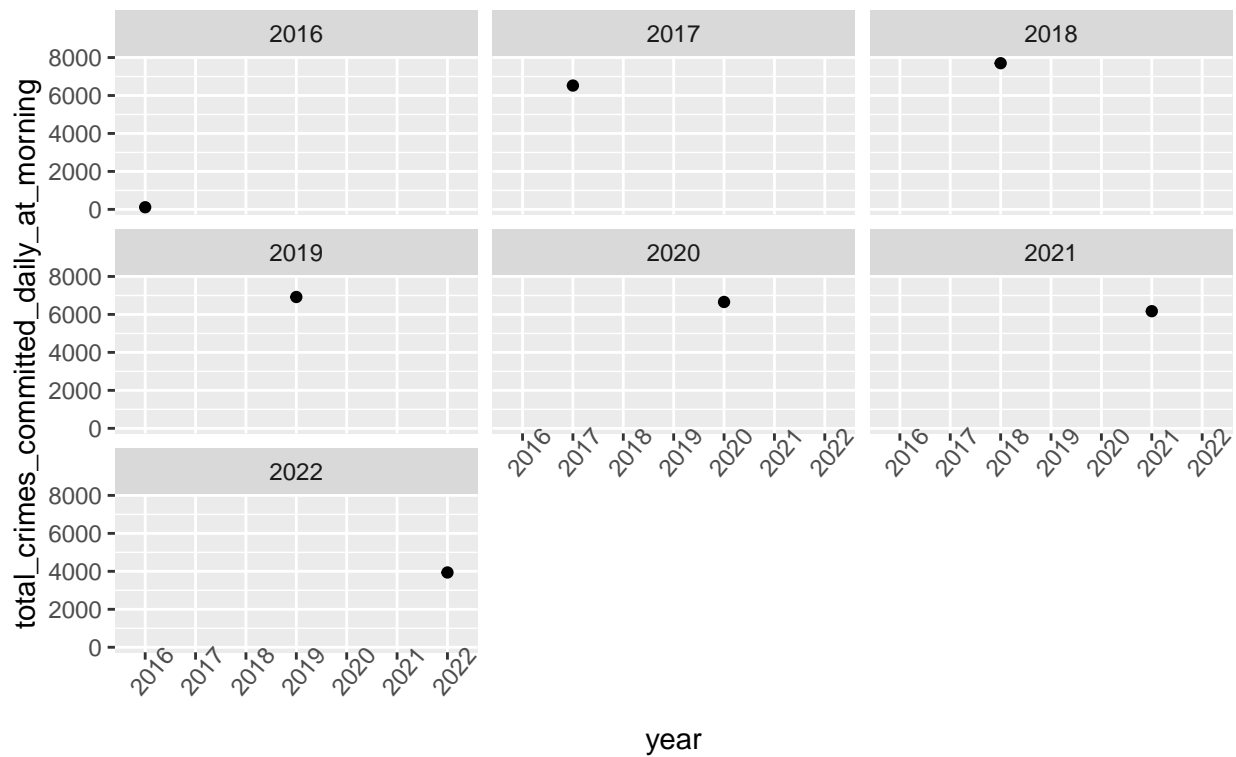
- This table shows the total number of crimes committed in the morning Monthly from 2016 to 2022.
- The chart shows that the 1st quarter of each year(from 2016 to 2022),has a low number of crime committed in the morning(below 3,000 each),except for the month of **April** that has a high number of crime of 3279.
- The 2nd quarter of the each year has a very high number of crime committed in the morning between 3200 to 3700 in the 2nd quarter of each year.
- and 3rd quarter has a low number crime committed in the morning with a record below 3100 for each of the last 4 month.

```
## # A tibble: 7 x 2
##   year total_crimes_committed_daily_at_morning
##   <chr>                                <int>
## 1 2016                                113
## 2 2017                                6524
```

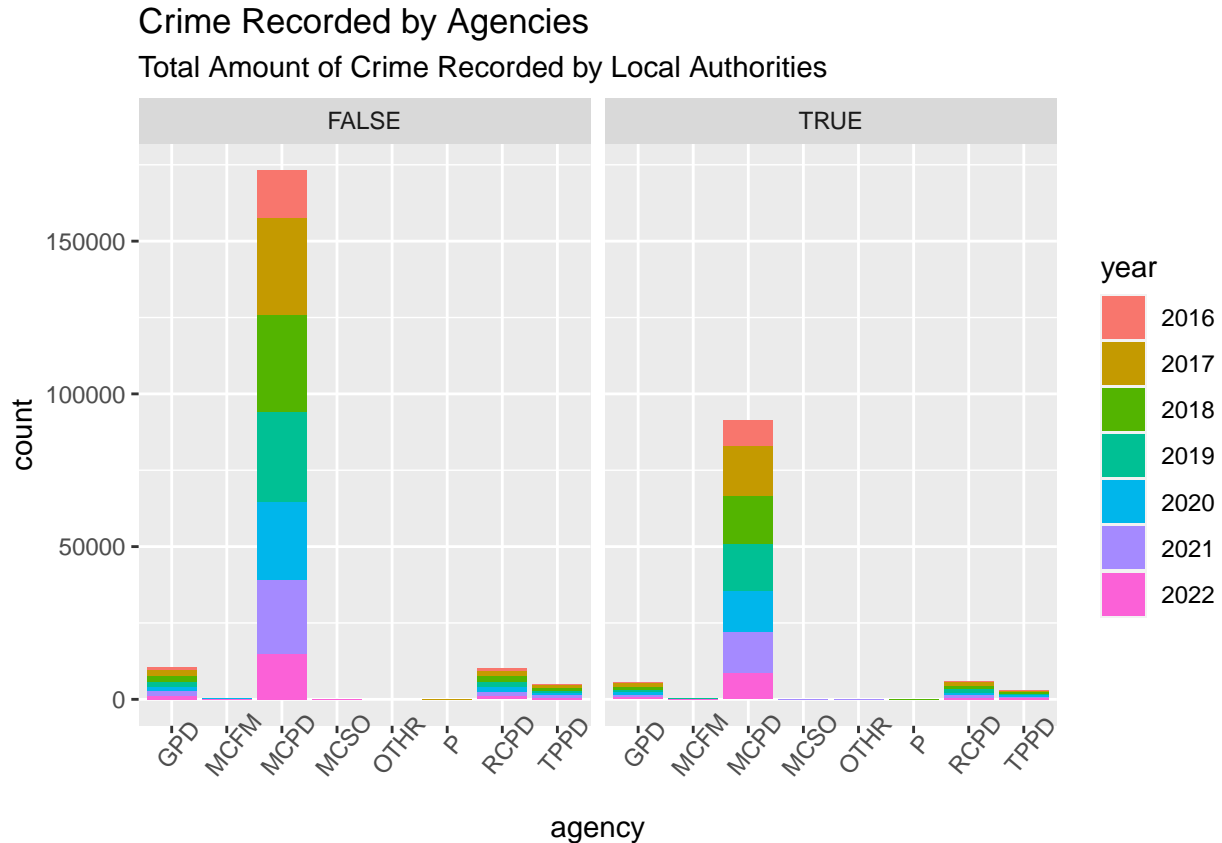
##	3	2018	7701
##	4	2019	6918
##	5	2020	6657
##	6	2021	6171
##	7	2022	3939

Total Year Crimes

Number of Crimes Committed in the morning from 2016 to 2022



- This table shows the total number of crimes committed in the morning Yearly from 2016 to 2022.
- 2016 and 2022 has the lowest number of crime committed in the morning with a record of 2016(113) and 2022(3939) respectfully.
- While from 2017 to 2021 record a very high number of crime committed in Maryland with a record between 6100 to 7700.



- The chart shows that crime cases recorded by the Agencies in Maryland.
- Montgomery County Police Department(MCPD) has the highest number of crime case record the pass six years, with over 150,000 crime between Afternoon and Night and over 80,000 crime been done in the morning hours of each day.
- While Greenbelt Police Department(GPD)and the Rockville Police Department(RCPD) has recorded crimes of over 8,000 case both from from morning crime and Afternoon, Night crimes.

RECOMMENDATION

solution

- Unemployment: the state of Maryland has a healthy unemployment rate between 3% and 5%.
- The Government of Maryland should invite investors to the state thereby creating more jobs opportunities for the residence
- create a system that makes it easy for individual to obtain loan and grant for startup business, and the Government should create a strong supervision term to supervise the business of any individual who obtained grant or loan from the them.
- Educational sector:-
- with only 22% people living in Maryland having a degree and 20% graduate of having a professional degree. _ the Government should create a better educational system that fight against bully, discrimination, Racism etc. _ make sure the tuition fees for are affordable by parent.
- Cost of living:- with Maryland cost of living on the high side. _ The Government should help by increasing the minimum wage.