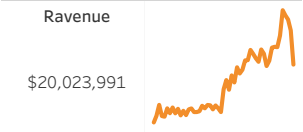


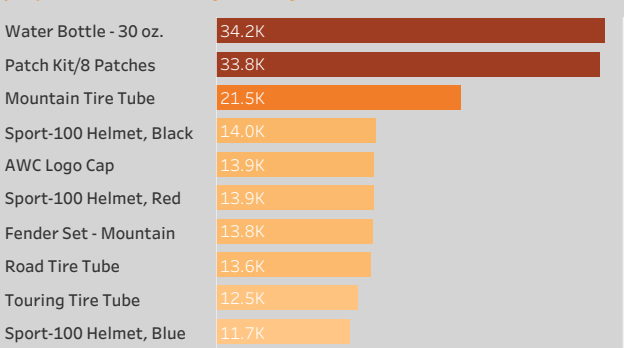
Bike Sales Analysis

Profit	YoY % Change
\$7,528,563	+28.4%

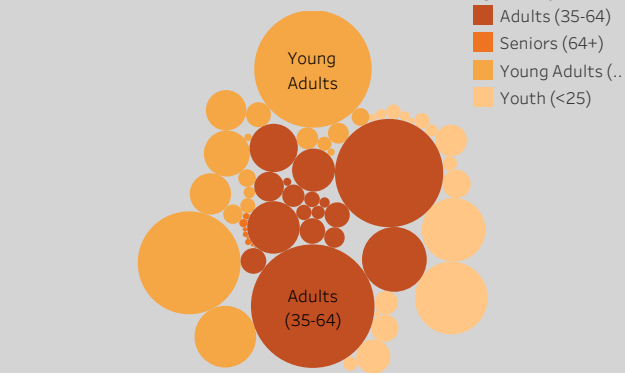


Accessories	1,358,414 €
Bikes	9,860,156 €
Clothing	1,276,858 €

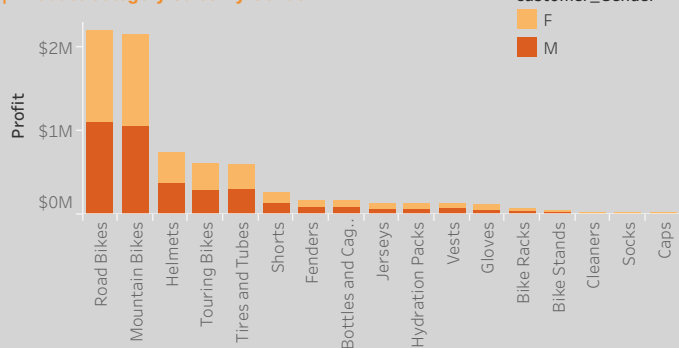
| Top 10 Products Sold by Quantity



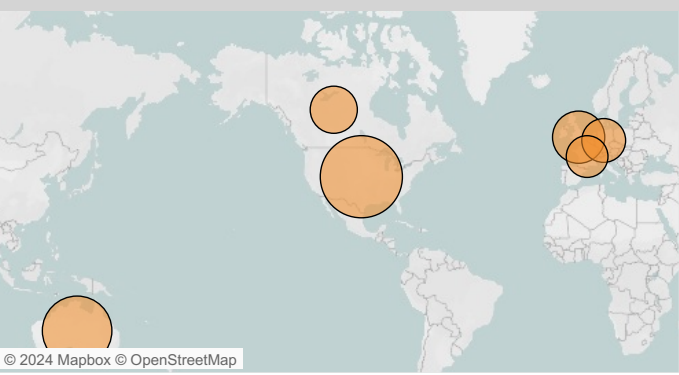
| Sales by Age Group and Product Subcategory



| Product Category Sales By Gender



| Sales by Country



Year Parameter

- 2011
- 2012
- 2013
- 2014
- 2015
- 2016

Country

- Australia
- Canada
- France
- Germany
- United Kingdom
- United States