



Hospital emergency room dashboard

Monthly view

Apr 2023

Day Name

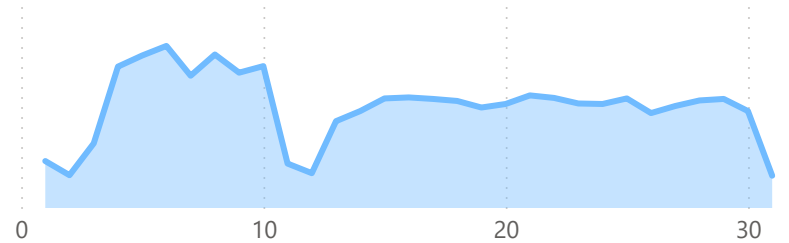
All

Month name

All

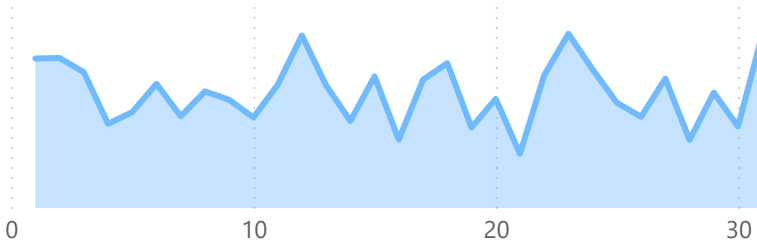
Number of patients

9216



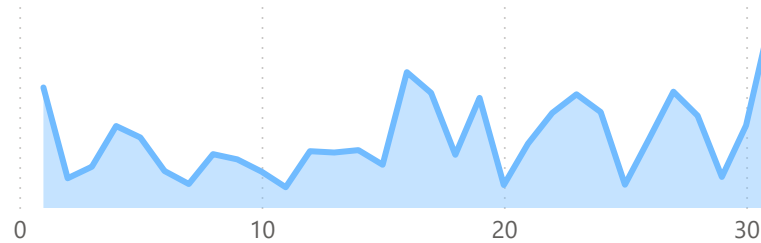
Avg wait time

35.3Min



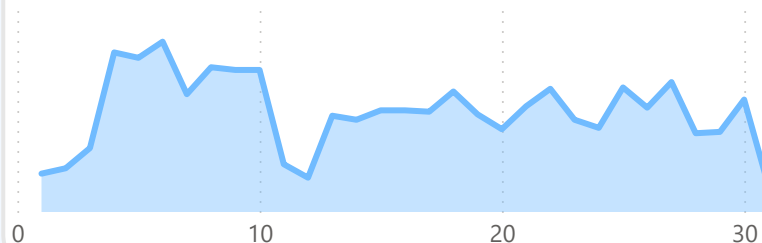
Patient Satisfaction score

4.99



No of Patient referred

3816



Patient Admission status

Addmission state Number of patients % of total

Admitted

4612

50.04%



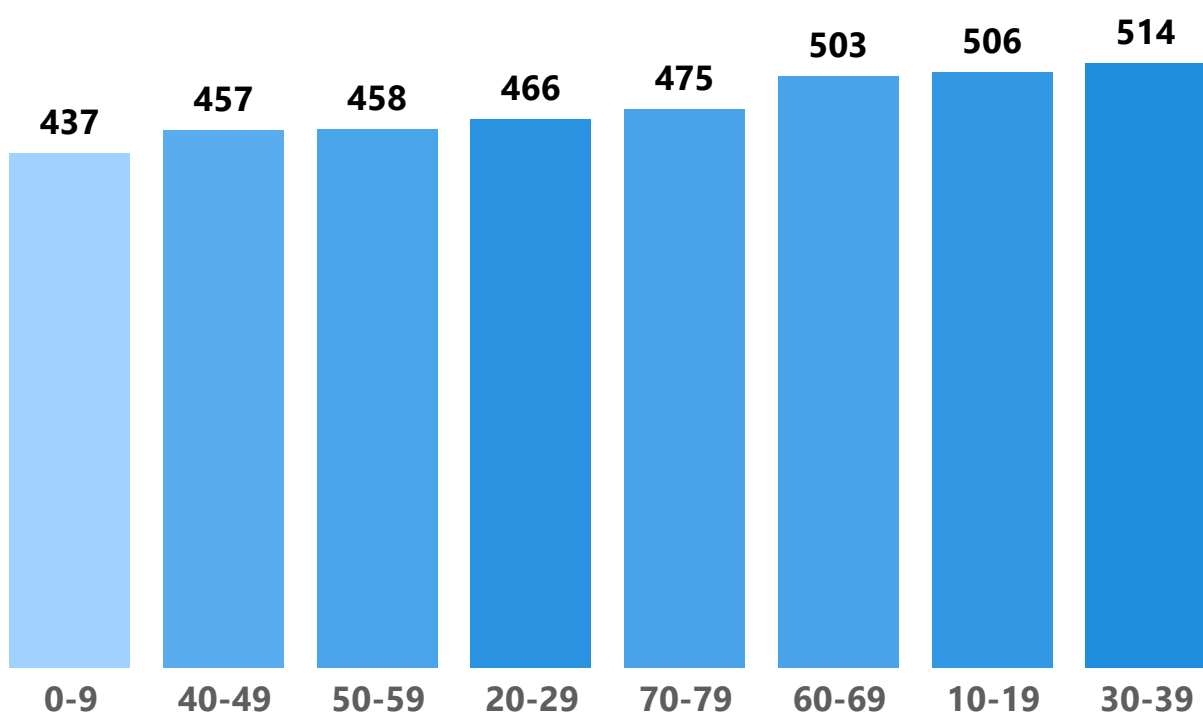
Not Admitted

4604

49.96%

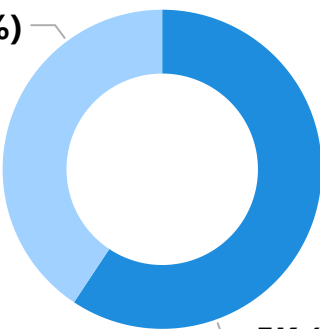


No of Patient referred by Age Group



% of patients seen within 30 min

4K (40.68%)



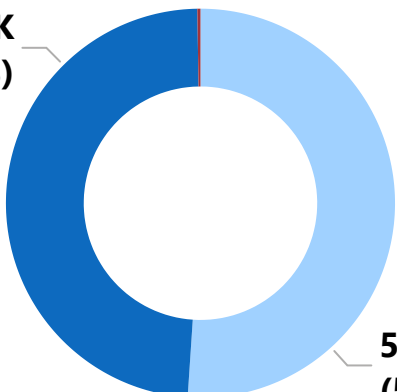
5K (59.32%)

Target missed

Within target

Number of patients by gender

4K (48.69%)



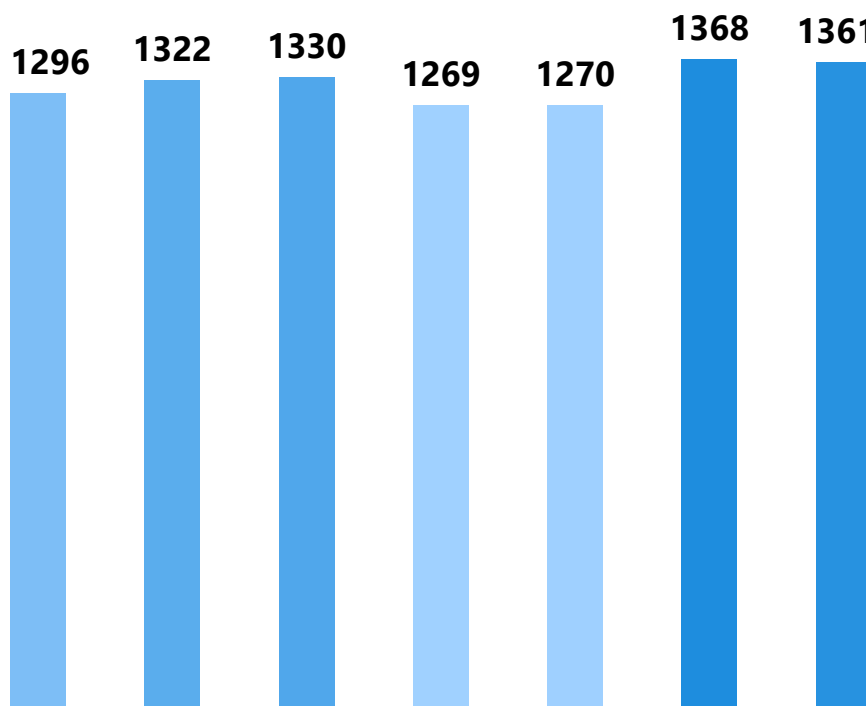
5K (51.05%)

Male

Female

Not confirmed

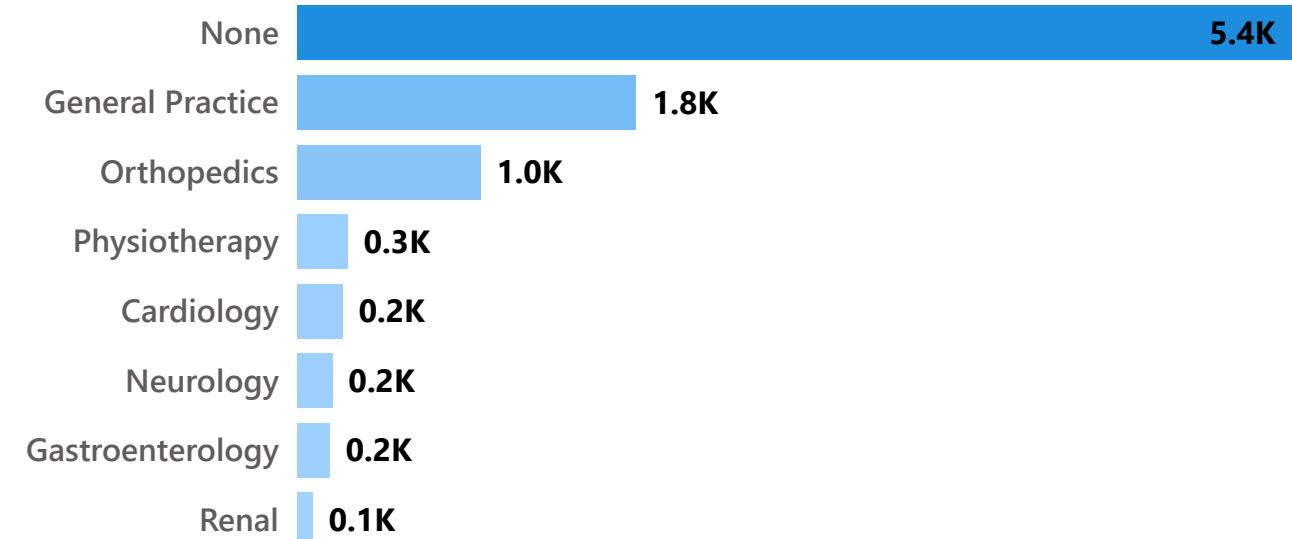
Number of patients by Day and Hour



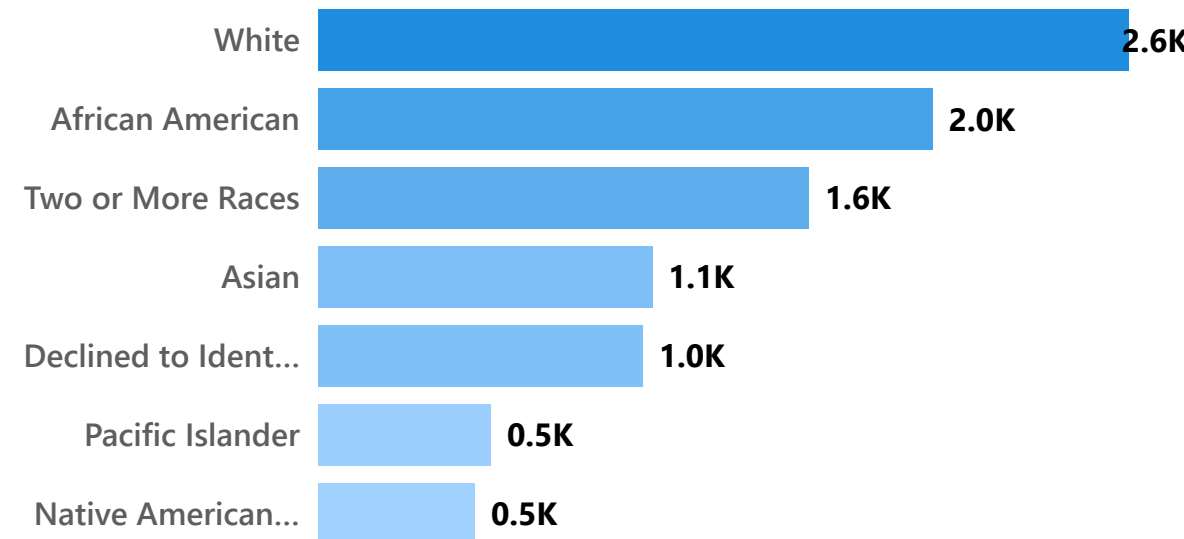
Hours Mon Tue Wed Thu Fri Sat Sun

00-02	109	109	112	92	123	114	119
03-04	106	115	104	97	111	128	100
05-06	122	121	107	107	92	118	110
07-08	102	120	127	123	115	95	108
09-10	104	119	117	109	91	120	114
11-12	110	105	114	104	99	120	100
13-14	118	108	112	94	109	133	102
15-16	103	95	114	92	106	113	139
17-18	110	112	88	114	108	95	110
19-20	101	93	99	116	112	113	119
21-22	115	100	101	113	93	99	127
23-24	96	125	135	108	111	120	113

Number of patients by Department Referral



Number of patients by Patient Race



Monthly view

Consolidated view

Patient details



Hospital emergency room dashboard

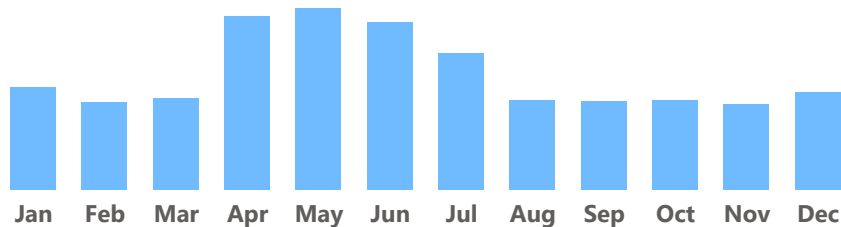
Consolidated view

3/30/2023

7/18/2024

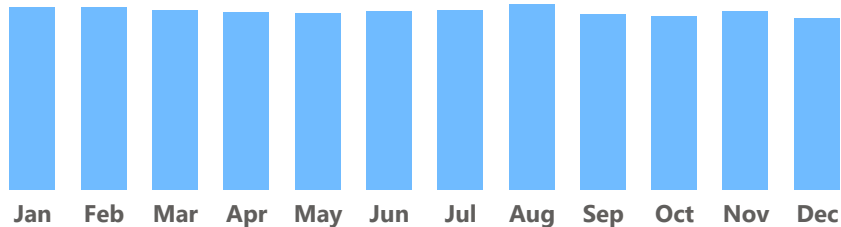
Number of

6888



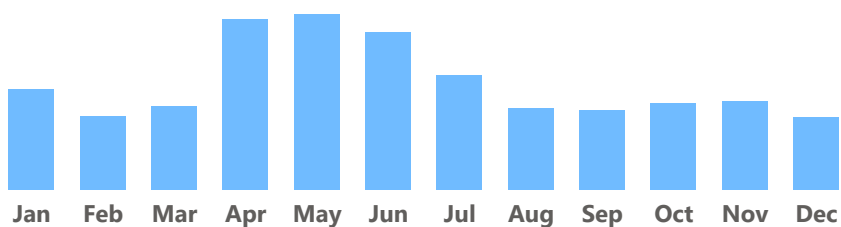
Avg wait time

35.3Min



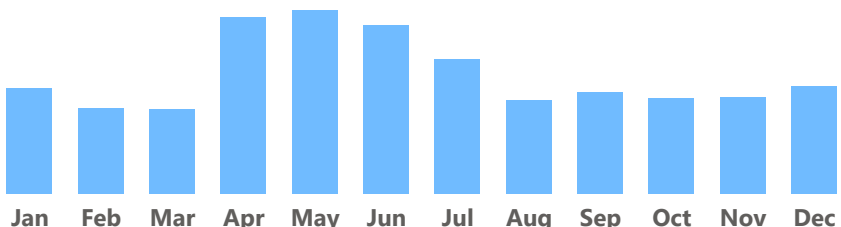
Patient Satisfaction score

4.97



No of Patient referred

2841

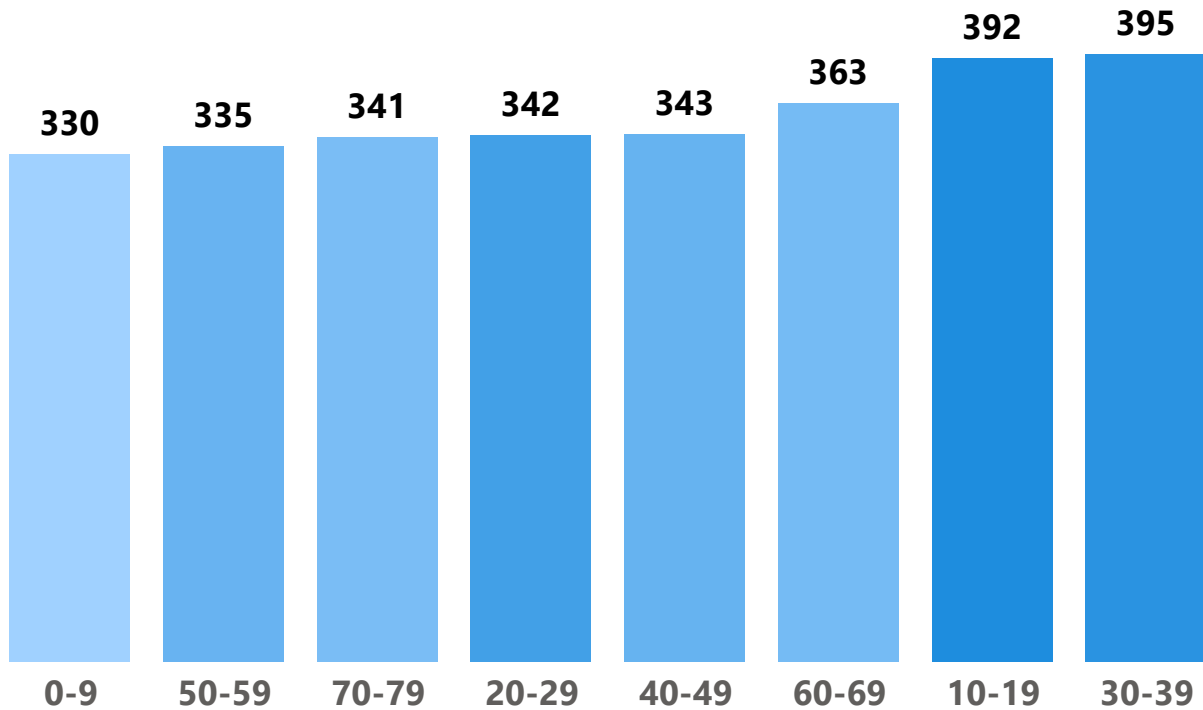


Patient Admission status

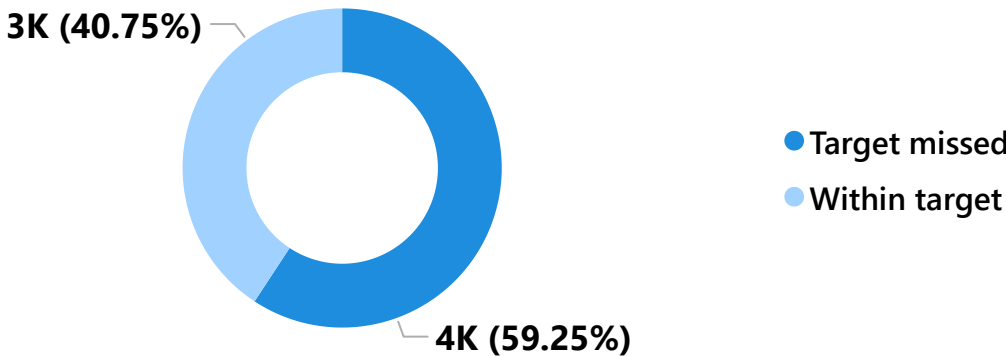
Addmission state Number of patients % of total

Admitted	3403	49.40%	<div></div>
Not Admitted	3485	50.60%	<div></div>

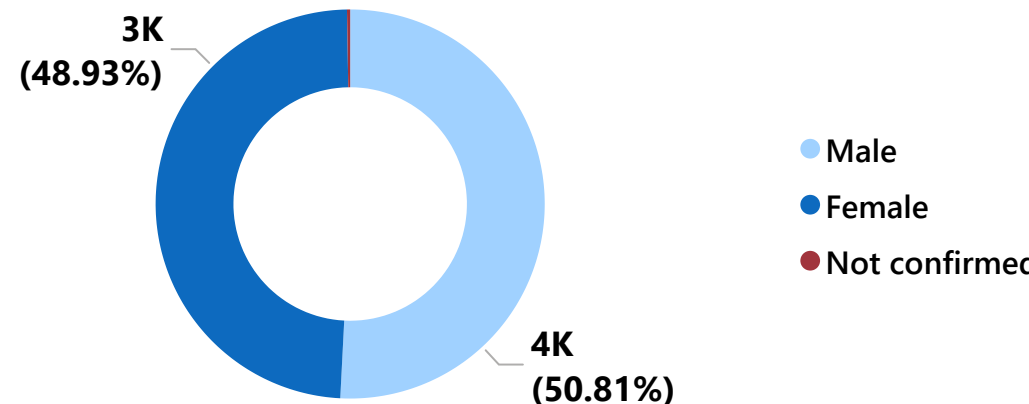
No of Patient referred by Age Group



% of patients seen within 30 min



Number of patients by gender



Number of patients by Day and Hour

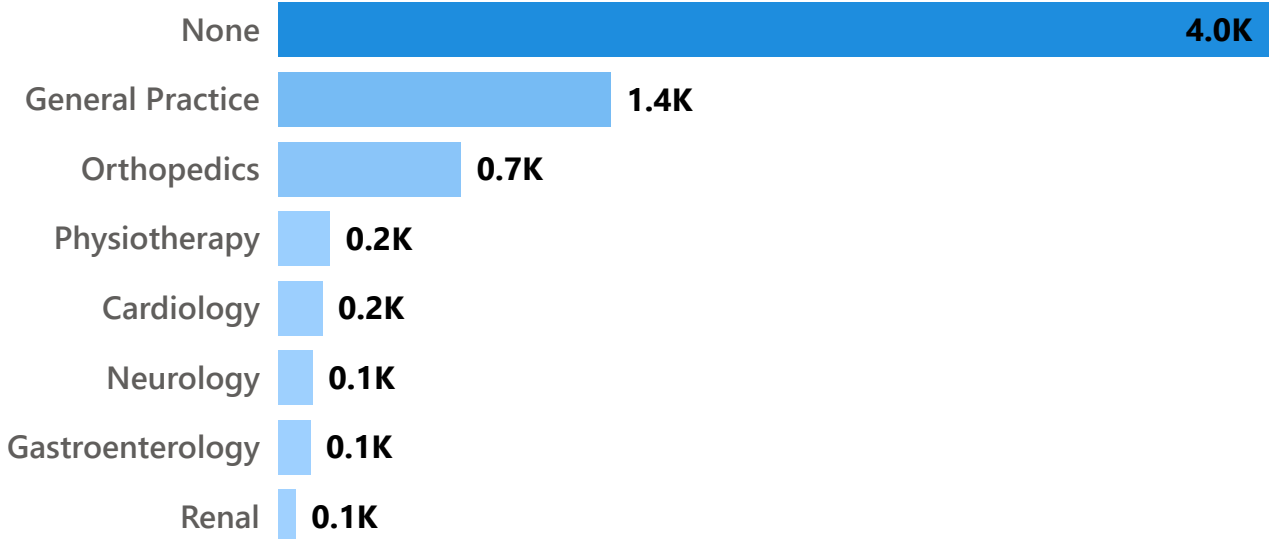
	Mon	Tue	Wed	Thu	Fri	Sat	Sun
00-02	70	80	87	62	95	86	87
03-04	72	94	79	82	82	100	69
05-06	103	94	89	75	77	80	84
07-08	81	88	96	92	77	60	76
09-10	79	79	94	86	70	90	79
11-12	90	83	85	75	73	83	81
13-14	85	81	83	72	88	90	77
15-16	82	68	85	74	72	84	105
17-18	84	80	73	88	79	74	81
19-20	76	67	70	91	87	83	86
21-22	84	73	77	91	69	70	89
23-24	85	91	103	74	78	96	79

Monthly view

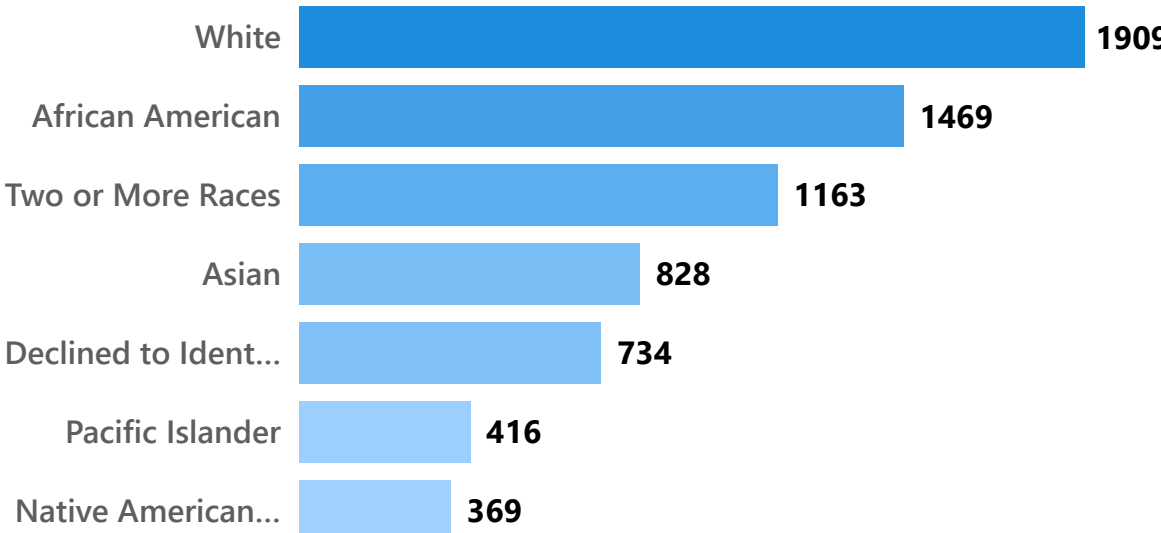
Consolidated view


Patient details

Number of patients by Department Referral



Number of patients by Patient Race





Monthly view

Consolidated view

Patient details

Hospital emergency room dashboard

Patient Details

1/4/2023

12/10/2024

Patient Id	Patient name	Patient Gender	Patient Age	Patient Admin date	Patient Race	Wait time status	Department Referral	Addmission state
100-04-3993	M St Ange	Female	29	4/4/2023 12:00:00 AM	White	Within target	None	Not Admitted
100-17-5081	V Flicker	Male	67	1/14/2024 12:00:00 AM	African American	Target missed	None	Not Admitted
100-21-9648	W Marran	Female	39	1/17/2024 12:00:00 AM	Pacific Islander	Within target	None	Admitted
100-34-6753	B Paulus	Male	43	5/13/2024 12:00:00 AM	Pacific Islander	Within target	General Practice	Admitted
100-34-9587	U Lamburn	Male	20	1/4/2024 12:00:00 AM	Declined to Identify	Within target	Neurology	Not Admitted
100-40-2709	O Cammack	Male	77	8/5/2024 12:00:00 AM	White	Target missed	None	Not Admitted
100-66-0896	I Prickett	Male	2	3/26/2024 12:00:00 AM	African American	Within target	Orthopedics	Admitted
100-66-8222	F Mullane	Female	65	12/23/2023 12:00:00 AM	Asian	Within target	General Practice	Not Admitted
100-67-1276	S Hallbird	Male	55	3/11/2023 12:00:00 AM	White	Within target	Orthopedics	Admitted
100-70-0071	R Downham	Male	38	1/14/2024 12:00:00 AM	African American	Target missed	None	Not Admitted
100-72-5705	N Dudny	Female	60	6/19/2024 12:00:00 AM	African American	Target missed	None	Admitted
100-74-3943	M Hallard	Female	3	9/17/2023 12:00:00 AM	White	Within target	None	Admitted
100-74-5636	A Warwicker	Female	47	8/13/2024 12:00:00 AM	Declined to Identify	Within target	None	Not Admitted
100-79-0109	P Ulyatt	Female	19	2/27/2024 12:00:00 AM	Pacific Islander	Target missed	Neurology	Admitted
100-81-9769	Y Moncaster	Male	28	9/3/2024 12:00:00 AM	White	Target missed	None	Admitted
100-84-7203	K Ybarra	Female	37	6/13/2023 12:00:00 AM	White	Target missed	None	Not Admitted
101-08-8798	L Willeson	Female	72	7/31/2024 12:00:00 AM	Two or More Races	Target missed	None	Admitted
101-13-4808	V Gowdridge	Female	30	4/25/2023 12:00:00 AM	Declined to Identify	Within target	None	Admitted
101-35-3930	W Andreotti	Female	30	1/24/2024 12:00:00 AM	White	Within target	None	Admitted
101-35-7039	T Ganter	Male	26	8/2/2024 12:00:00 AM	White	Target missed	General Practice	Admitted
101-38-5868	J Saddington	Male	14	8/10/2024 12:00:00 AM	White	Within target	None	Admitted
101-50-7359	D Sabey	Female	50	10/13/2023 12:00:00 AM	White	Target missed	None	Admitted
101-56-3319	M Kilduff	Female	44	8/10/2023 12:00:00 AM	Asian	Target missed	None	Admitted
101-60-5189	G Georger	Female	45	4/8/2024 12:00:00 AM	White	Target missed	None	Not Admitted
101-63-3628	P Quest	Male	38	7/29/2023 12:00:00 AM	Two or More Races	Target missed	None	Not Admitted
101-66-4553	R Odd	Female	14	3/30/2024 12:00:00 AM	Two or More Races	Target missed	General Practice	Admitted
101-85-4810	R McBovle	Female	74	7/8/2023 12:00:00 AM	White	Taraget missed	None	Admitted