

# HOTEL REVENUE

country

All

children

All

market\_segment

All

assigned\_room\_type

All

**\$37.77M**

Sum of Revenue

**\$106.37**

Average of adr

**1.33M**

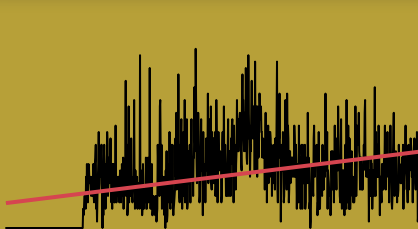
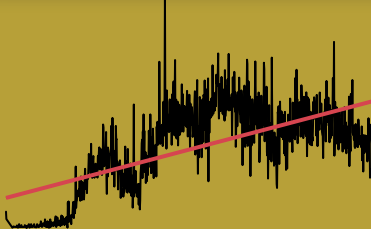
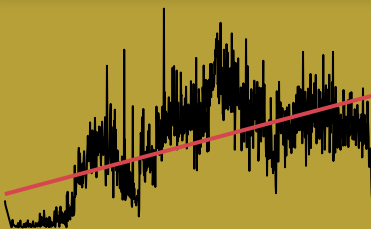
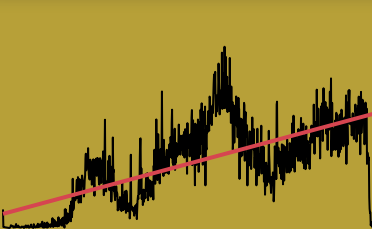
Total nights

**0.26**

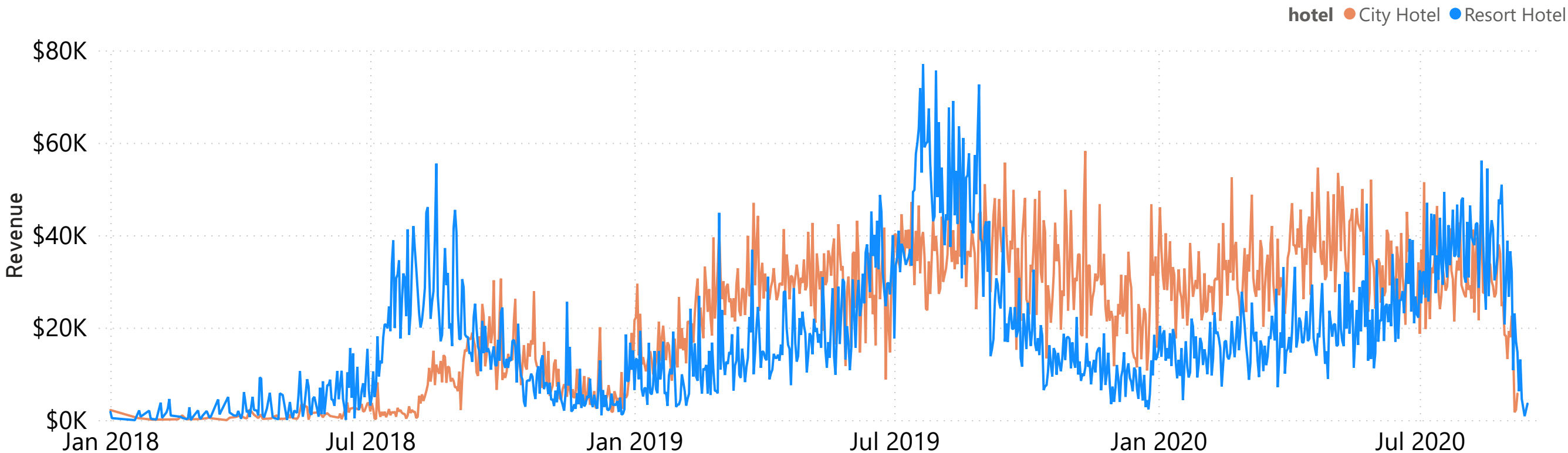
Average of Discount

**30.13K**

Sum of Car\_parking\_space



Revenue by Year and Hotel



Year	Sum of Revenue	Sum of Car_parking_space	Parking percentage
<b>2019</b>	<b>\$18,804,468</b>	<b>16,004.00</b>	<b>2.34%</b>
Resort Hotel	\$7,984,744	11,260.00	3.58%
City Hotel	\$10,819,724	4,744.00	1.29%
<b>2020</b>	<b>\$14,052,352</b>	<b>8,992.00</b>	<b>2.05%</b>
Resort Hotel	\$5,955,636	6,864.00	3.51%
City Hotel	\$8,096,716	2,128.00	0.88%
<b>2018</b>	<b>\$4,914,288</b>	<b>5,132.00</b>	<b>2.49%</b>
Resort Hotel	\$3,209,632	4,392.00	3.43%
City Hotel	\$1,704,656	740.00	0.95%
<b>Total</b>	<b>\$37,771,108</b>	<b>30,128.00</b>	<b>2.27%</b>

Revenue by Hotel Type

