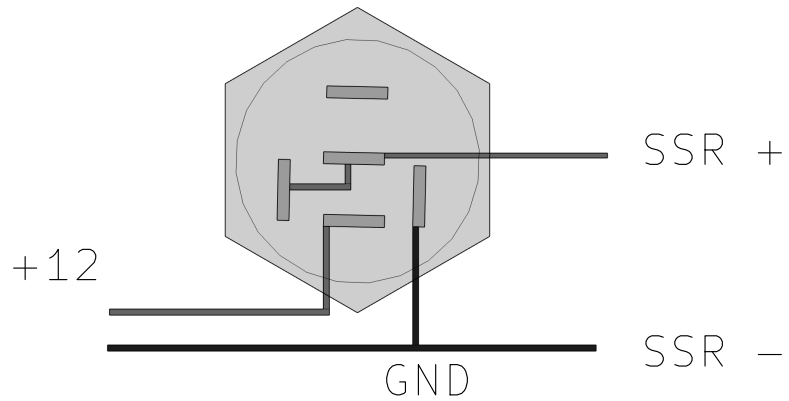


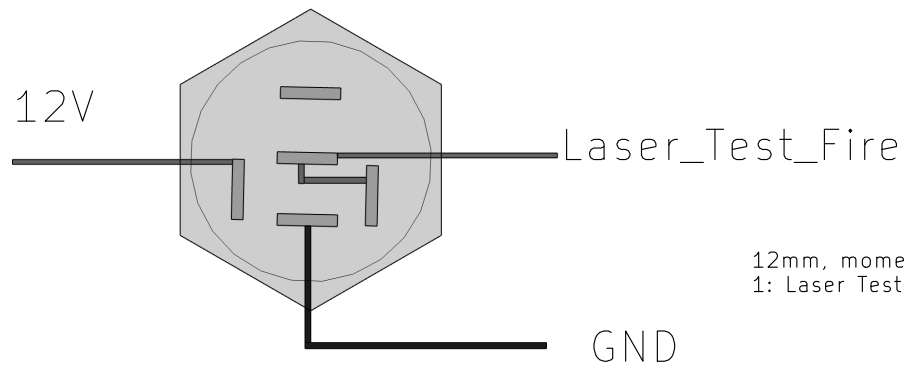
Pin Name	Destination/Source
Pot_Earth	
Pot_Wiper	
Pot_5V	
Enable_Switch_1	LPS
Enable_Switch_2	
Test_Fire_1	
Test_Fire_2	

Rev: 1
Id: 1/2

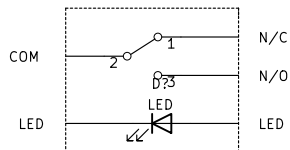
SketchUp



19mm, latching, illuminated (green) switch on front panel.
1: Exhaust SSR
2: Ari Assist SSR



12mm, momentary, illuminated (red) switch on front panel.
1: Laser Test Fire



LED and current limiting resistor are contained within the switch. No polarity indicated for LED connections.

Hobart Makers

Created by: Geoff Steer

Checked by:

Sheet: /SSR Switch Detail/

File: switch.kicad_sch

Title: SSR Front Panel wiring

Size: A4

Date: 2021-08-11

Rev:

KiCad E.D.A. kicad 5.99.0-unknown-7075aece3a~131~ubuntu21.04.1

Id: 2/2