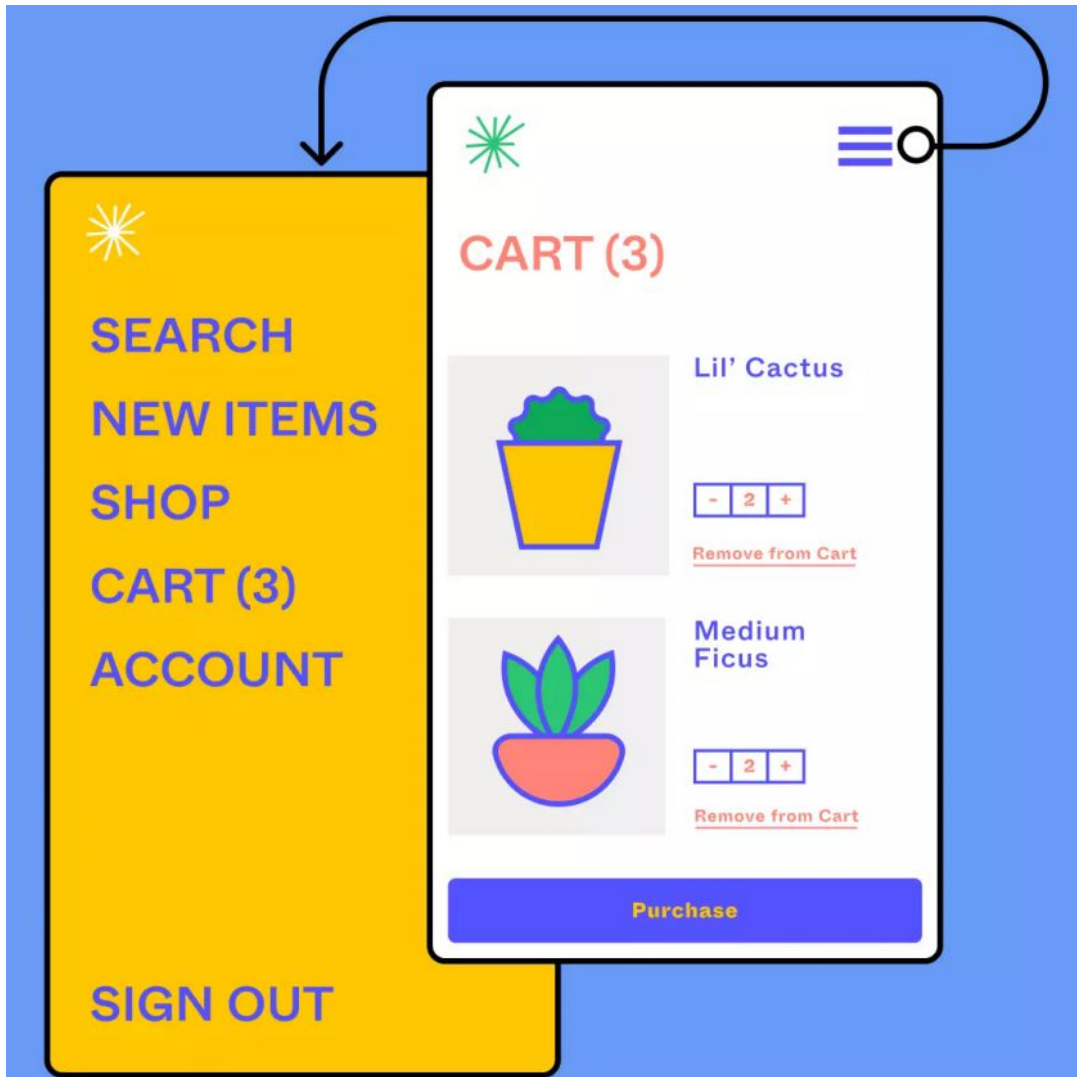


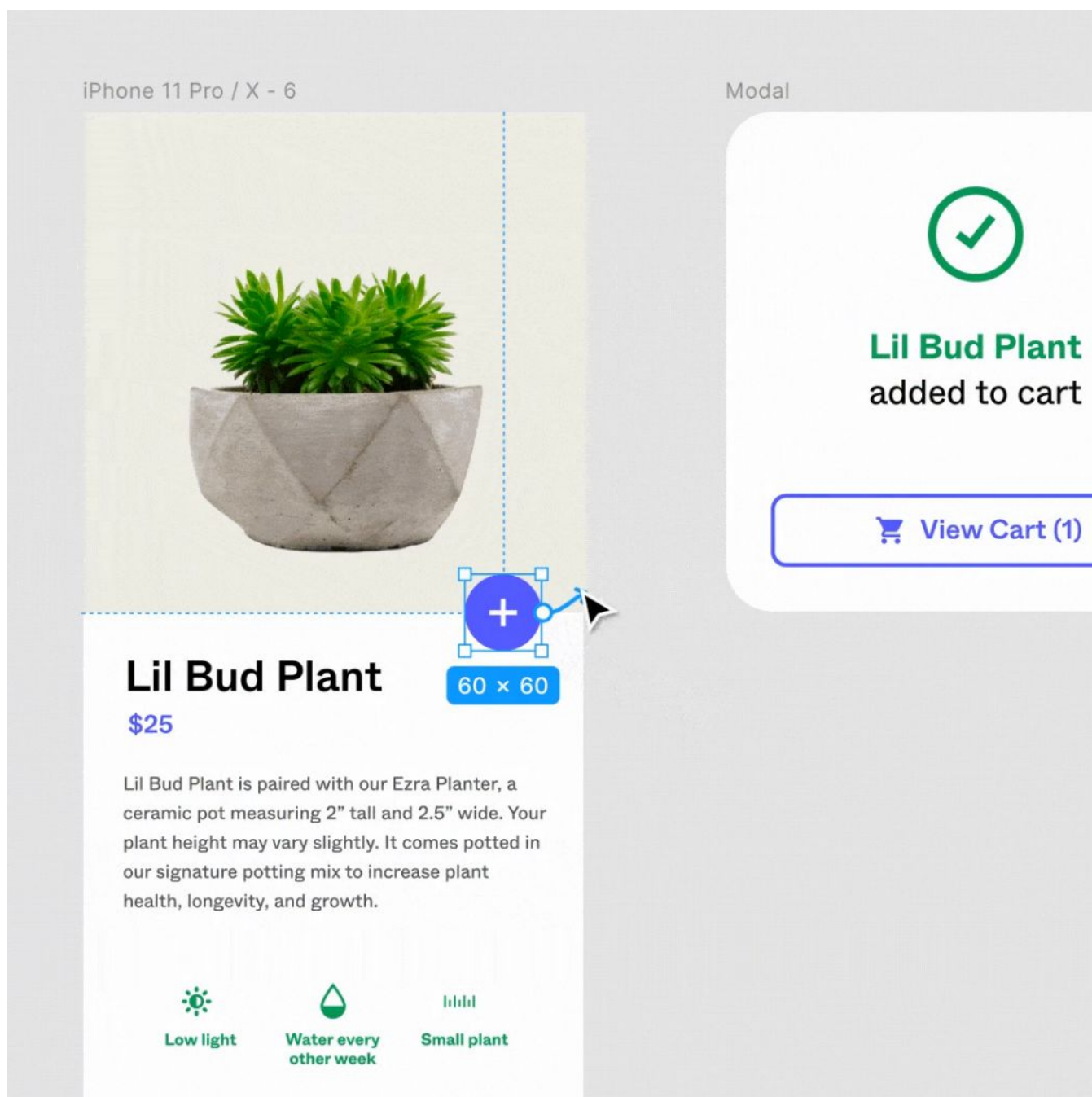
[Sign up](#)

Prototyping features

Prototype while you design, and vice versa

Bring your ideas to life in animated prototypes. Test concepts earlier and more often. Create a better blueprint for development.

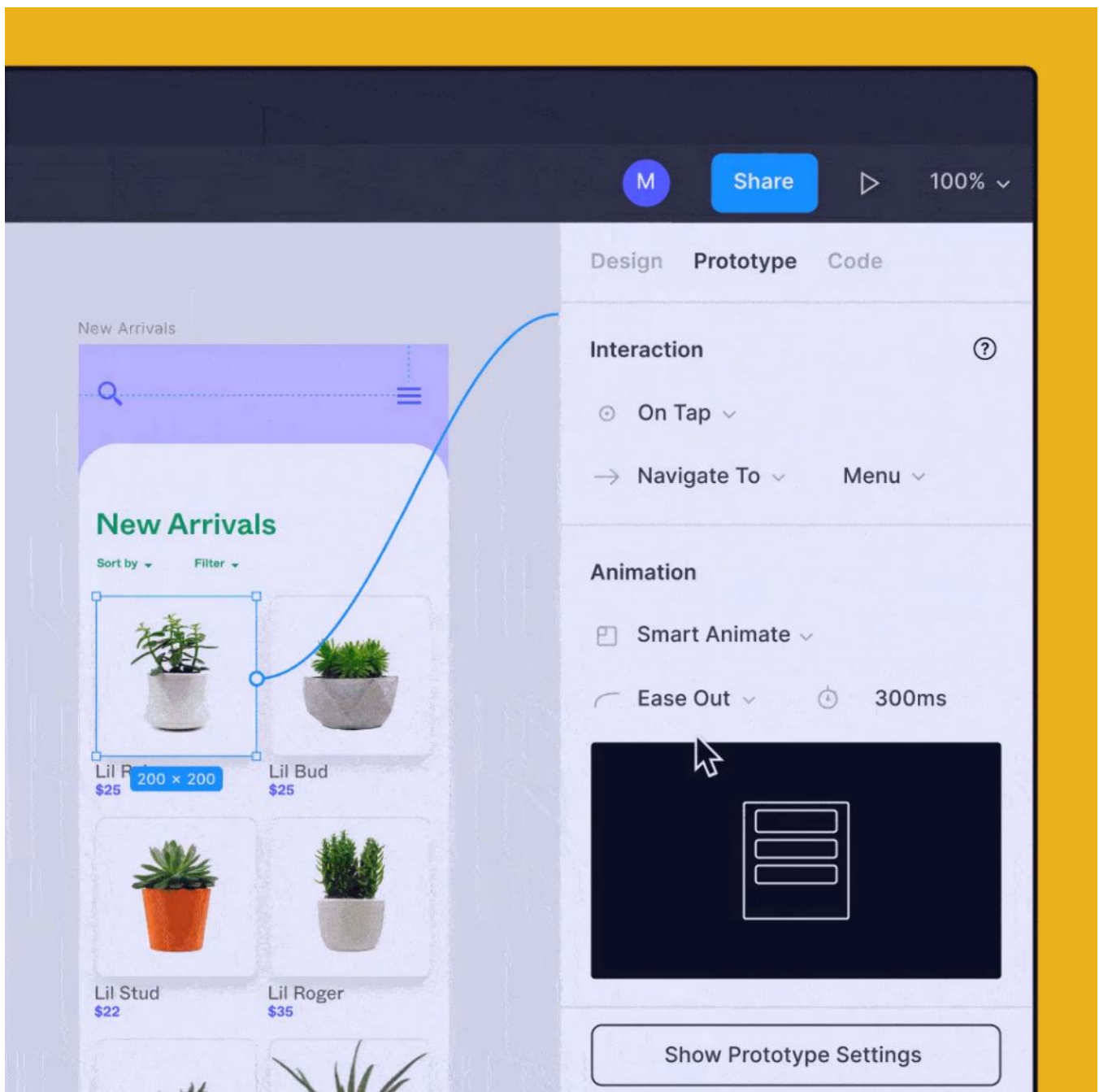
Get started



Create prototypes that feel like the real experience

Turn your static design files into an interactive experience—no coding required.

- **Intuitive build:** Simply connect UI elements and choose your interactions and animations.
- **Interactions:** Define subtle interactions, like on click, while hovering, while pressing a button, and more.
- **Mobile-optimized:** Details like device frames and momentum scrolling make your prototypes feel like the real experience.



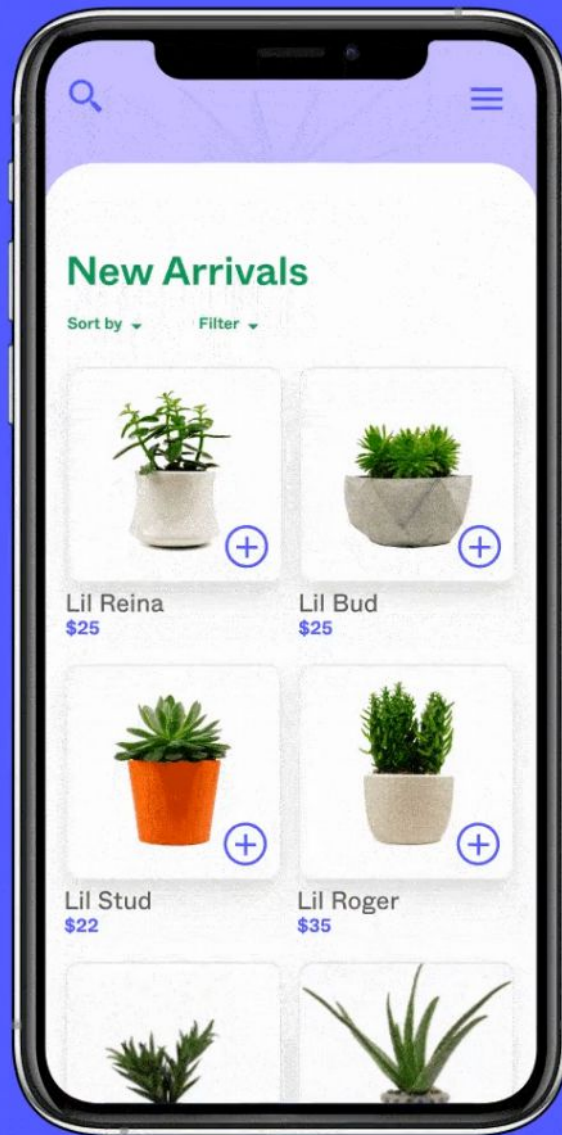
Show, don't tell your interaction vision

Take the guesswork out of development by spelling out the interaction details you envision.

- **Advanced transitions with Smart Animate:** Automagically animate similar objects and create detailed transitions.
- **Dynamic overlays:** Create multiple layers of interactive content overlays.
- **Animated GIFs:** Use GIFs to represent motion designs, video elements, and subtle animations.

“We run a really fast design process. We’re constantly building, testing, and iterating. Being able to pull together a prototype in Figma so quickly and easily is massive for us.”

Beth Horne, Senior User Researcher at Bulb



Do it all in one single tool

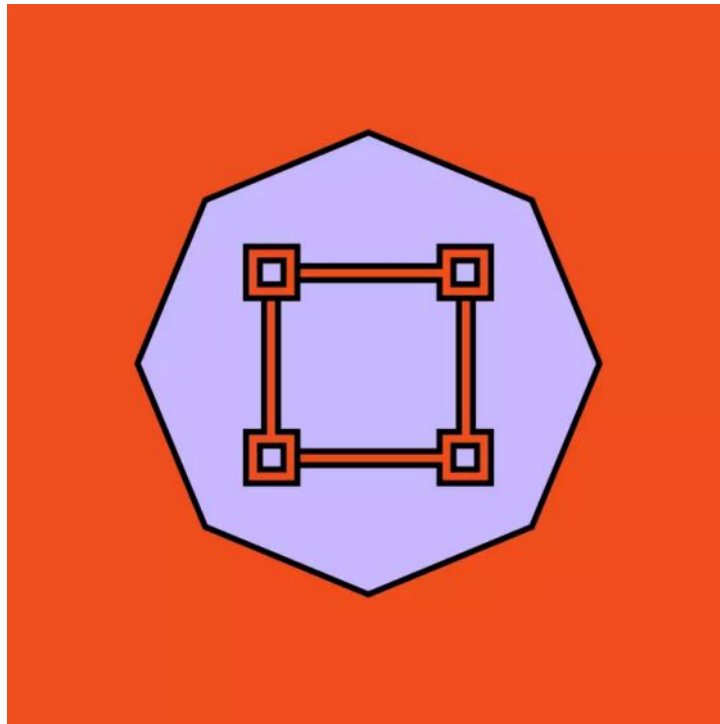
No more jumping between tools. Design, prototype, share, and collect feedback all in Figma.

- **All-in-one platform:** Toggle between your design file and live prototype. Design edits appear instantly in your prototype.
- **Shareable prototype:** Share a link to your prototype. View it anywhere with Internet.
- **Embedded commenting:** Comment in a prototype. They carry over into the design file—so nothing gets lost.

Other ways to use Figma prototypes


- * Observe a test subject in research sessions
- * Interact with live prototypes in Notion or Dropbox
- * Create presentation slides to pitch your work
- * Integrate with third-party prototyping tools

See how Figma can help you design from start to finish




Design

[Learn more](#)



Design Systems

[Learn more](#)



Collaboration

[Learn more](#)

Try Figma for free.



Sign up with Google

or

Email

Password

Create account

[Sign up with SAML SSO](#)

Already have an account? [Log in](#)

This site is protected by reCAPTCHA and the Google [Privacy Policy](#) and [Terms of Service](#) apply.

By clicking "Create account", I agree to Figma's [TOS](#) and [Privacy Policy](#).

Figma



Use Cases

UI design

UX design

Graphic design

Wireframing

Diagramming

Brainstorming

Explore

Design features

Prototyping features

Design systems features

Collaboration features

FigJam

Pricing

Templates

Remote design

Figma Organization

Students and educators

Customers

Security

Integrations

Contact

Resources

Blog

Best practices

Support

Developers

Learn design

Downloads

What's new

Releases

Careers

About us

Agency partners

Privacy

Status

Compare

Sketch

Adobe XD

Invision Studio

Framer

Design on Windows

Manage Cookies

