



PRACTICAL CLASSROOM ACTIVITIES

Instruction:

In this part of your Virtual Learning course, you will work with your teacher and your classmates in the classroom. It is very important that you follow the instructions given at the beginning of each exercise, and complete the tasks responsibly.

Likes and dislikes

Use the next chart in all activities

| LIKES  | DISLIKES  |
|---------------------------------------------------------------------------------------------------|--------------------------------------------------------------------------------------------------------|
| | |

1. Use the chart. And write all what you like about you. And tell it to your partners.

What do you like? www.youtube.com/watch?v=kFeprbOvLp8



PRACTICAL CLASSROOM ACTIVITIES

2. Talk with a friend about his /her likes and dislikes. Fill the Chart with the information, then, talk about him / her to the class.

3. Use the Chart. Make a group of three. Watch the next video and extract all what you like and dislike about it, then discuss it with your partners and professor.

What do you like? www.youtube.com/watch?v=VL5u4rwL1Lk

4. Use the Chart. Make a group of three. Watch the next video and extract all what you like and dislike about it, then discuss it with your partners and professor.

What do you like? www.youtube.com/watch?v=7KzYUSg6bVk

5. Use the Chart. Make a group of three. Watch the next video and extract all what you like and dislike about it, then discuss it with your partners and teacher.

What do you like? www.youtube.com/watch?v=1E7-5vnOz2U



PRACTICAL CLASSROOM ACTIVITIES

6. Use the Chart. Look at the picture and Write all what you like and dislike about this city. Discuss it with your partners and teacher.




Image 1. This City

7. Use the Chart. Make a group of three. Watch the next video and extract all what you like and dislike about it, then discuss it with your partners and professor.

What do you like? www.youtube.com/watch?v=WndiOrWjvNo

8. Use the Chart. Make a group of three. Watch the next video and extract all what you like and dislike about it, then discuss it with your partners and professor.

What do you like? www.youtube.com/watch?v=dE7HEAL5Qyw



PRACTICAL CLASSROOM ACTIVITIES

9. Use the chart. Write a list of all what you like about the life in the XXI century.
Then discuss it with your partners and professor.
10. Talk with two friends about their preferences. Take notes and share the information
with your partners and professor.



11. Watch the next video and talk about all those aspects you like and dislike about it.

What do you like? www.youtube.com/watch?v=j4S8LnHZuuE



PRACTICAL CLASSROOM ACTIVITIES

REFERENCES:

Ăn Hai Channel. (22/02/2014). *ARTIFICIAL INTELLIGENCE ROBOT ANIMATION - AFTER EFFECTS TEMPLATE*. [Video file]. p. 2. Available in:
<https://www.youtube.com/watch?v=7KzYUSg6bVk>

HiveesMR In House International Experience. (13/01/2014). *E-Learning, Education, and Internationalization*. [Video file]. p. 2. Available in:
<https://www.youtube.com/watch?v=VL5u4rwL1Lk>

Никита Марушкевич. (09/03/2012). *Motivational health life sport*. [Video file]. p.4. Available in: <https://www.youtube.com/watch?v=WndiOrWjvNo>

Mac Mave Studios. (27/08/2013). *Mave Robotics - Robot, Android & Cyborg Prototypes (3D Animation)*. [Video file]. p.3. Available in: <https://www.youtube.com/watch?v=IE7-5vnOz2U>

Net4trn. (21/06/2013). *When I Grow Up*. [Video file]. p.5. and p.9 Available in:
www.youtube.com/watch?v=j4S8LnHZuuE

Tanssivideot. (03/09/2013). *Why I dance - Inspirational video never give up*. [Video file]. p.4. Available in: www.youtube.com/watch?v=dE7HEAL5Qyw

Wifihemmings, Original by The Romantics. (11/03/2014). *What i like about you (Cover) - 5 Seconds of summer (Lyrics)*. [Video file]. p. 2. Available in:
<https://www.youtube.com/watch?v=kFeprbOvLp8>



PRACTICAL CLASSROOM ACTIVITIES

PICTURES

Www.Freepick.Es, (n.d.). *Image 1. This City*. p. 3. Ww.Freepick.Es,. *This City*. Retrieved from http://www.freepik.es/vector-gratis/paisaje-urbano-en-estilo-de-dibujos-animados_766761.htm [Accessed 14 Apr. 2015].

