

1.35M

Sum of TotalSale

1.27M

Sum of YearlyRevenue

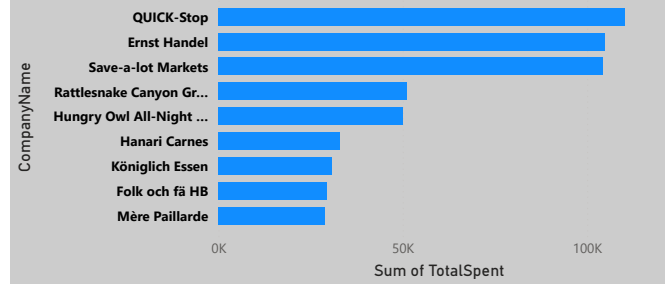
88.67K

Sum of Totaldiscount

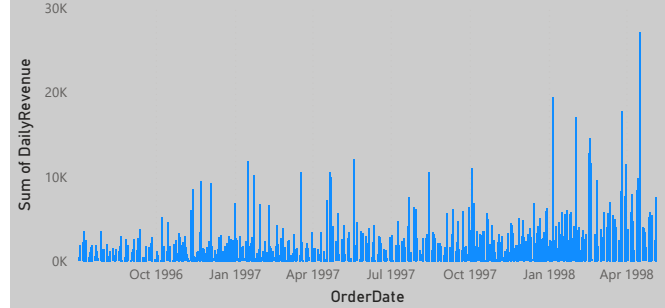
51K

Sum of TotalProductsale

Top Customers

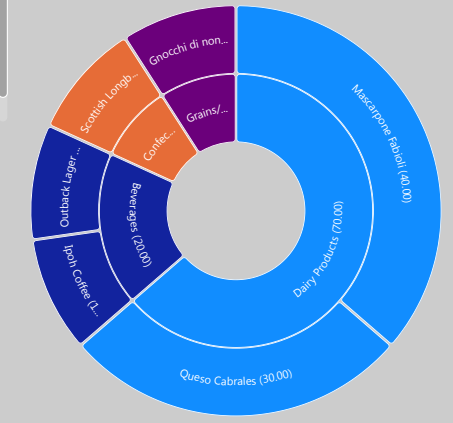


Total Revenue by OrderDate

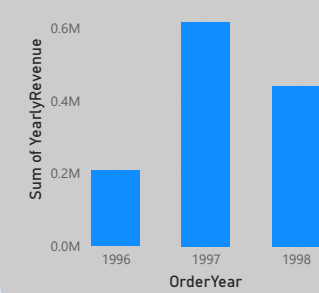


Unit Level VS Demand

CategoryName Dairy Products Beverages Confections Grains/Ce



Total Revenue by OrderYear



Sum of TotalSpent by Country

