






DAQ Pack Instructions

	<p>1. Insert SD card if not already inserted by DAQ team</p>
	<p>2. Flip switch to “on”; red & white LEDs should turn on momentarily</p>
	<p>3. When collection is complete, press black button to save data; red LED should turn off</p>
	<p>4. Wait for red light to turn off; white LED stays on</p>
	<p>5. Flip switch to “off”; both LEDs should turn off</p>

#rtfm