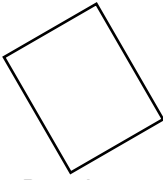




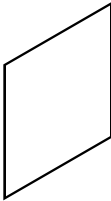
Rect1:  $w = 40$ ,  $h = 50$   
Pos  $x=100$ ,  $y=600$



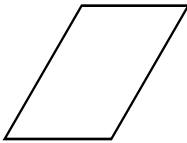
Rect2:  $w = 240$ ,  $h = 50$  Pos  $x=180$ ,  $y=600$



Rect3: Rotation = 30 Pos  $x=100$ ,  $y=500$



Rect4: Skews the X axis by an angle 30



Rect5: Skews the Y axis by an angle 30