



CY Sales  
**1.47M**

Filters applied: Order Date.autoCalendar.Year: 2021

CY Profit  
**186.9k**

Filters applied: Order Date.autoCalendar.Year: 2021

CY Discount  
**16%**

Filters applied: Order Date.autoCalendar.Year: 2021

CY Quantity  
**24.95k**

Filters applied: Order Date.autoCalendar.Year: 2021

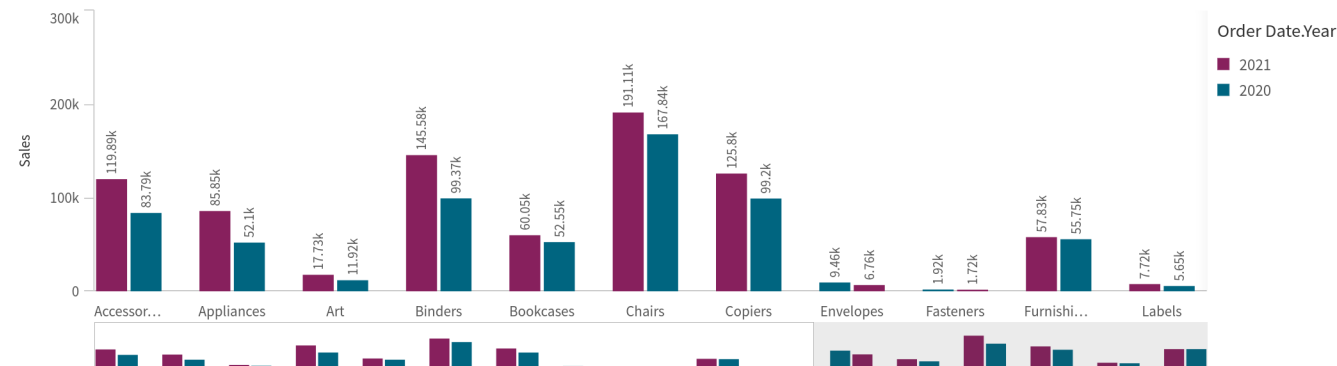
Region

Central  
East  
South  
West

Segment

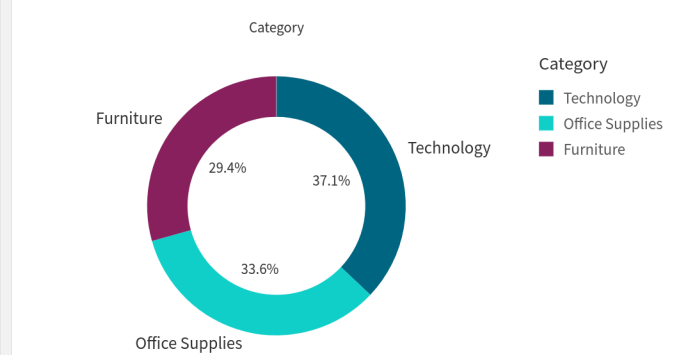
Consumer  
Corporate  
Home Office

CY vs PY Sub-category sales



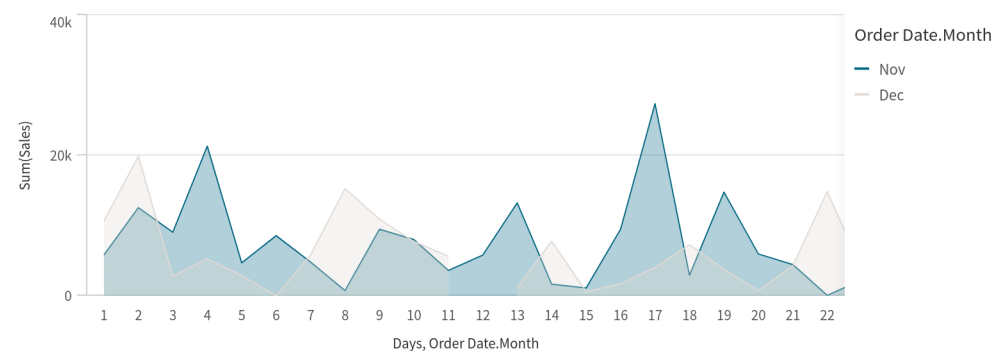
Filters applied: Order Date.autoCalendar.Year: 2021, 2020

CY Categorywise sales



Filters applied: Order Date.autoCalendar.Year: 2021

CM vs PM Sales Trend Comparison



Filters applied: Order Date.autoCalendar.Year: 2021 Order Date.autoCalendar.Month: Nov, Dec

Top 15 customers

Customer Name	Sales
Adrian Barton	28947.142
Becky Martin	23579.26
Christopher Conant	24258.144
Greg Tran	23640.24
Hunter Lopez	25746.596
Ken Lonsdale	28350.458
Raymond Buch	30234.678
Sanjit Chand	28284.668
Sanjit Engle	24418.876
Sean Miller	50086.1
Seth Vernon	22941.9
Tamara Chand	38104.436
Todd Sumrall	23783.502