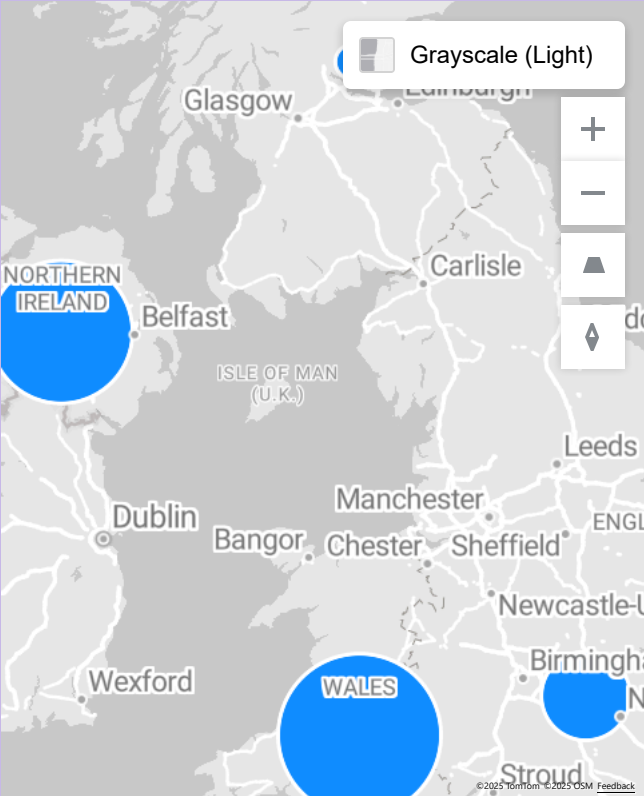


Healthcare Provider Dashboard

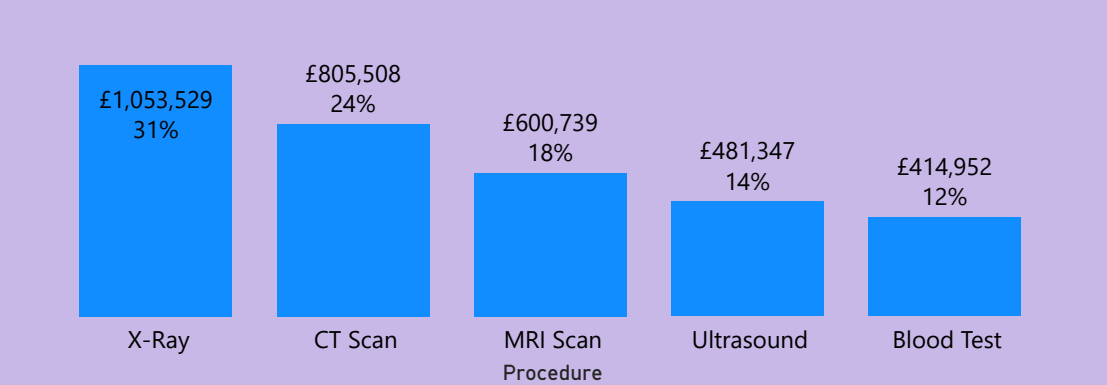
Billing Amount £3M	Medication Cost £546K	Treatment Cost £3M	Out-of-Pocket 1.13M	Room Charges 180K	Total Insurance £2.23M
Average Billing Amount per visit £674.86	Average Medication Cost £109.21	Average Treatment Cost £526.08	Average Out-of-Pocket £227.26	Average Room Charges £36.12	Average Insurance Coverage £456.04

Patients Location Switch

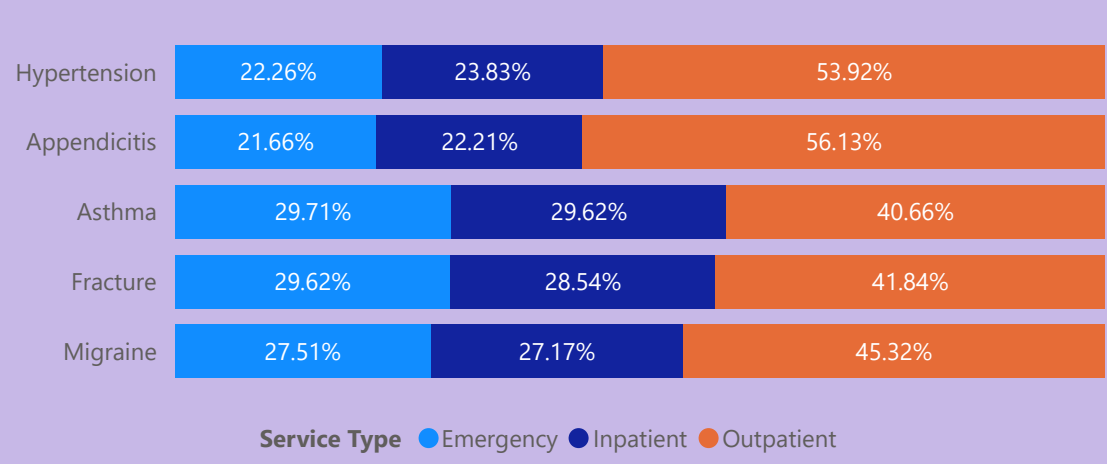
Total Billing Amount by State



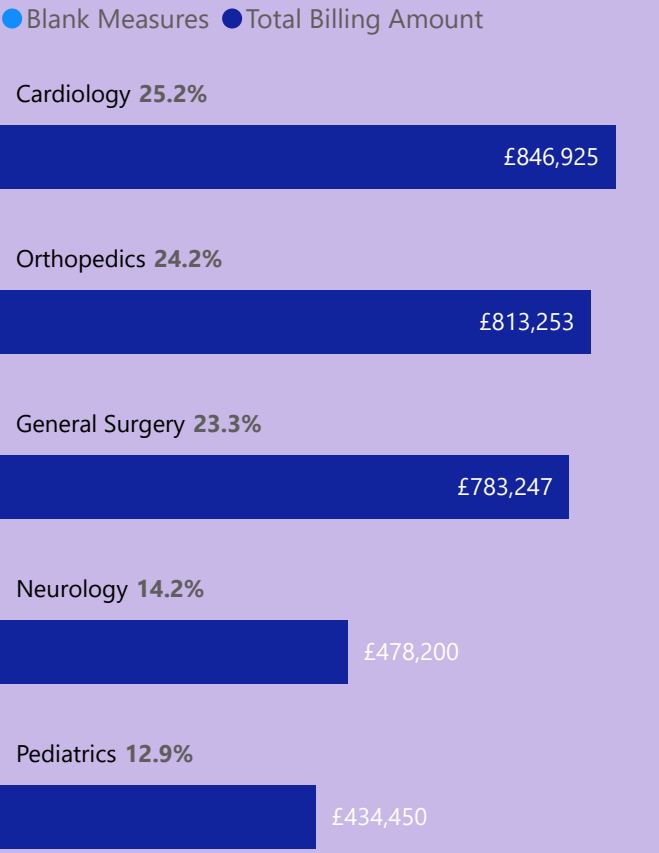
Total Billing Amount by Procedure



Total Billing Amount by Diagnosis and Service Type

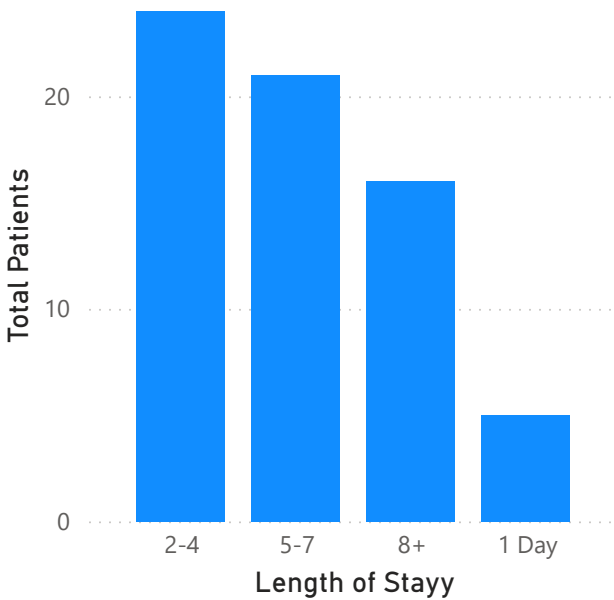


Blank Measures and Total Billing Amount by Department



PROVIDER INSIGHTS

Total Patients by Length of Stay



Dr. Emma Jones
Avg. Rating-4.93




Dr. Johnson Grek
Avg. Rating-5.19



Dr. Olu Abisola
Avg. Rating-5.58



Dr. Ravi Patel
Avg. Rating-4.08



Dr. Sade Kikiola
Avg. Rating-2.92

State ▼

☐ England

☒ Northern Ireland

☐ Scotland

☐ Wales

Emergency Visits

44.13%



Non Emergency Visits

56%



ChangeCalendar

- ☒ Month
- ☐ Weekday
- ☐ Qtr
- ☐ Year
- ☐ WeekType

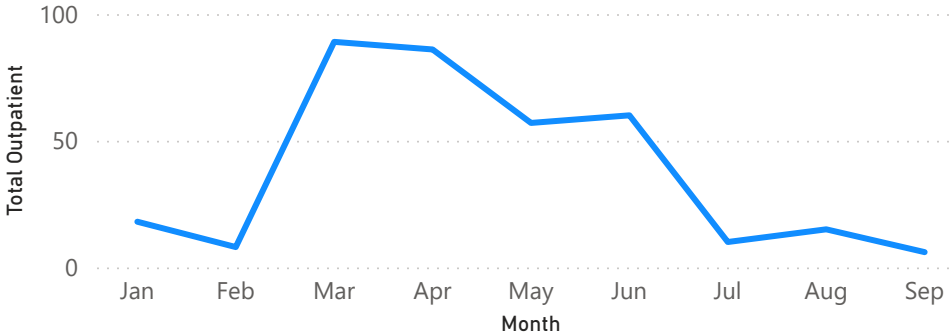
ChangeMeasureslinechart

Total Visits

Total Admitted

Total Outpatient

Total Outpatient by Month



Total Outpatient by Department and Visit Type

Visit Type ●Emergency ●Non Emergency

