

Total Orders

656,209

Total Users

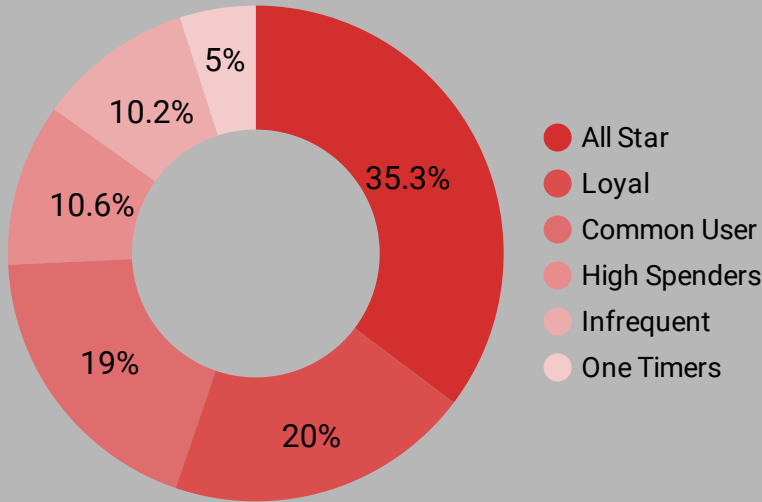
101,379

Orders per User

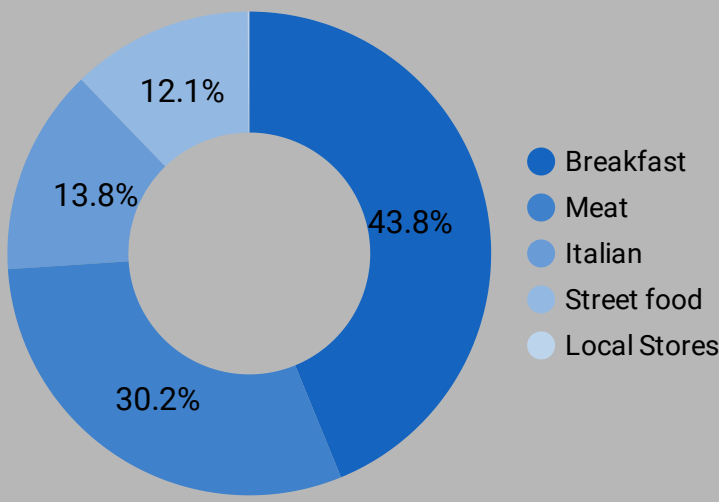
6.47

Select date range

Users per Class



Orders per Cuisine



Top Cuisines per Amount Spent

Cuisine	Average Amount Spent
Local Stores	18.94
Italian	15.05
Street food	14.09
Meat	11.37
Breakfast	5.82

Top Cities per Amount Spent

city	Average Amount Spent
Αράχωβα	18.64
Ηγουμενίτσα	15.72
Ζάκυνθος	14.51
Ραφήνα	12.51
Ρόδος	11.74

Total Revenue

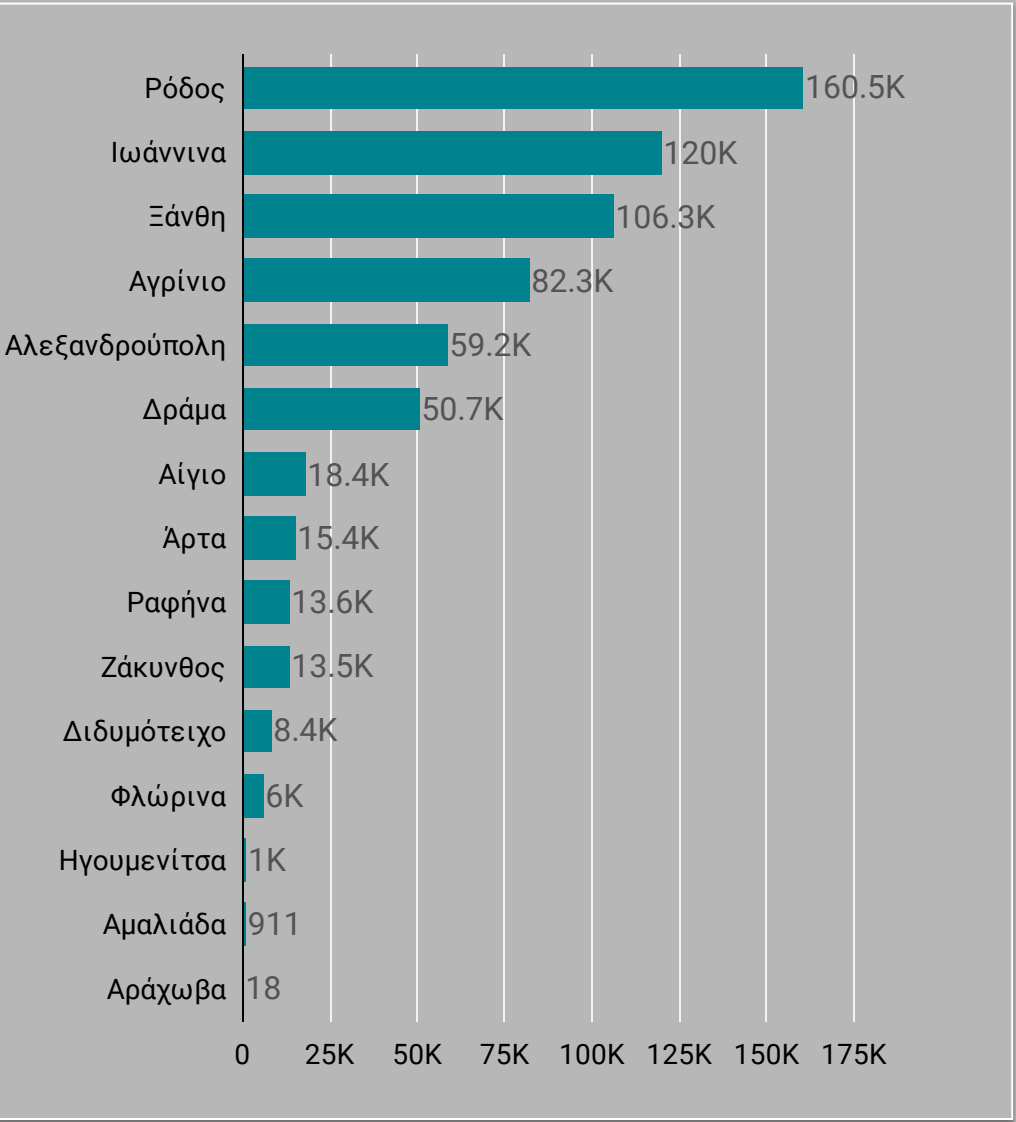
6.4M

Cuisine

Payment Method

Device Used

Orders per City



Select date range

Cuisine

Payment Method

Device Used

Total Orders

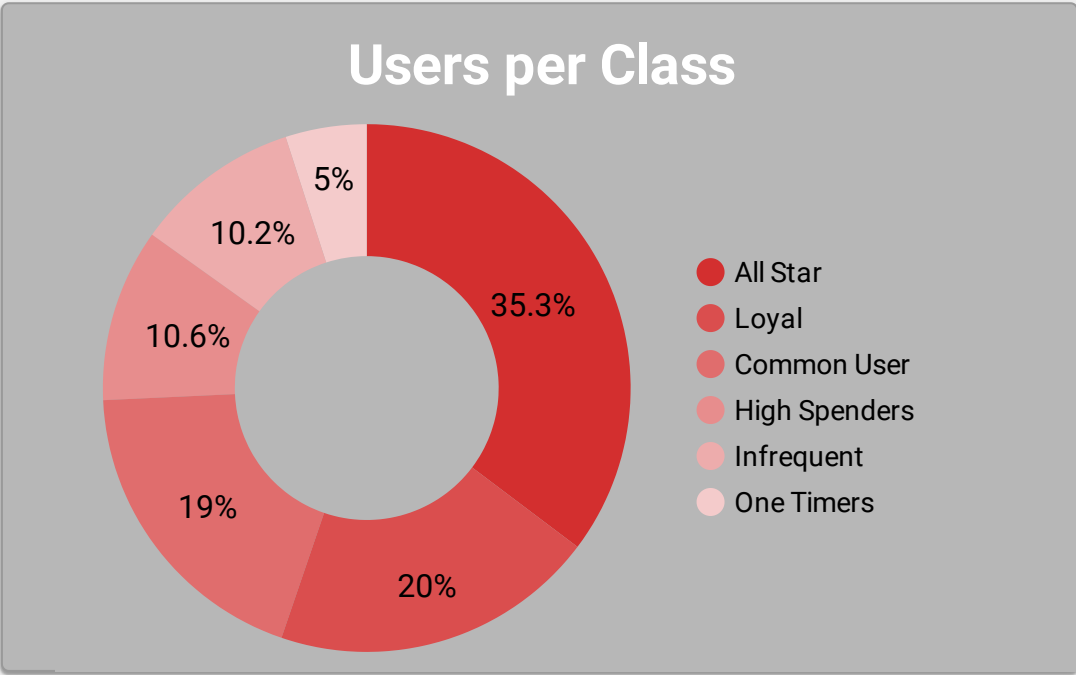
656,209

Total Users

101,379

Orders per User

6.47



User	Class	Total Orders
337019391660	All Star	218
219629422740	All Star	195
146245166445	All Star	178
312448387188	All Star	159
319615965207	All Star	154
160924605324	All Star	153
208079063346	All Star	145
270897937800	All Star	144
683155356723	All Star	130
644576918286	All Star	128
234427245234	All Star	127
357810400836	All Star	127

1 - 100 / 128779

User	Class	Average Paid
487720051602	All Star	2,949.15
25456876179	All Star	2,215.6
349408657458	All Star	2,002.9
519527594166	All Star	1,698.99
219629422740	All Star	1,629.09
160924605324	All Star	1,559.95
15306548586	All Star	1,487.51
222810384006	All Star	1,478.88
207955375110	All Star	1,375.76
312448387188	All Star	1,365.5
756106833573	All Star	1,354.3

1 - 100 / 128779