

Filters

Property_name

All

City

All

Booking Status

All

Month

All

Quater

All

Select
all

W 19

W 20

W 21

W 22

W 23

W 24

W 25



AtliQ Hospitality Dashboard

Revenue

1.70877bn

DSRN

2.52800K

ADR

12.69612K

Occupancy

57.9%

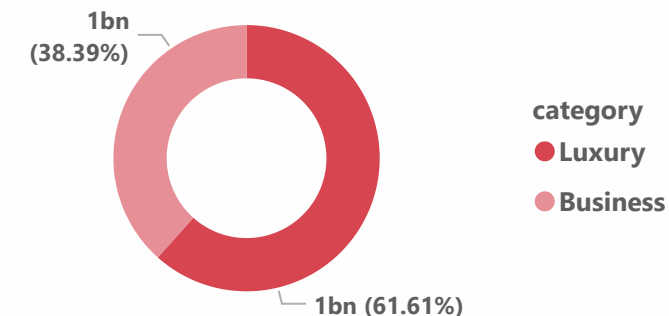
RevPar

7.34715K

Realization

70.1%

Revenue by category



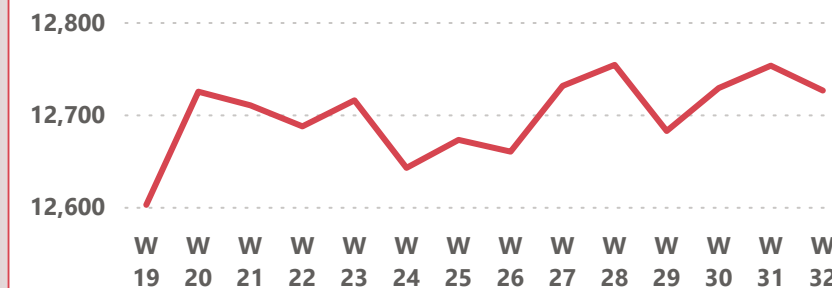
Property By Key Metrics

property_id	property_name	city	Average Rating	Occupancy %	Cancellation %	Revenue
16559	Atliq Exotica	Mumbai	4.32	65.9%	24.6%	118448418
17563	Atliq Palace	Mumbai	4.29	66.2%	24.4%	101511080
17559	Atliq Exotica	Mumbai	4.32	66.1%	24.0%	93996570
16563	Atliq Palace	Delhi	4.27	66.4%	25.3%	89135998
17560	Atliq City	Mumbai	3.04	53.1%	25.1%	87996216
19562	Atliq Bay	Bangalore	4.28	65.8%	24.3%	82443540
19560	Atliq City	Bangalore	4.28	65.6%	26.4%	81876345
17558	Atliq Grands	Mumbai	3.05	53.7%	25.7%	74730742
17561	Atliq Blu	Mumbai	4.30	66.3%	24.5%	73918312
19561	Atliq Blu	Bangalore	3.08	53.3%	24.7%	72963360
18562	Atliq Bay	Hyderabad	4.30	65.9%	24.7%	69255910
19563	Atliq Palace	Bangalore	3.02	53.5%	25.3%	68596005
17564	Atliq Seasons	Mumbai	2.29	44.6%	24.8%	66125495
18560	Atliq City	Hyderabad	4.26	66.2%	24.0%	61007200
19559	Atliq Exotica	Bangalore	3.05	53.8%	24.5%	60023460
16561	Atliq Blu	Delhi	4.28	65.8%	25.5%	57933400
16562	Atliq Bay	Delhi	3.07	53.5%	25.3%	56437570
Total			3.62	57.9%	24.8%	1708771229

Realisation % by booking_platform



ADR by week no



Filters

Property_name

All

City

All

Month

All

Booking_status

All

Quarter

All

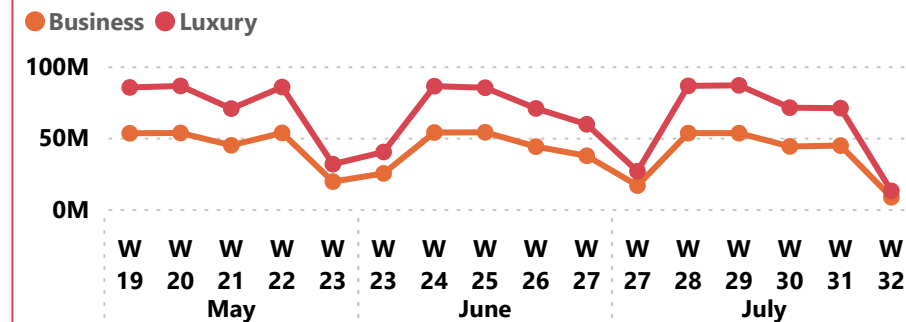
Property By Key Metrics

property_id	property_name	city	Average Rating	Occupancy %	Cancellation %	Revenue
16559	Atliq Exotica	Mumbai	4.32	65.9%	24.6%	118448418
17559	Atliq Exotica	Mumbai	4.32	66.1%	24.0%	93996570
18562	Atliq Bay	Hyderabad	4.30	65.9%	24.7%	69255910
17561	Atliq Blu	Mumbai	4.30	66.3%	24.5%	73918312
17563	Atliq Palace	Mumbai	4.29	66.2%	24.4%	101511080
19560	Atliq City	Bangalore	4.28	65.6%	26.4%	81876345
19562	Atliq Bay	Bangalore	4.28	65.8%	24.3%	82443540
16561	Atliq Blu	Delhi	4.28	65.8%	25.5%	57933400
16563	Atliq Palace	Delhi	4.27	66.4%	25.3%	89135998
18560	Atliq City	Hyderabad	4.26	66.2%	24.0%	61007200
16558	Atliq Grands	Delhi	4.25	65.9%	25.1%	36061172
18561	Atliq Blu	Hyderabad	4.25	65.6%	24.2%	56040450
19561	Atliq Blu	Bangalore	3.08	53.3%	24.7%	72963360
18563	Atliq Palace	Hyderabad	3.07	53.0%	26.0%	44838780
18558	Atliq Grands	Hyderabad	3.07	53.5%	25.0%	46246510
16562	Atliq Bay	Delhi	3.07	53.5%	25.3%	56437570
17558	Atliq Grands	Mumbai	3.05	53.7%	25.7%	74730742
19559	Atliq Exotica	Bangalore	3.05	53.8%	24.5%	60023460
17560	Atliq City	Mumbai	3.04	53.1%	25.1%	87996216
19563	Atliq Palace	Bangalore	3.02	53.5%	25.3%	68596005
16560	Atliq City	Delhi	3.01	53.7%	24.1%	54932178
17562	Atliq Bay	Mumbai	2.36	44.8%	25.4%	51914158
19558	Atliq Grands	Bangalore	2.36	44.4%	24.5%	54494340
18559	Atliq Exotica	Hyderabad	2.33	44.6%	24.4%	47844020
17564	Atliq Seasons	Mumbai	2.29	44.6%	24.8%	66125495

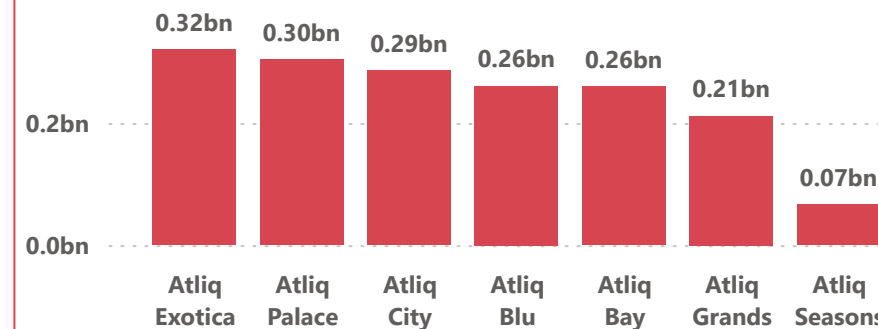


AtliQ Hospitality Dashboard

Revenue by Month, week no and category



Revenue by property_name



Filters

Property_name

All

City

All

Month

All

Booking_status

All

Quarter

All

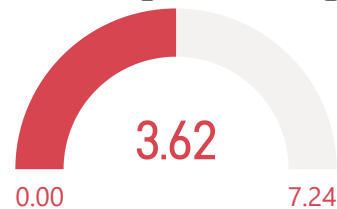
Revenue

1.70877bn

Occupancy %


57.9%

Average Rating



AtliQ Hospitality Dashboard

Occupancy % by day type



57.9%

Revenue on Weekdays

1.71bn

Revenue on Weekends

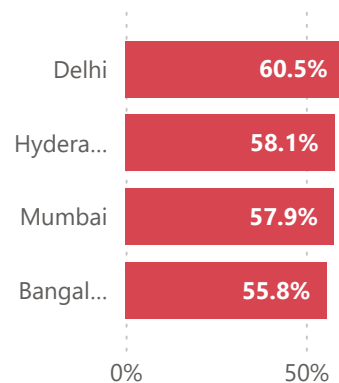
2bn

Booking % by day type

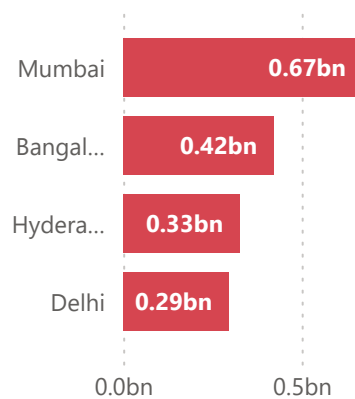


134.59K

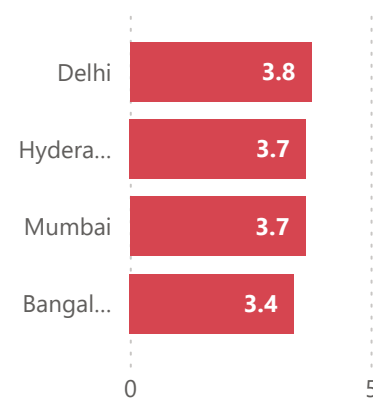
Occupancy % by city



Revenue by city



Average Rating by city



Average Rating and Occupancy % by week no and Month

