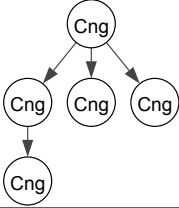
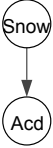
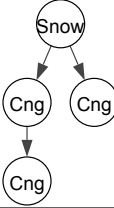
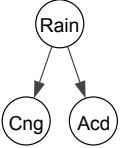
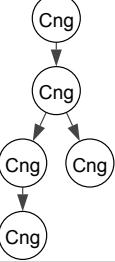
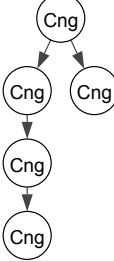
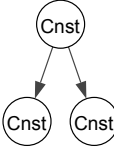

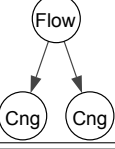


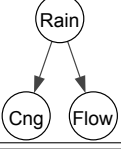
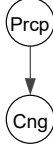
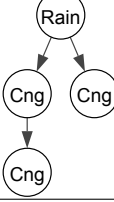

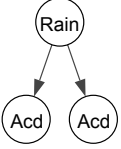
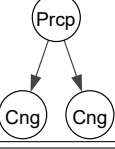

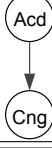
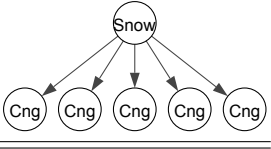
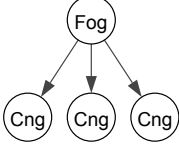
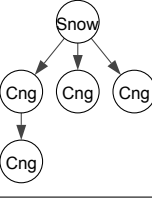

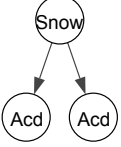
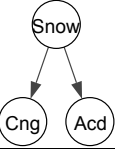
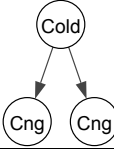
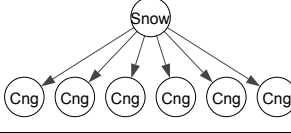
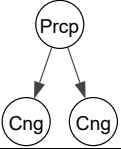




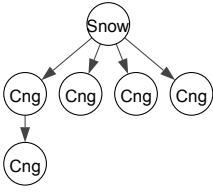
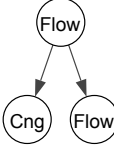
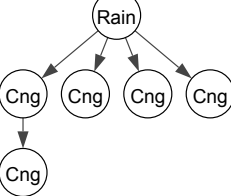
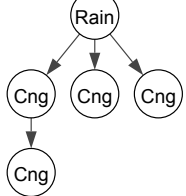


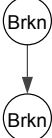
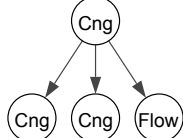
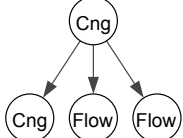
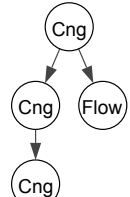
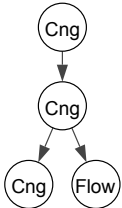
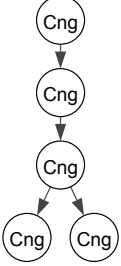
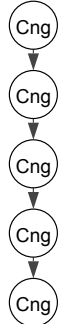
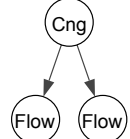

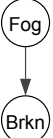
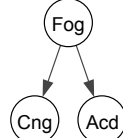
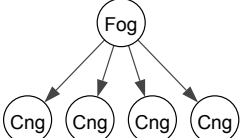

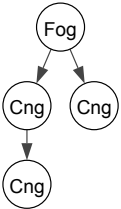
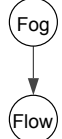
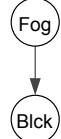

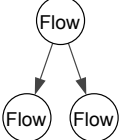
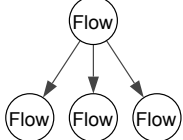

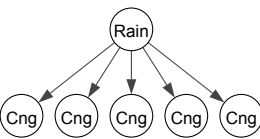
List of All Short-term Propagation Patterns, described in the following paper:

- Moosavi, Sobhan, Mohammad Hossein Samavatian, Arnab Nandi, Srinivasan Parthasarathy, and Rajiv Ramnath. "Short and Long-term Pattern Discovery Over Large-Scale Geo-Spatiotemporal Data", Proceedings of the 25th ACM SIGKDD International Conference on Knowledge Discovery & Data Mining. ACM, 2019.

Here, Cng, Cnst, Flow, Acd, Cold, Strm, Prcp, Evnt, Blck, and Brkn stand for congestion, construction, flow-incident, accident, severe-cold, storm, precipitation, event, lane-blocked, and broken-vehicle, respectively. Check the referenced paper to learn more about these labels.

Pattern: 1 #States: 49 Avg. Sup: 52%		Pattern: 2 #States: 49 Avg. Sup: 23%		Pattern: 3 #States: 48 Avg. Sup: 26%		Pattern: 4 #States: 47 Avg. Sup: 21%	
Pattern: 5 #States: 37 Avg. Sup: 32%		Pattern: 6 #States: 31 Avg. Sup: 24%		Pattern: 7 #States: 30 Avg. Sup: 24%		Pattern: 8 #States: 27 Avg. Sup: 16%	
Pattern: 9 #States: 26 Avg. Sup: 10%		Pattern: 10 #States: 26 Avg. Sup: 16%		Pattern: 11 #States: 23 Avg. Sup: 15%		Pattern: 12 #States: 23 Avg. Sup: 19%	
Pattern: 13 #States: 20 Avg. Sup: 21%		Pattern: 14 #States: 19 Avg. Sup: 11%		Pattern: 15 #States: 17 Avg. Sup: 12%		Pattern: 16 #States: 15 Avg. Sup: 14%	
Pattern: 17 #States: 15 Avg. Sup: 11%		Pattern: 18 #States: 10 Avg. Sup: 5%		Pattern: 19 #States: 10 Avg. Sup: 15%		Pattern: 20 #States: 9 Avg. Sup: 22%	
Pattern: 21 #States: 8 Avg. Sup: 6%		Pattern: 22 #States: 8 Avg. Sup: 27%		Pattern: 23 #States: 7 Avg. Sup: 5%		Pattern: 24 #States: 7 Avg. Sup: 22%	
Pattern: 25 #States: 6 Avg. Sup: 22%		Pattern: 26 #States: 6 Avg. Sup: 14%		Pattern: 27 #States: 5 Avg. Sup: 5%		Pattern: 28 #States: 5 Avg. Sup: 5%	
Pattern: 29 #States: 5 Avg. Sup: 7%		Pattern: 30 #States: 5 Avg. Sup: 5%		Pattern: 31 #States: 5 Avg. Sup: 8%		Pattern: 32 #States: 5 Avg. Sup: 7%	

Pattern: 33 #States: 5 Avg. Sup: 8% 	Pattern: 34 #States: 4 Avg. Sup: 18% 	Pattern: 35 #States: 4 Avg. Sup: 22% 	Pattern: 36 #States: 4 Avg. Sup: 5% 
Pattern: 37 #States: 4 Avg. Sup: 6% 	Pattern: 38 #States: 3 Avg. Sup: 5% 	Pattern: 39 #States: 3 Avg. Sup: 19% 	Pattern: 40 #States: 3 Avg. Sup: 5% 
Pattern: 41 #States: 3 Avg. Sup: 5% 	Pattern: 42 #States: 3 Avg. Sup: 12% 	Pattern: 43 #States: 3 Avg. Sup: 39% 	Pattern: 44 #States: 3 Avg. Sup: 5% 
Pattern: 45 #States: 3 Avg. Sup: 21% 	Pattern: 46 #States: 3 Avg. Sup: 5% 	Pattern: 47 #States: 3 Avg. Sup: 5% 	Pattern: 48 #States: 2 Avg. Sup: 12% 
Pattern: 49 #States: 2 Avg. Sup: 5% 	Pattern: 50 #States: 2 Avg. Sup: 12% 	Pattern: 51 #States: 2 Avg. Sup: 7% 	Pattern: 52 #States: 2 Avg. Sup: 20% 
Pattern: 53 #States: 2 Avg. Sup: 15% 	Pattern: 54 #States: 2 Avg. Sup: 20% 	Pattern: 55 #States: 2 Avg. Sup: 24% 	Pattern: 56 #States: 1 Avg. Sup: 14% 
Pattern: 57 #States: 1 Avg. Sup: 9% 	Pattern: 58 #States: 1 Avg. Sup: 18% 	Pattern: 59 #States: 1 Avg. Sup: 19% 	Pattern: 60 #States: 1 Avg. Sup: 5% 
Pattern: 61 #States: 1 Avg. Sup: 24% 	Pattern: 62 #States: 1 Avg. Sup: 35% 	Pattern: 63 #States: 1 Avg. Sup: 24% 	Pattern: 64 #States: 1 Avg. Sup: 24% 
Pattern: 65 #States: 1 Avg. Sup: 19% 	Pattern: 66 #States: 1 Avg. Sup: 10% 	Pattern: 67 #States: 1 Avg. Sup: 5% 	Pattern: 68 #States: 1 Avg. Sup: 5% 

Pattern: 69 #States: 1 Avg. Sup: 5%		Pattern: 70 #States: 1 Avg. Sup: 8%		Pattern: 71 #States: 1 Avg. Sup: 10%		Pattern: 72 #States: 1 Avg. Sup: 5%	
Pattern: 73 #States: 1 Avg. Sup: 5%		Pattern: 74 #States: 1 Avg. Sup: 5%		Pattern: 75 #States: 1 Avg. Sup: 5%		Pattern: 76 #States: 1 Avg. Sup: 12%	
Pattern: 77 #States: 1 Avg. Sup: 8%		Pattern: 78 #States: 1 Avg. Sup: 7%		Pattern: 79 #States: 1 Avg. Sup: 6%		Pattern: 80 #States: 1 Avg. Sup: 5%	
Pattern: 81 #States: 1 Avg. Sup: 5%		Pattern: 82 #States: 1 Avg. Sup: 5%		Pattern: 83 #States: 1 Avg. Sup: 5%		Pattern: 84 #States: 1 Avg. Sup: 16%	
Pattern: 85 #States: 1 Avg. Sup: 5%		Pattern: 86 #States: 1 Avg. Sup: 15%		Pattern: 87 #States: 1 Avg. Sup: 15%		Pattern: 88 #States: 1 Avg. Sup: 16%	
Pattern: 89 #States: 1 Avg. Sup: 5%		Pattern: 90 #States: 1 Avg. Sup: 32%	