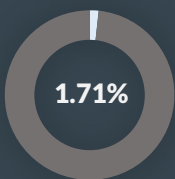


# ROAD ACCIDENT DASHBOARD

Total Casualties **417883**

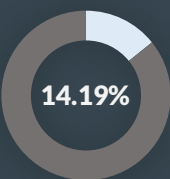
Fatal Casualties

7135



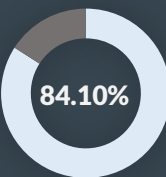
Serious Casualties

59312



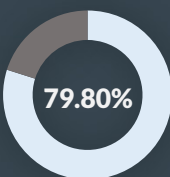
Slight Casualties

351436



Casualties by Car

333485



## Vehicle-Specific Casualty



333485



12798



33472



33672

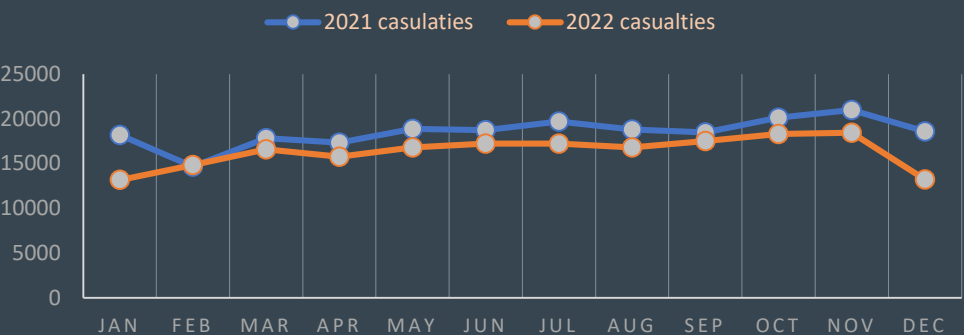


1032

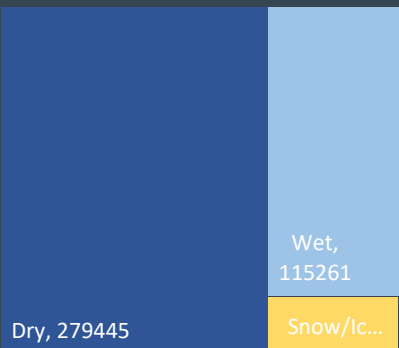
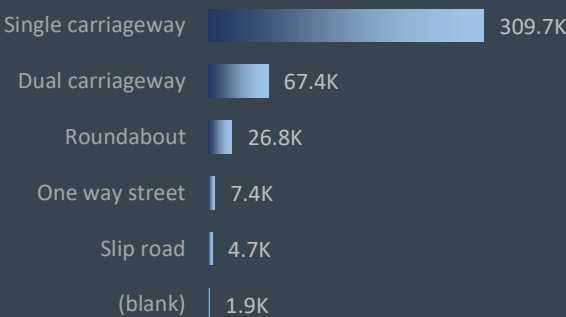


3424

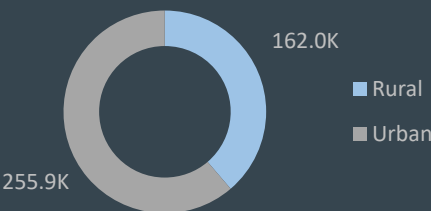
## Casualty Trend: Current vs. Previous Year



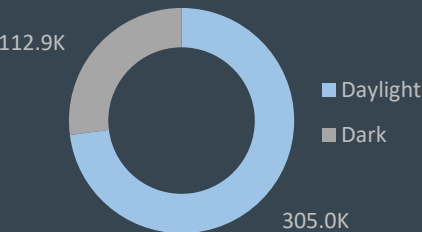
## Road Type Casualties



## Area-Specific Casualties



## Light Condition Casualties



## Filter


### Accident Date

All Periods

MONTHS ▼

2021

JAN FEB MAR APR MAY



### Urban\_or\_Rural\_Area

Rural

Urban