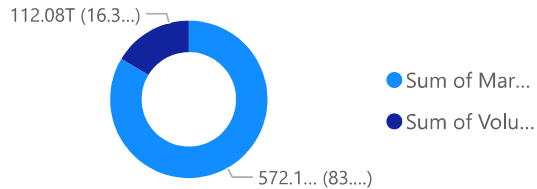


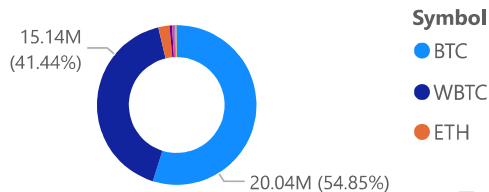
# Analysis of Crypto Currency Growth in last 5 Year

Year, Quart...	Symbol	Sum of Volume
2013	AAVE	138,144,069,789.91
2014	ADA	1,227,556,776,052.64
2015	ATOM	250,408,376,213.46
2016	BNB	904,105,760,315.68
2017	BTC	32,620,845,008,556.73
2018	CRO	46,784,388,648.22
2019	DOGE	1,194,064,586,698.11
2020	DOT	642,082,255,995.82
2021	EOS	2,768,403,788,337.54
	ETH	15,243,245,057,259.63
	LINK	958,919,701,881.10
	Total	112,081,887,769,518.90

Sum of Marketcap and Sum of Volume



Sum of Open by Symbol

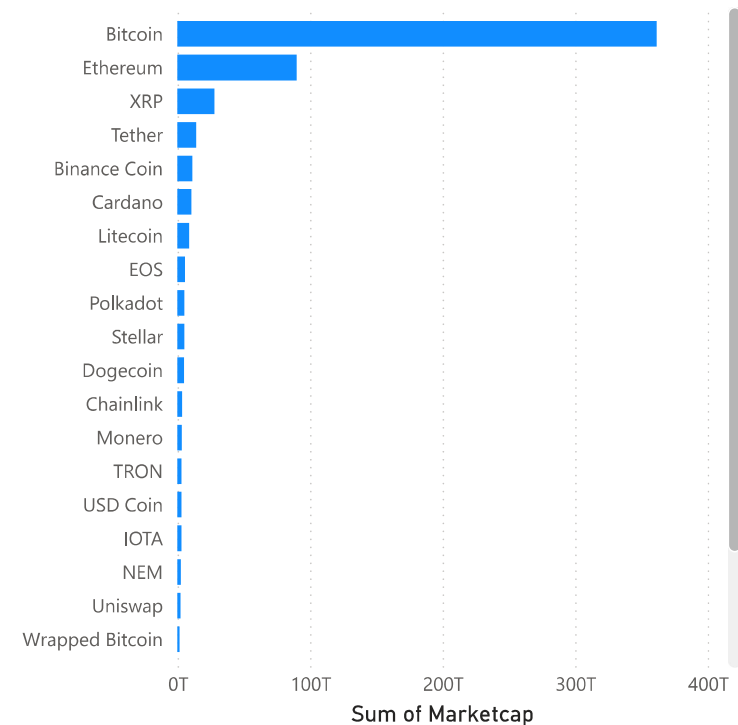


37.68M 35.34M  
Sum of High Sum of Low

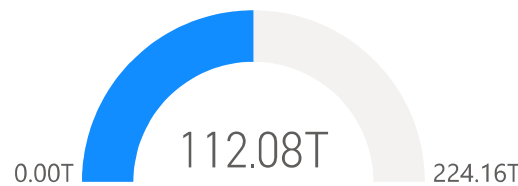
36.60M 36.54M  
Sum of Close Sum of Open

572.15T 112.08T  
Sum of Marketcap Sum of Volume

Sum of Marketcap by Name



Sum of Volume



Sum of Marketcap

