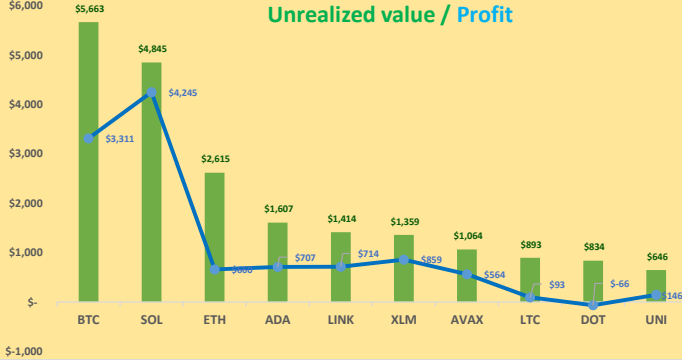
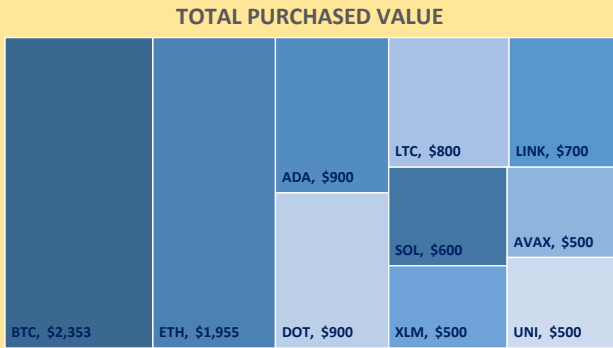
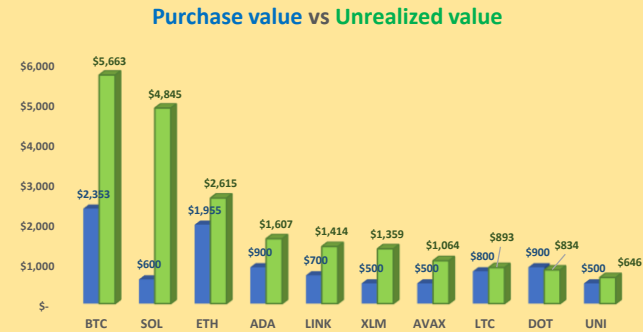
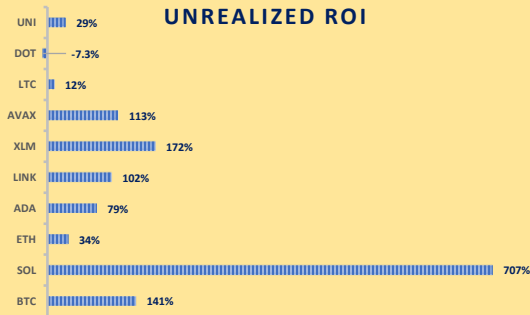


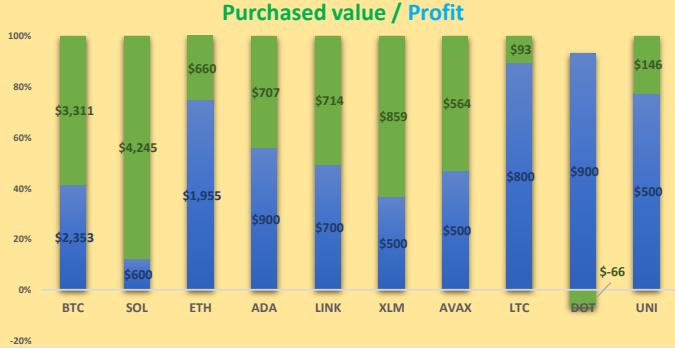
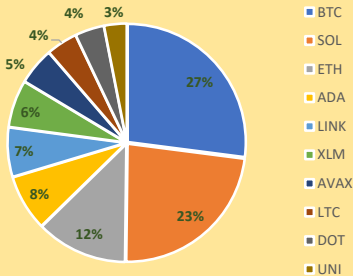
Cryptocurrency Portfolio Dashboard

| Coin | Holding | Current value | DCA value | Purchased value | Unrealized Value | Unrealized Profit/Loss | ROI | Allocation |
|------|---------|----------------|-----------|-----------------|------------------|------------------------|-------|------------|
| BTC | 0.05375 | \$ 1,05,360.89 | \$ 43,769 | \$ 2,353 | \$ 5,663 | \$ 3,311 | 141% | 27% |
| SOL | 30 | \$ 161.51 | \$ 20 | \$ 600 | \$ 4,845 | \$ 4,245 | 707% | 23% |
| ETH | 1 | \$ 2,615.15 | \$ 1,955 | \$ 1,955 | \$ 2,615 | \$ 660 | 34% | 12% |
| ADA | 2314 | \$ 0.69 | \$ 0 | \$ 900 | \$ 1,607 | \$ 707 | 79% | 8% |
| LINK | 100 | \$ 14.14 | \$ 7 | \$ 700 | \$ 1,414 | \$ 714 | 102% | 7% |
| XLM | 5000 | \$ 0.27 | \$ 0 | \$ 500 | \$ 1,359 | \$ 859 | 172% | 6% |
| AVAX | 50 | \$ 21.27 | \$ 10 | \$ 500 | \$ 1,064 | \$ 564 | 113% | 5% |
| LTC | 10 | \$ 89.29 | \$ 80 | \$ 800 | \$ 893 | \$ 93 | 12% | 4% |
| DOT | 200 | \$ 4.17 | \$ 5 | \$ 900 | \$ 834 | \$ -66 | -7.3% | 4% |
| UNI | 100 | \$ 6.46 | \$ 5 | \$ 500 | \$ 646 | \$ 146 | 29% | 3% |

| INVESTED | UNREALIZED | REALIZED | ENCASHED | ROI |
|-----------|------------|----------|----------|------|
| \$ 10,517 | \$ 11,232 | \$ 550 | \$ 196 | 199% |



Unrealized Allocation



Best Performance Solana

Worst Performance Polkadot