



Versão 01

Dashboard - Análise de Dados de E-Commerce com Power BI e Google Analytics

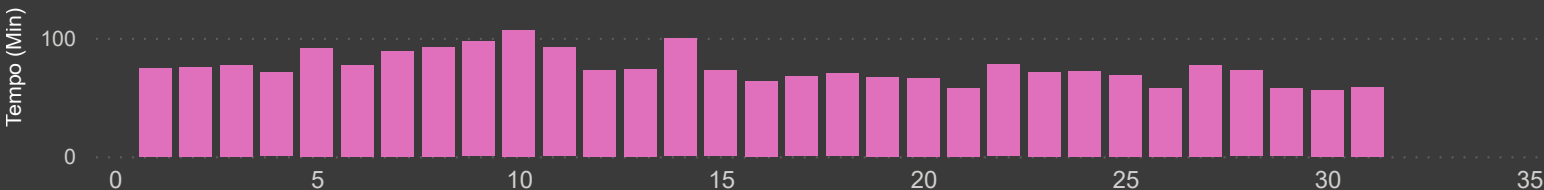
Gisele Fernandes Rodrigues
Economist | BD | Data Scientist |
Data Analyst | Power BI | Python

gisrodri@icloud.com

País

Selecionar tudo	Afghanistan	Albania	Algeria	Angola	Argentina	Armenia	Aruba	Australia	Austria	Azerbaijan	>
-----------------	-------------	---------	---------	--------	-----------	---------	-------	-----------	---------	------------	---

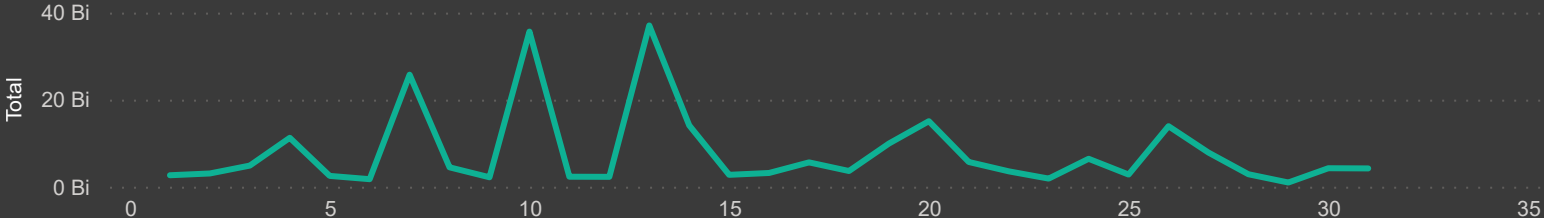
Tempo Médio no Site por Dia



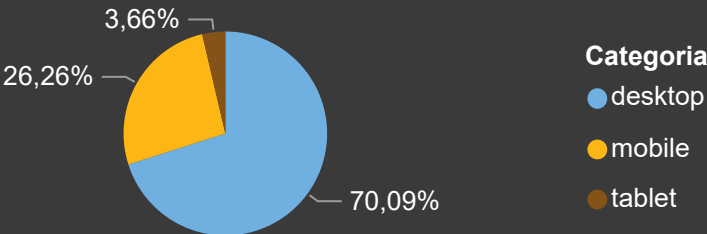
KPI Pageviews/Dia



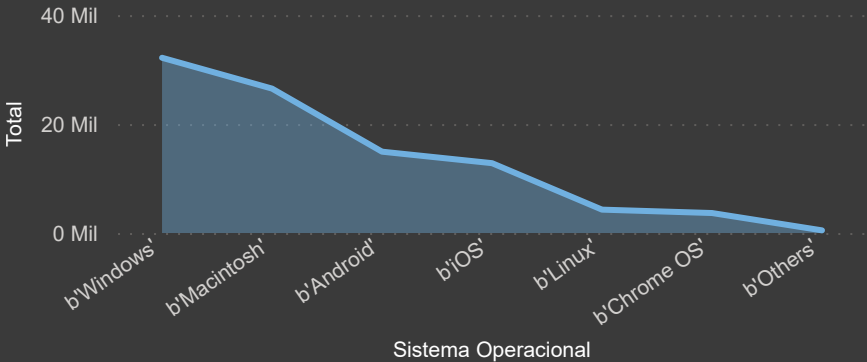
Total de Faturamento por Dia



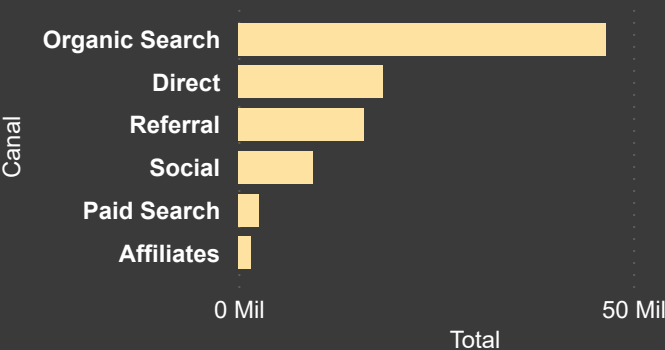
Volume de Acessos por Dispositivo



Sistemas Operacionais mais Usados pelos Visitantes



Principais Canais de Venda



Principais Fontes de Acesso

