



Overall



Vehicle Type



Revenue



Cancellation



Ratings

Date

01-01-2024



31-01-2024



Total Bookings

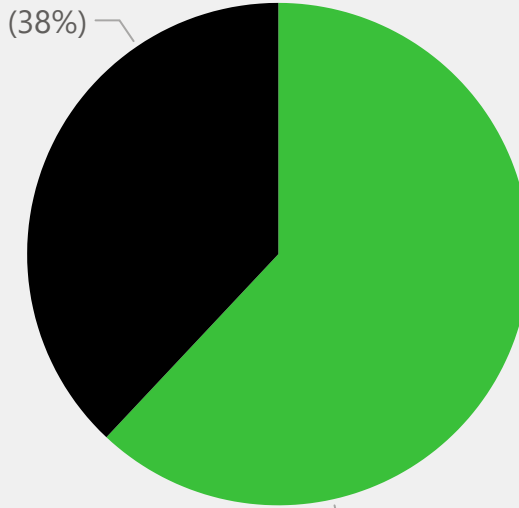
100K

Total Booking Value

17.03M

Booking Status Breakdown

38K (38%)



62K (62%)

Booking Status

● Success

● Failed

Ride Volume Over Time





Overall



Vehicle Type




Revenue



Cancellation



Ratings

Vehicle Type	Total Booking Value	Success Booking Value	Avg. Distance Travelled	Total Distance Travelled
 Prime Sedan	2.45M	2.45M	7.98	115K
 Prime SUV	2.39M	2.39M	8.13	115K
 Prime Plus	2.47M	2.47M	8.05	115K
 Mini	2.45M	2.45M	8.11	232K
 Auto	2.42M	2.42M	7.95	113K
 Bike	2.41M	2.41M	8.18	115K
 E-Bike	2.45M	2.45M	8.05	116K



Overall



Vehicle Type



Revenue



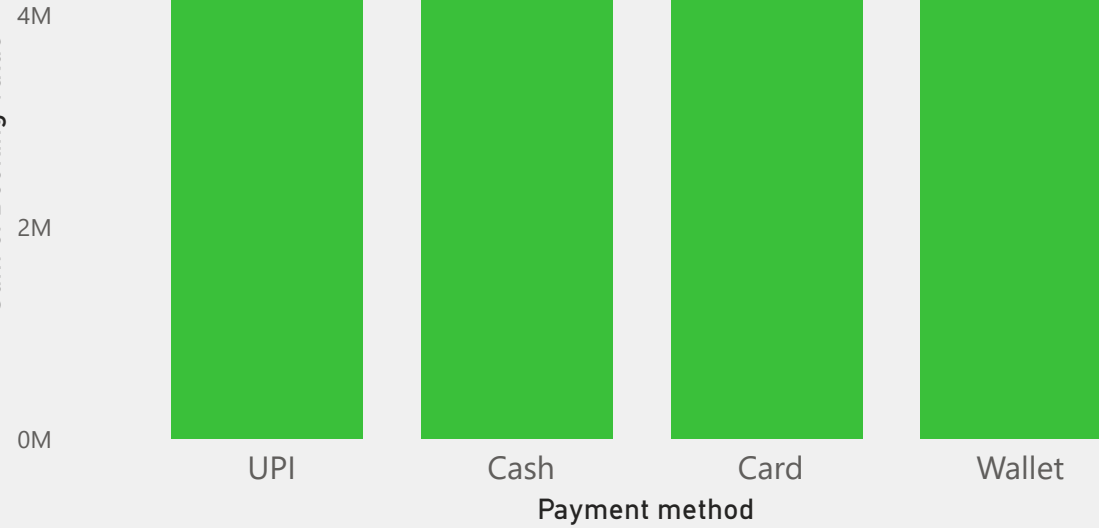
Cancellation



Ratings

Revenue by payment method

Sum of Booking Value



Date

01-01-2024

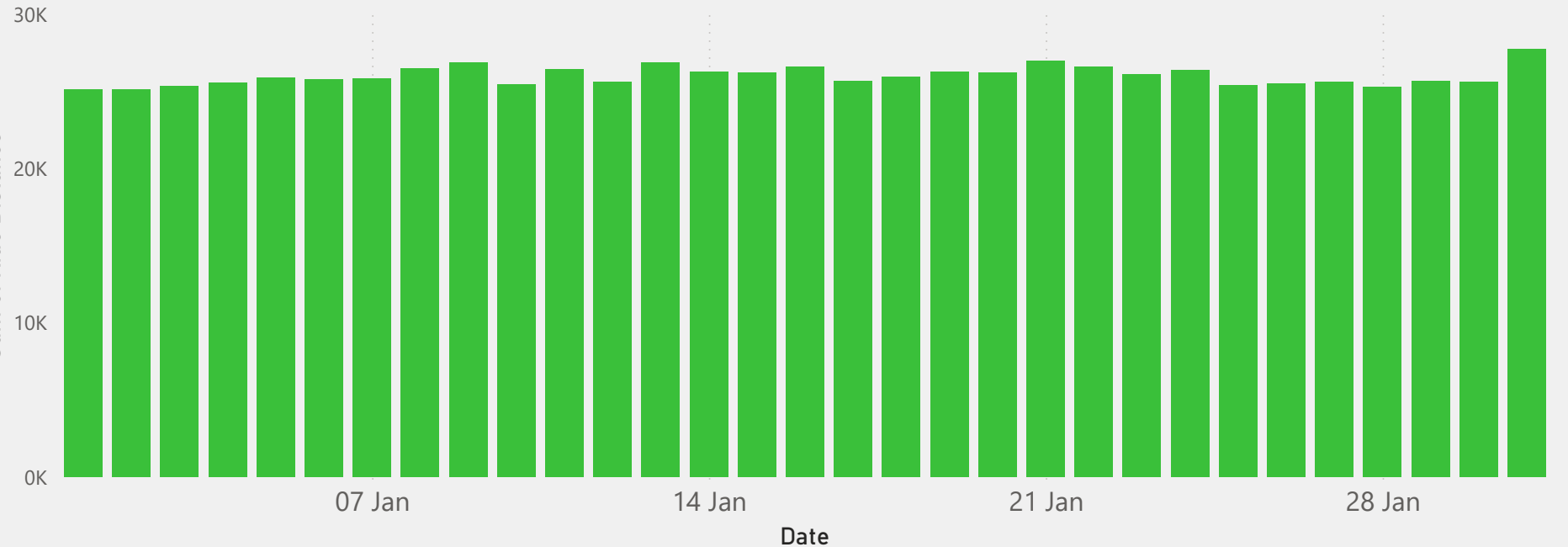
31-01-2024

Top 5 Customers

Customer ID	Sum of Booking Value
CID00730	7,576.75
CID02502	7,703.70
CID02593	7,299.51
CID02656	7,143.05
Total	36,832.92

Revenue by payment method

Sum of Ride Distance





Overall



Vehicle Type



Revenue



Cancellation



Ratings

Date

01-01-2024

31-01-2024

Total Bookings

1,00,000

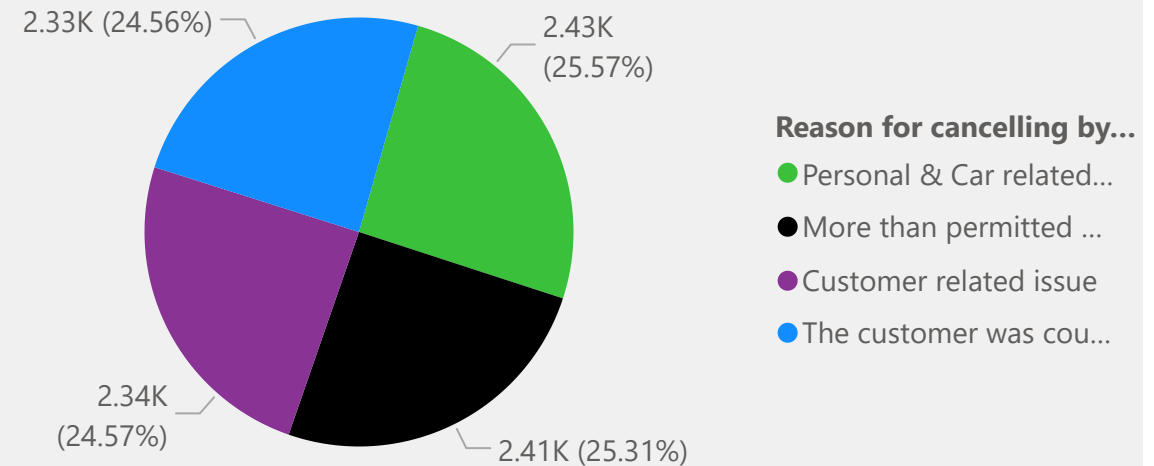
Success Bookings

62,000

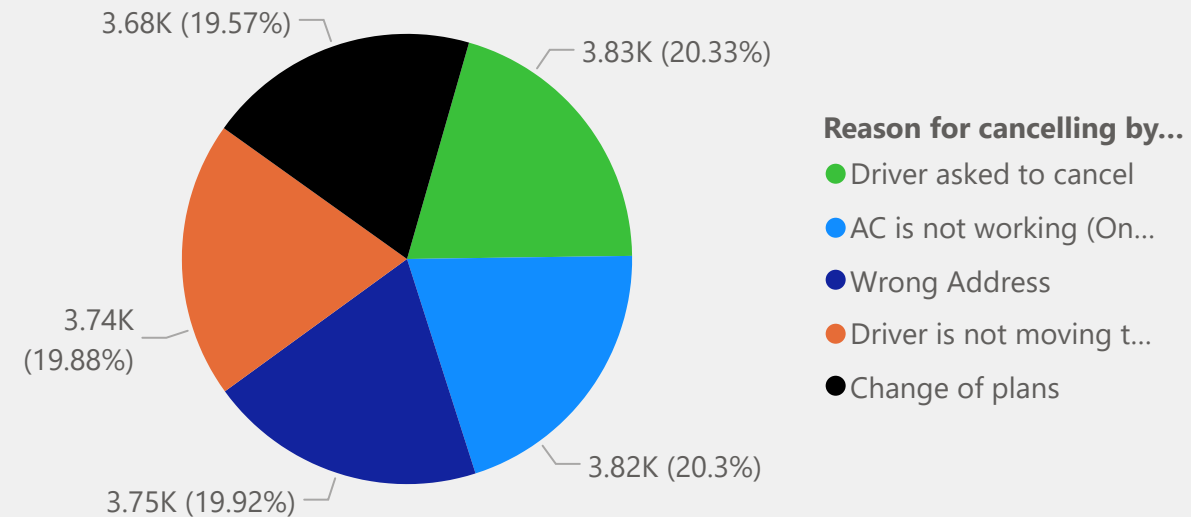
Cancelled Bookings

38,000

Reason for cancelling by Driver



Reason for cancelling by Customers





Overall



Vehicle Type



Revenue





Cancellation




Ratings

### Driver Ratings

 Prime Sedan	 Prime SUV	 Prime Plus	 Mini	 Auto	 Bike	 E-Bike
2.48	2.48	2.49	2.48	2.45	2.51	2.47

### Customer Ratings

 Prime Sedan	 Prime SUV	 Prime Plus	 Mini	 Auto	 Bike	 E-Bike
2.48	2.48	2.49	2.48	2.45	2.50	2.47