

REVENUE PERFORMANCE DASHBOARD

FILTERS

Region

Americas

APAC

EMEA

Europe

Quarter

Qtr1

Qtr2

Qtr3

Qtr4

Month

Apr

Aug

Dec

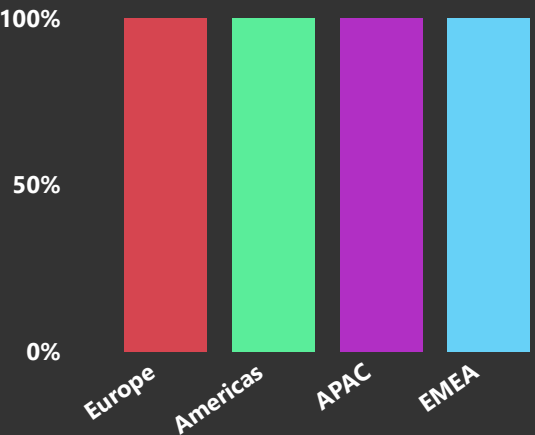
Total Revenue

195M

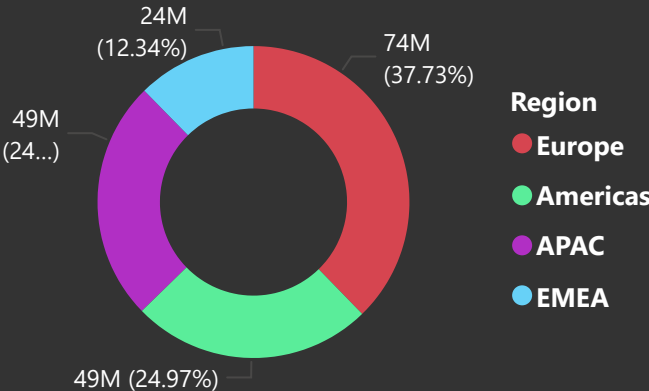
Total Hours

217K

Revenue % of Overall



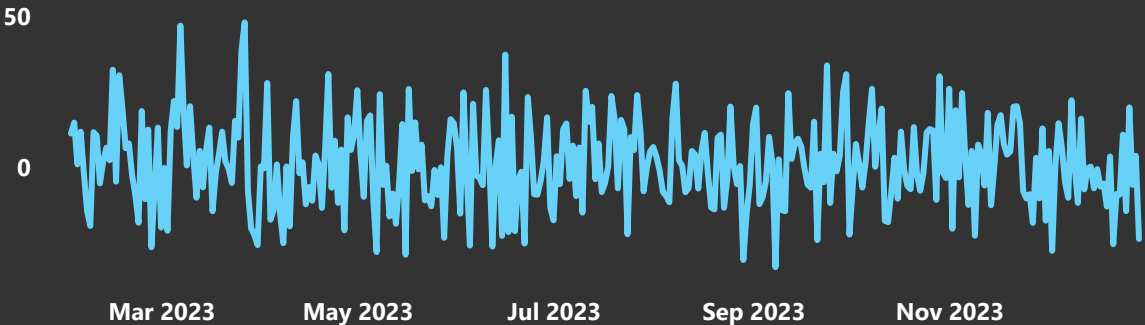
Total Revenue by Region



client_name Total Revenue

Zuniga, Warner and W	34500
Zuniga Group	86700
Zimmerman, Leonard a	32400
Zhang-Harvey	32100
Zavala Group	3900
Zamora-Jackson	63600
Zamora PLC	46500
Zamora and Sons	20400
Total	195319800

Month on Month Revenue % Increase



Revenue by department

