

FILTERS

All

All

All

\$1.20M
TOTAL SALES



141
AVG SALES



8523
NO OF ITEMS

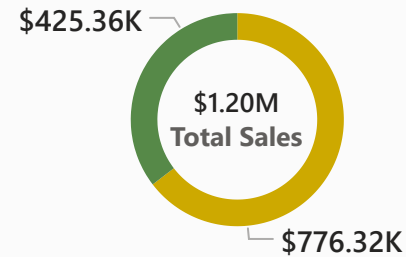


3.9
AVG RATINGS



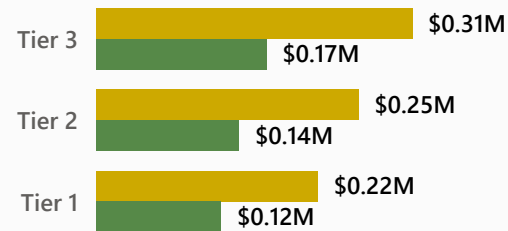
Fat Content

Low Fat Regular

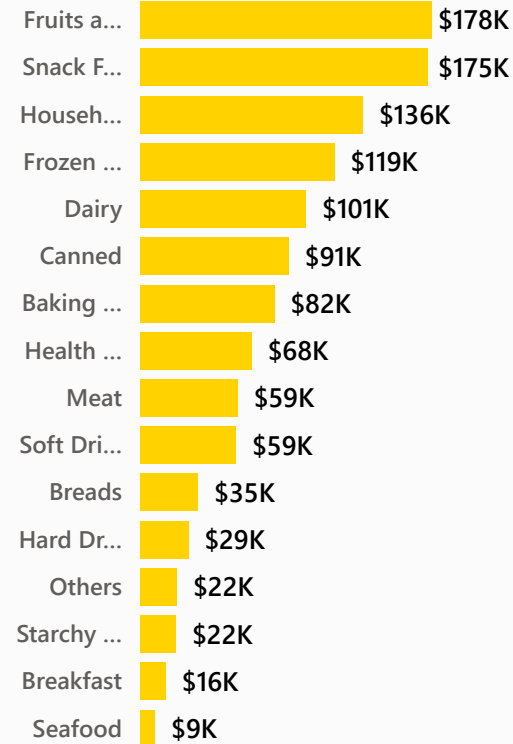


Fat By Outlet

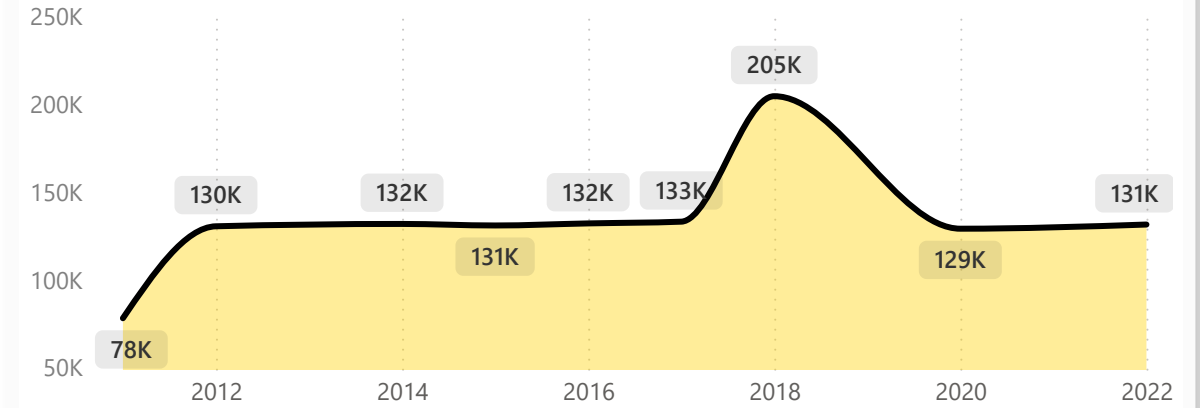
Low Fat Regular



Item Type

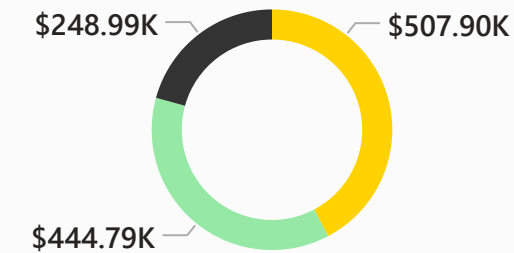


Outlet Establishment

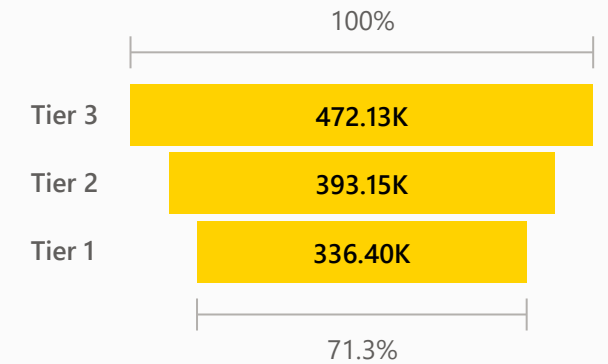


Fat Content

Medium Small High



Outlet Location Sales



Outlet Type

Outlet Type	Total Sales	Avg sales	No of Items	Avg Rating	Item Visibility
Grocery Store	\$151.94K	140	1083	4	113.57
Supermarket Type1	\$787.55K	141	5577	4	338.65
Supermarket Type2	\$131.48K	142	928	4	56.62
Supermarket Type3	\$130.71K	140	935	4	54.80