

CUSTOMER CHURN ANALYSIS

PaymentMethod

All

Partner

All

Gender

All

Contract

All

Churn

No

Yes

Total Charges

16.06M

Monthly Charges

456.12K

Total Charges

16.06M

Senior Citizens

1142

Tech Tickets

2955

Admin Tickets

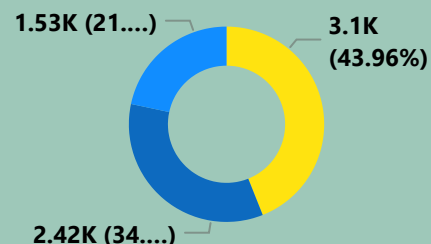
3632

Gender

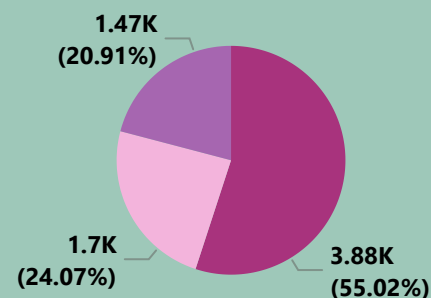
Male

Female

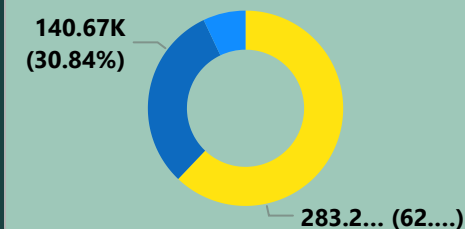
Customer by
InternetService



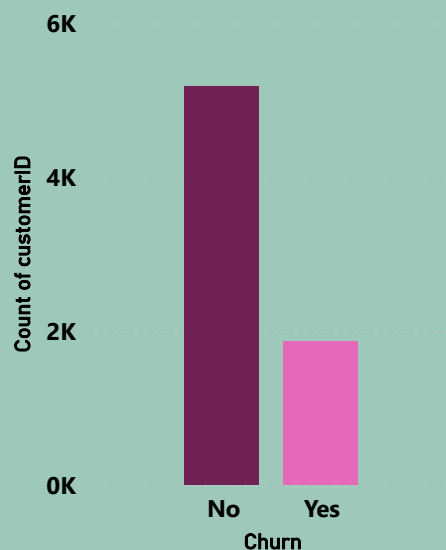
Churn by Contract



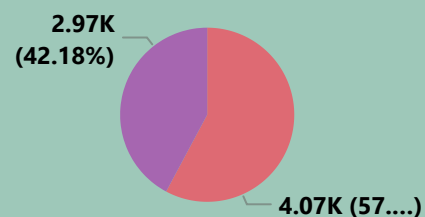
MonthlyCharges by
InternetService



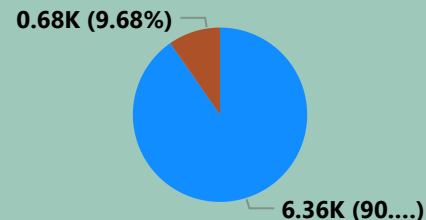
Count of customerID
by Churn



Churn by MultipleLines

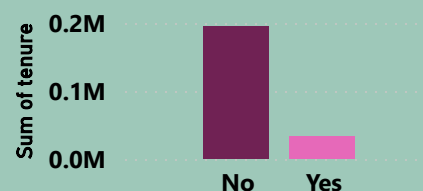


Churn by PhoneService



Clear Filter

Sum of tenure by
Churn



CustomerID by PaymentMethod

