



SALES DATA ANALYSIS



City

All

Month Name

- ☐ January
- ☐ February
- ☐ March
- ☐ April
- ☐ May
- ☐ June

Day Name

- ☐ Sunday
- ☐ Monday
- ☐ Tuesday
- ☐ Wednesday
- ☐ Thursday
- ☐ Friday



34492.04K

Total Sales



209.08K

Sales Qty.



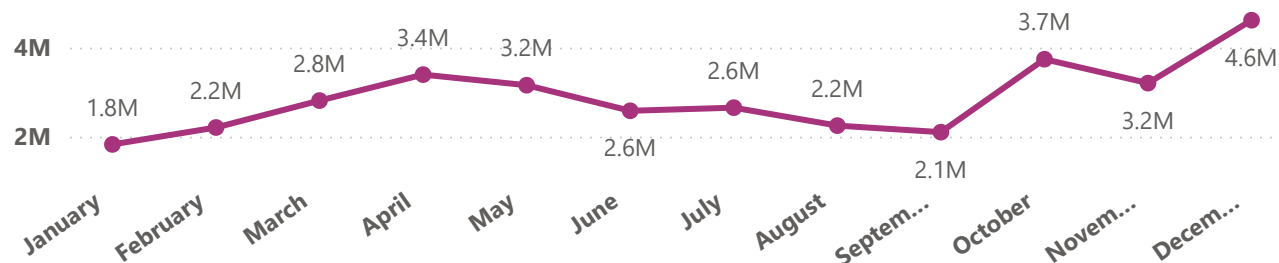
202.91K

Total profit

Product

All

Sales by Months

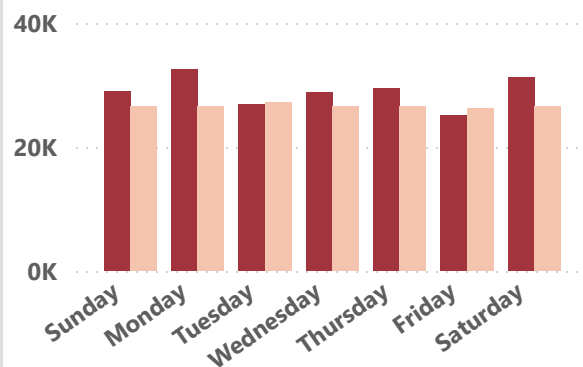


Top 5 Cities by Sales

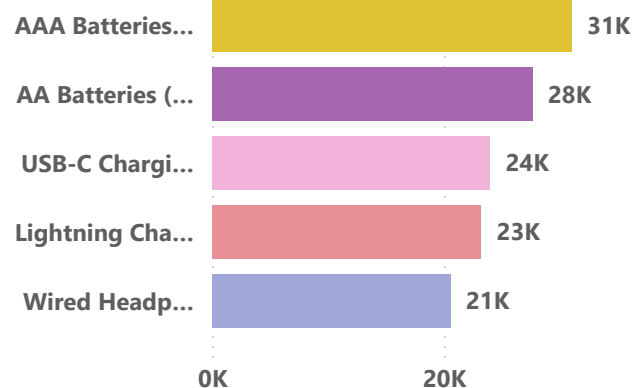


Week Day Profit

● Total profit ● Count of Product



Top 5 Best Selling Products



Top 5 Products by Sales

