

Documentazione Smart Path

Ruoli

L'applicazione prevede la presenza di 3 ruoli fondamentali:

Guest: utente non registrato al servizio, non gode di privilegi se non quelli relativi la consultazione della pagina iniziale e delle recensioni.

User: utente registrato, può modificare le proprie credenziali e può visualizzare i profili degli altri utenti, può inoltre accedere al servizio di ricerca del percorso e lasciare recensioni sul servizio.

Admin: utente con tutti i privilegi di un utente registrato che può anche promuovere gli altri utenti e cancellarne i profili, può inoltre cancellare recensioni lasciate da altri utenti.

Links

Github: <https://github.com/GiuseppeDaquanno/SmartPath>

Foglio Google: <https://docs.google.com/spreadsheets/d/1Eyrge1KSj76eLJM1Hodz-XCR5gYxCmA4cQW1bYwqAQ/edit#gid=12>

User Stories

SEZIONE SIGNUP E LOGIN

1. As an UNREGISTERED USER I want to LOGIN WITH E-MAIL so that I can BECOME A USER
2. As an UNREGISTERED USER I want to LOGIN WITH GOOGLE so that I can BECOME A USER
3. As a REGISTERED USER WITH GOOGLE I want to ADD A PASSWORD so that i can become a USER
4. As a REGISTERED USER I want to BE REMEMBERED during my next SESSION
5. As a REGISTERED USER I want to RECOVER MY

PASSWORD SEZIONE SETTINGS

6. As a USER I want to HAVE SETTINGS so that I can DELETE MY ACCOUNT
7. As a USER I want to HAVE SETTINGS so that I can CHANGE MY E-MAIL
8. As a USER I want to HAVE SETTINGS so that I can CHANGE MY PASSWORD
9. As a USER I want to HAVE SETTINGS so that I can CHANGE MY USERNAME
10. As a USER I want to HAVE SETTINGS so that I can ADD A CAR TO MY CARS LIST
11. As a USER I want to HAVE SETTINGS so that I can REMOVE A CAR FROM MY CARS LIST
12. As a USER I want to HAVE SETTINGS so that I can UPDATE MY CARS SPECS

SEZIONE PROFILO

- 13. As a USER I want to HAVE A PROFILE so that I can SET A NICKNAME
- 14. As a USER I want to HAVE A PROFILE so that I can SET A PERSONAL IMAGE
- 15. As a USER I want to HAVE A PROFILE so that I can SHOW MY CARS

SEZIONE RICERCA PERCORSO

- 16. As a USER I want to USE PATH SEARCH so that I can FIND THE BEST PATH

SEZIONE PANNELLO DI CONTROLLO DELL' ADMIN

- 17. As an ADMIN I want to HAVE SPECIAL SETTINGS so that I can DELETE USERS
- 18. As an ADMIN I want to HAVE SPECIAL SETTINGS so that I can ADD USERS
- 19. As an ADMIN I want to HAVE SPECIAL SETTINGS so that I can BAN USERS
- 20. As an ADMIN I want to HAVE SPECIAL SETTINGS so that I can PROMOTE USERS
- 21. As an ADMIN I want to HAVE SPECIAL SETTINGS so that I can DEMOTE USERS
- 22. As an ADMIN I want to HAVE SPECIAL SETTINGS so that I can ADD USERS with ADMIN PRIVILEGES
- 23. As an ADMIN I want to HAVE SPECIAL PRIVILEGES so that I can SEE ALL PROFILES
- 24. As an ADMIN I want to HAVE SPECIAL PRIVILEGES so that I can DELETE REVIEWS left by USERS

SEZIONE FEEDBACK

- 25. As a USER I WANT TO LEAVE A FEEDBACK COMMENT ABOUT THE SERVICE
- 26. As a USER I WANT TO EDIT A COMMENT ABOUT THE SERVICE
- 27. As a USER I WANT TO DELETE A COMMENT ABOUT THE SERVICE
- 28. As a User I WANT TO KNOW the APP DEVELOPERS

Mockup

Welcome to Smart Path

The application can calculate a path including all the stops needed by your electric vehicle to recharge. All you need to provide is the battery capacity (KWh).

[Sign up now!](#)

[Smart Path](#)

[About](#)[Reviews](#)

Register

Username

Email

Password (6 characters minimum)

Confirm password

[Register](#)

[Log in](#)
[Log in with GoogleOAuth2](#)

[Smart Path](#)

[About](#)[Reviews](#)

Log in

Email

Password

[Log in](#)

Remember me

☐

[Register](#)
[Password forgotten?](#)
[Log in with GoogleOAuth2](#)

[Smart Path](#)

[About](#)[Reviews](#)

Admin Panel

[List website's users](#)

[List website's reviews](#)


[Smart Path](#)

[About](#)[Reviews](#)


SMART PATH

[Home](#)[Admin Panel](#)[Search Path](#)[Account](#)

Users



ooco | Admin



poco@example.com
Promote user | Ban user

Create new User

Smart Path

AboutReviews

SMART PATH

[Home](#)[Admin Panel](#)[Search Path](#)[Account](#)

Search for a smart path

Car model

Tesla S 60(60 kWh)

Origin

Roma

Destination

Trento

Search

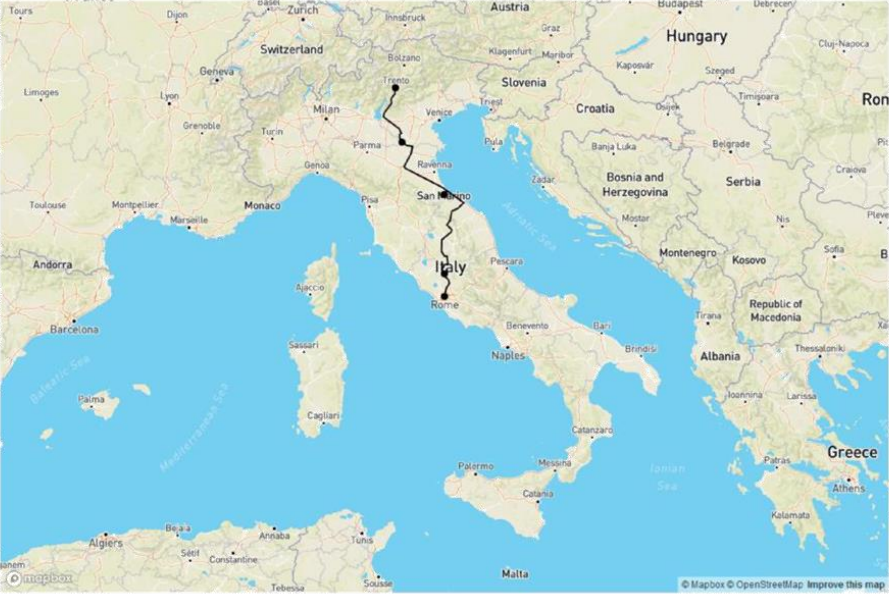
Smart Path

AboutReviews

SMART PATH

[Home](#)[Admin Panel](#)[Search Path](#)[Account](#)

Result



The map displays a route starting from Roma, Italy, and ending in Trento, Italy. The route is marked with a black line. The map shows various Italian cities and regions, including Rome, Milan, Turin, and Trento. The map is credited to Mapbox and OpenStreetMap.



000S

Car Models

Model	Battery capacity		
Tesla S	100 KWh	Edit	Delete
Tesla S 60	60 KWh	Edit	Delete
Tesla S 85	85 KWh	Edit	Delete

[Add a model to your set](#)

[Smart Path](#)

[About](#)[Reviews](#)

Update your credentials

Name

Email

Password (Leave empty if you want to keep your password)

Password confirmation

Current password

[Update](#)

[Delete my account](#)

[Smart Path](#)

[About](#)[Reviews](#)

You have succesfully created a review

X

Reviews



000S

Bello

★★★★★

Posted on 2018-09-10 11:08:21 UTC



prova foobar

★★★

Posted on 2018-09-10 16:41:27 UTC

[Edit your review](#)
[Delete your review](#)

[Smart Path](#)

[About](#)[Reviews](#)