



1. Suit fitting

Slim (合体)



☒


Standard (正常)



☐


2. Lapels (驳头)

Notch (平驳头)




☒

Notch slim (瘦平驳头)




☐

Peak (枪驳头)




☐

Peak Wide (宽枪驳头)



☐

Shawl Collar (青稞领)



☐

3. Vents (叉)

None (无叉)



☒

One (单叉)



☐

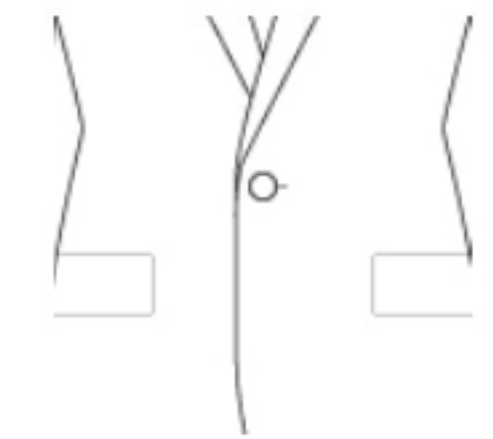
Two (双叉)



☐

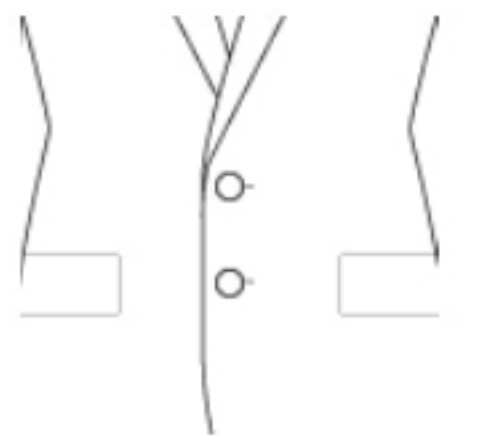
4. Jacket buttons (夹克纽子)

One



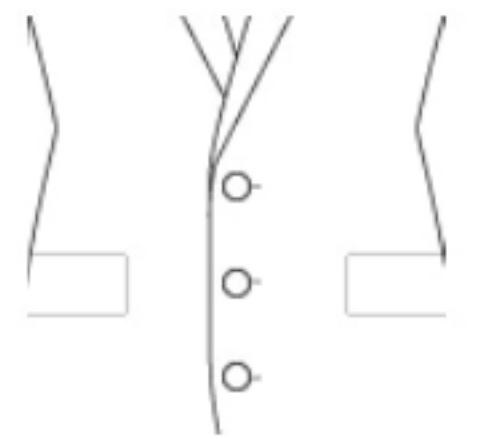
☒

Two



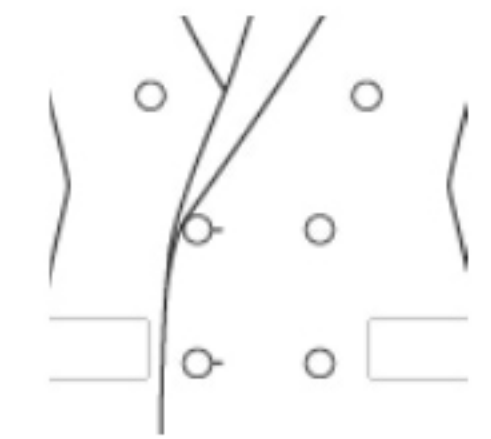
☐

Three



☐

Double breasted (双排扣)



☐