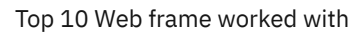
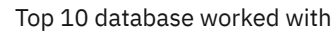
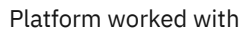
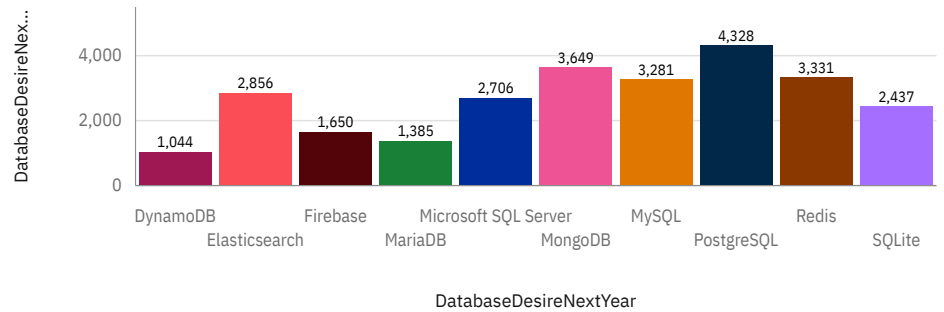



Top 10 languages worked with

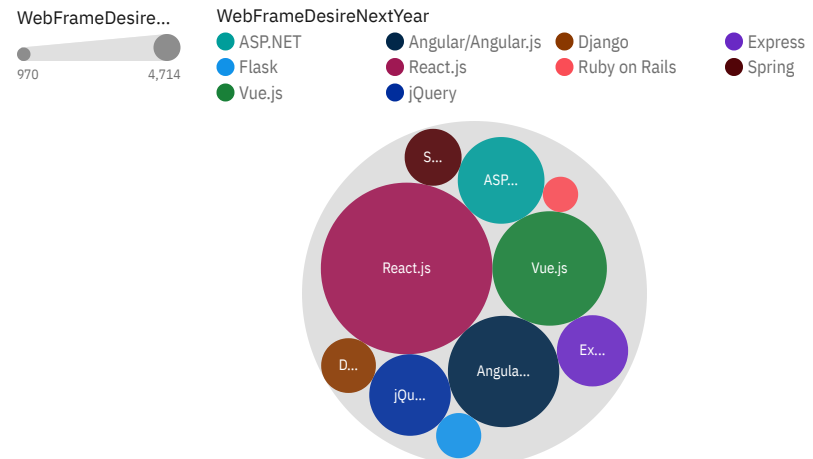
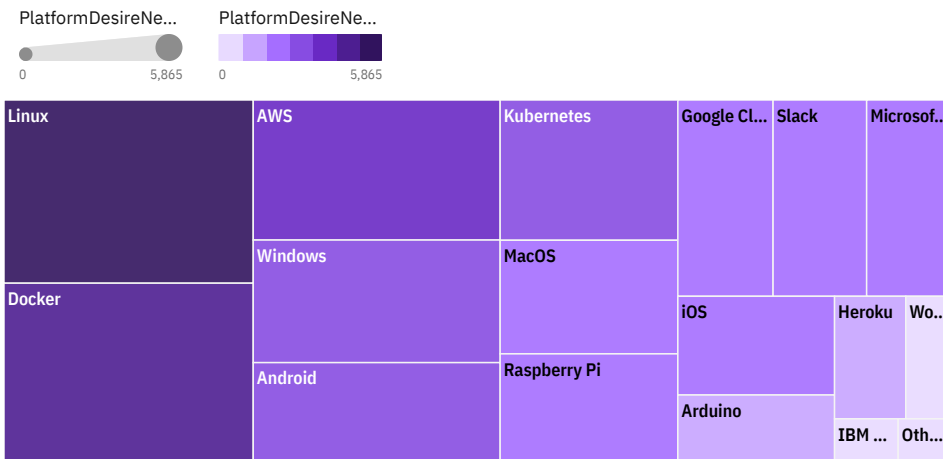


Top 10 databases desired next year

DatabaseDesireNextYear

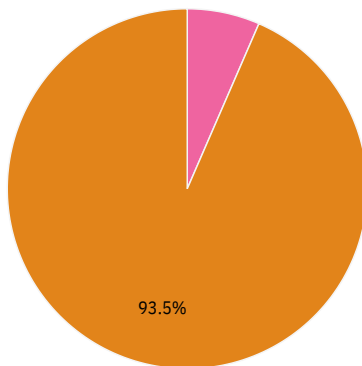


Top 10 web frames desired next year



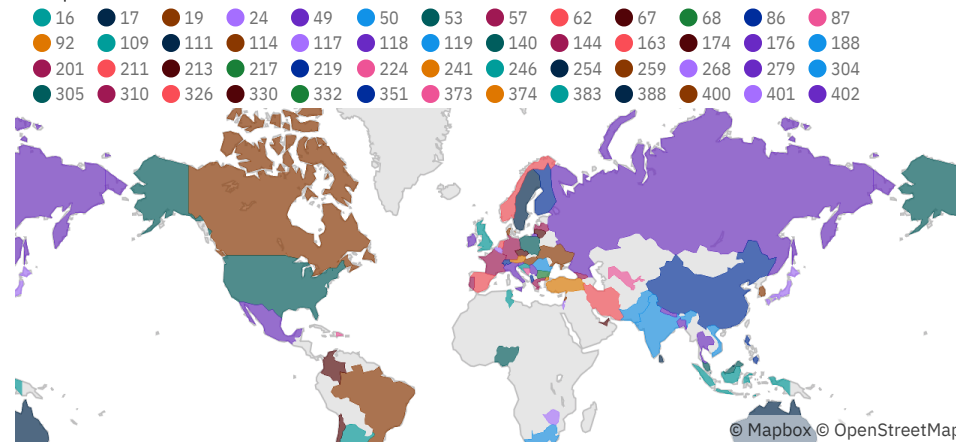
Respondent by gender

● Woman ● Man



Age	Respondent (Count distinct)
16	2
17	6
18	108
19	29
20	196
21	403
22	570
23	666
24	724
25	706
26	706
27	774
28	706
29	639
30	521
31	511
32	480
33	389
34	307
35	388
36	277
37	278
38	185
39	136
40	161
41	94
42	65
43	64
44	64
45	64
46	56
47	32
48	13
49	10
50	11
51	10
52	5
53	7
54	2
55	1
56	1
57	1
58	1
59	1
60	1
61	1
62	1
63	1
64	1
65	1
66	1
67	1
68	1
69	1
70	1
71	1
72	278
73	1

Respondent



EdLevel

