

Outlet Location Type

All

Outlet Size

All

Item Type

All

\$1.2M

TOTAL SALES



\$141.0

AVERAGE SALES



3.9

AVG RATING



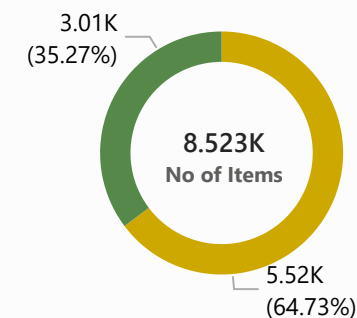
8.523K

NO OF ITEMS



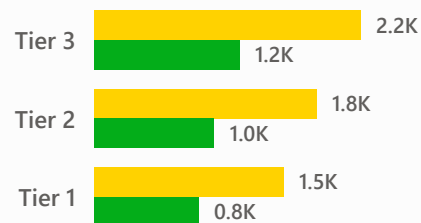
FAT CONTENT

Low Fat Regular

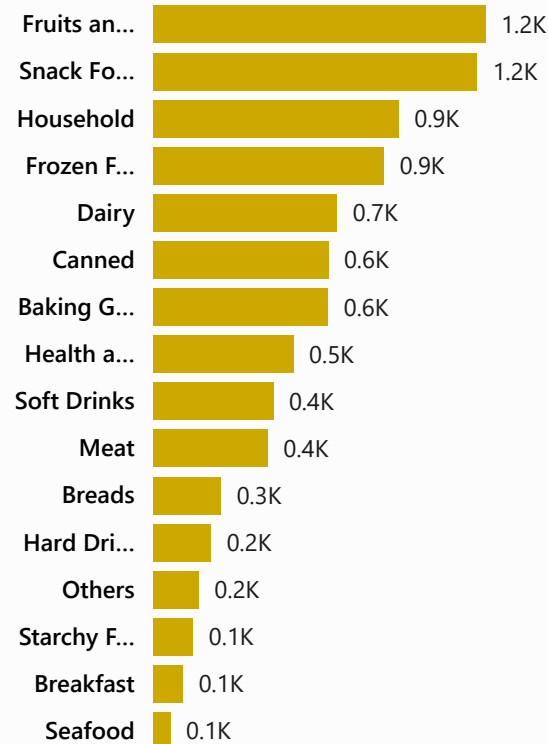


FAT BY OUTLET

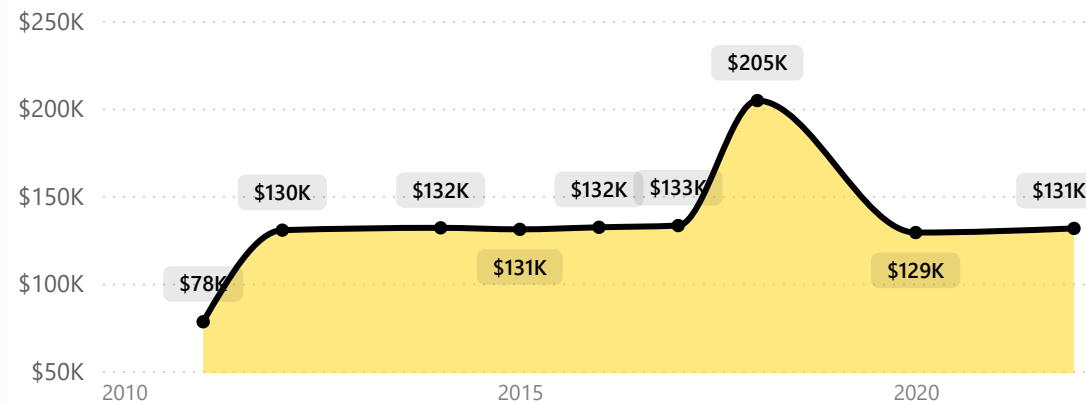
Low Fat Regular



ITEM TYPE

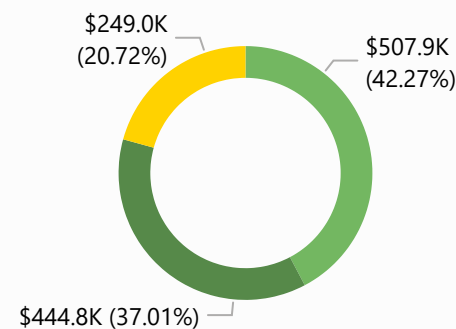


OUTLET ESTABLISHMENT YEAR

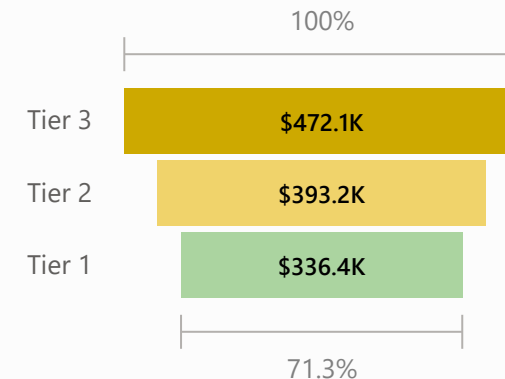


OUTLET SIZE

Medium Small High



OUTLET LOCATION



OUTLET TYPE

Outlet Type	Total Sales	No of Items	Average Sales	Avg Rating	Item Visibility
Grocery Store	\$151.9K	1083	\$140.3	3.9	113.57
Supermarket Type1	\$787.5K	5577	\$141.2	3.9	338.65
Supermarket Type2	\$131.5K	928	\$141.7	3.9	56.62
Supermarket Type3	\$130.7K	935	\$139.8	3.9	54.80