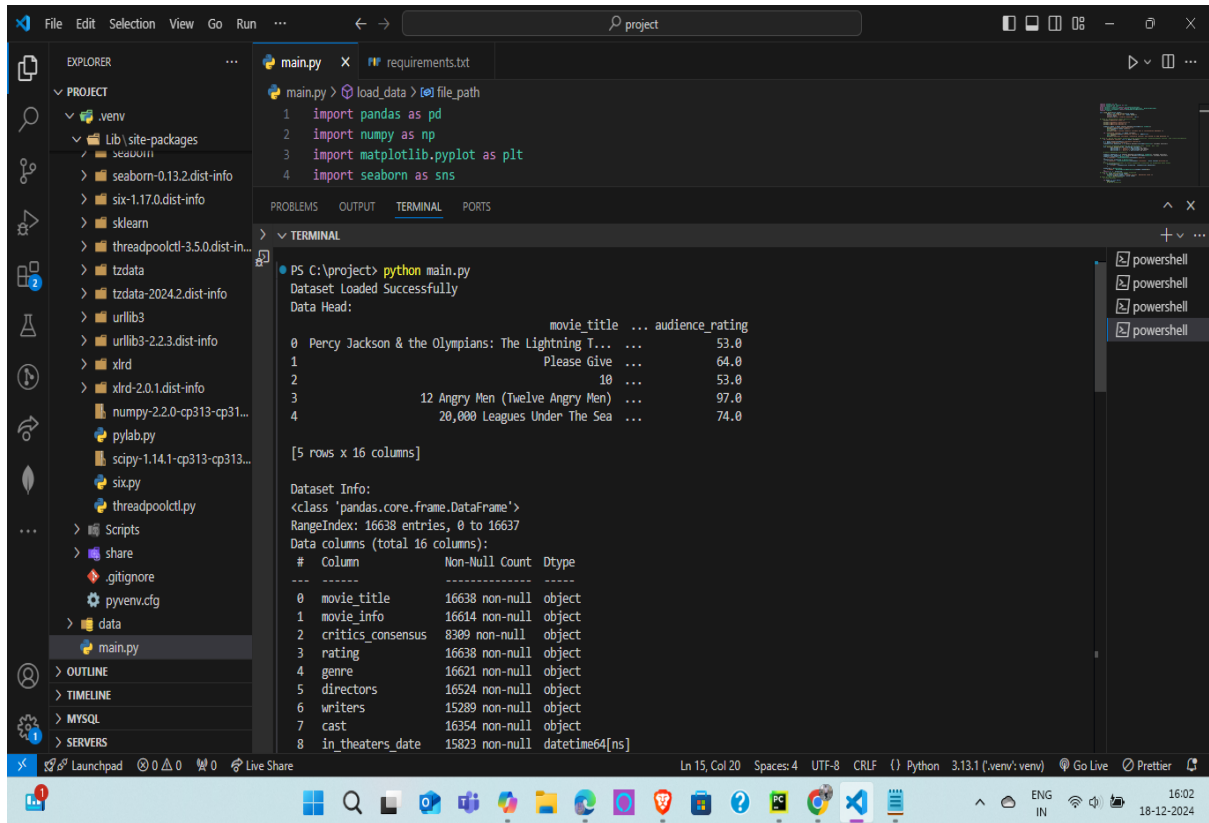


# Result:



```
main.py X requirements.txt
main.py > load_data > file_path
1 import pandas as pd
2 import numpy as np
3 import matplotlib.pyplot as plt
4 import seaborn as sns
```

PROBLEMS OUTPUT TERMINAL PORTS

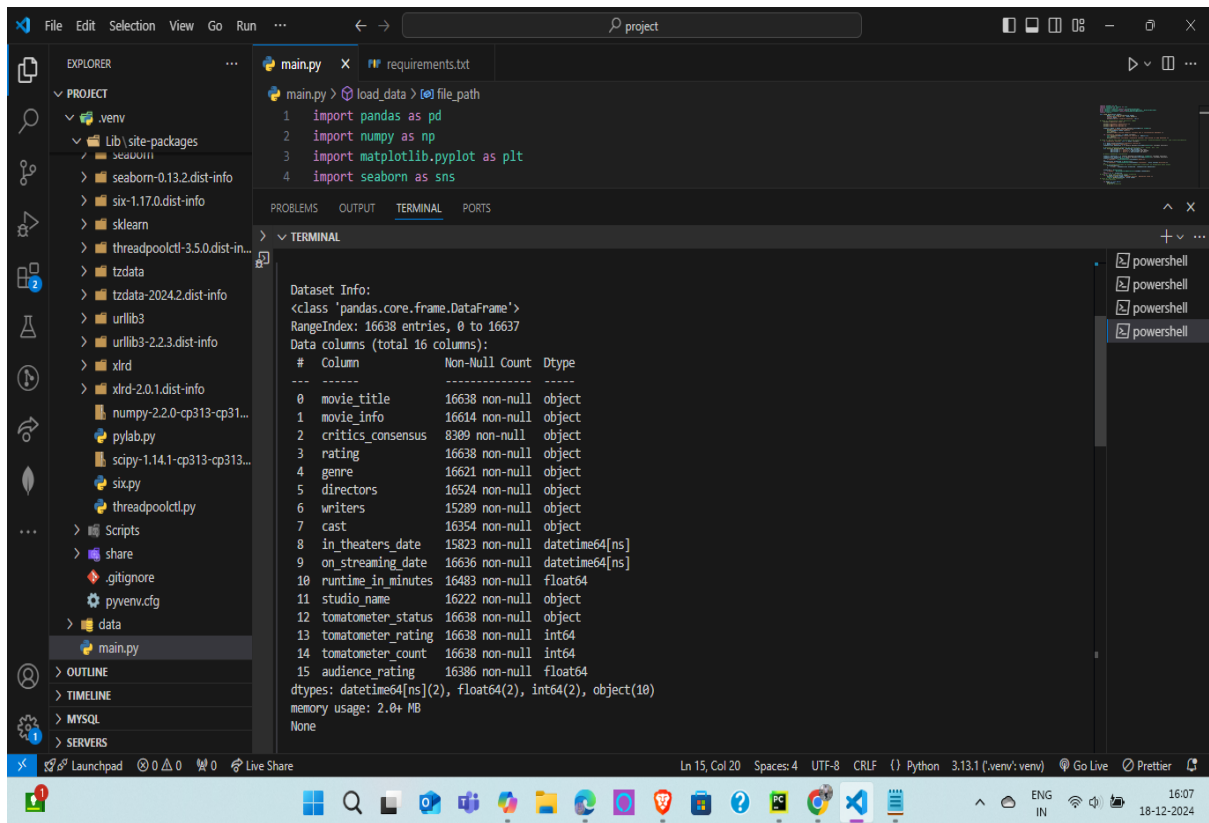
PS C:\project> python main.py  
Dataset Loaded Successfully  
Data Head:

	movie_title	...	audience_rating
0	Percy Jackson & the Olympians: The Lightning T...	...	53.0
1	Please Give	...	64.0
2		...	53.0
3	12 Angry Men (Twelve Angry Men)	...	97.0
4	20,000 Leagues Under The Sea	...	74.0

[5 rows x 16 columns]

Dataset Info:  
<class 'pandas.core.frame.DataFrame'>  
RangeIndex: 16638 entries, 0 to 16637  
Data columns (total 16 columns):

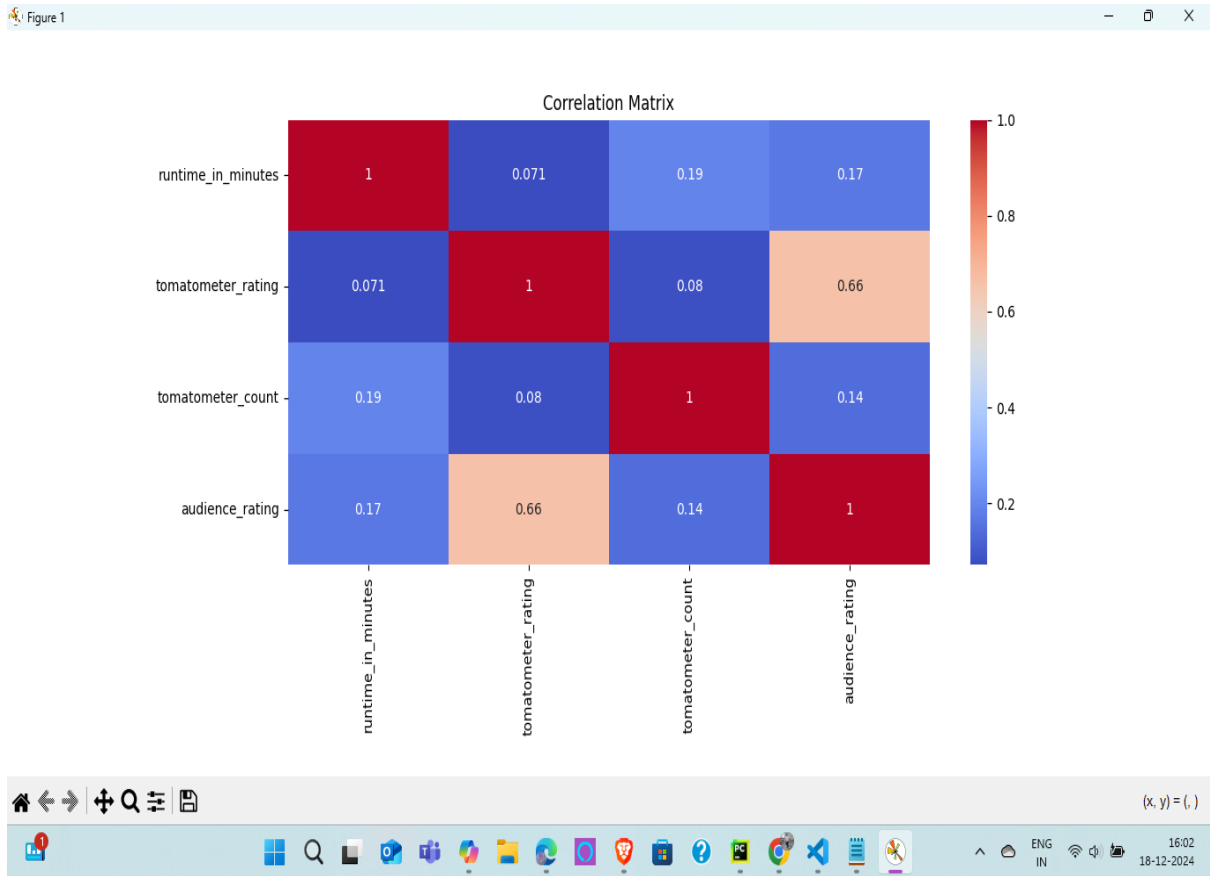
#	Column	Non-Null Count	Dtype
0	movie_title	16638 non-null	object
1	movie_info	16614 non-null	object
2	critics_consensus	8309 non-null	object
3	rating	16638 non-null	object
4	genre	16621 non-null	object
5	directors	16524 non-null	object
6	writers	15289 non-null	object
7	cast	16354 non-null	object
8	in_theaters_date	15823 non-null	datetime64[ns]



```
Dataset Info:
<class 'pandas.core.frame.DataFrame'>
RangeIndex: 16638 entries, 0 to 16637
Data columns (total 16 columns):
```

#	Column	Non-Null Count	Dtype
0	movie_title	16638 non-null	object
1	movie_info	16614 non-null	object
2	critics_consensus	8309 non-null	object
3	rating	16638 non-null	object
4	genre	16621 non-null	object
5	directors	16524 non-null	object
6	writers	15289 non-null	object
7	cast	16354 non-null	object
8	in_theaters_date	15823 non-null	datetime64[ns]
9	on_streaming_date	16636 non-null	datetime64[ns]
10	runtime_in_minutes	16483 non-null	float64
11	studio_name	16222 non-null	object
12	tomatometer_status	16638 non-null	object
13	tomatometer_rating	16638 non-null	int64
14	tomatometer_count	16638 non-null	int64
15	audience_rating	16386 non-null	float64

dtypes: datetime64[ns](2), float64(2), int64(2), object(10)  
memory usage: 2.0+ MB  
None



```
main.py | requirements.txt
main.py | load_data | file_path
1 import pandas as pd
2 import numpy as np
3 import matplotlib.pyplot as plt
4 import seaborn as sns
```

PROBLEMS OUTPUT TERMINAL PORTS

Summary Statistics:

	movie_title	movie_info	tomatometer_count	audience_rating
count	16638	16614	16638.000000	16386.000000
unique	16106	16613	NaN	NaN
top	Hamlet	An adaptation of the Broadway drama about Prin...	NaN	NaN
freq	5	2	NaN	NaN
mean	NaN	NaN	56.607104	60.470829
min	NaN	NaN	5.000000	0.000000
25%	NaN	NaN	12.000000	45.000000
50%	NaN	NaN	28.000000	62.000000
75%	NaN	NaN	76.000000	77.000000
max	NaN	NaN	497.000000	100.000000
std	NaN	NaN	66.383800	20.462368

[11 rows x 16 columns]

Missing Values:

	count
movie_title	0
movie_info	24
critics_consensus	8329
rating	0
genre	17
directors	114
writers	1349
cast	284
in_theaters_date	815
on_streaming_date	2

Ln 15, Col 20 Spaces: 4 UTF-8 CRLF Python 3.13.1 (.venv: .venv) Go Live Prettier

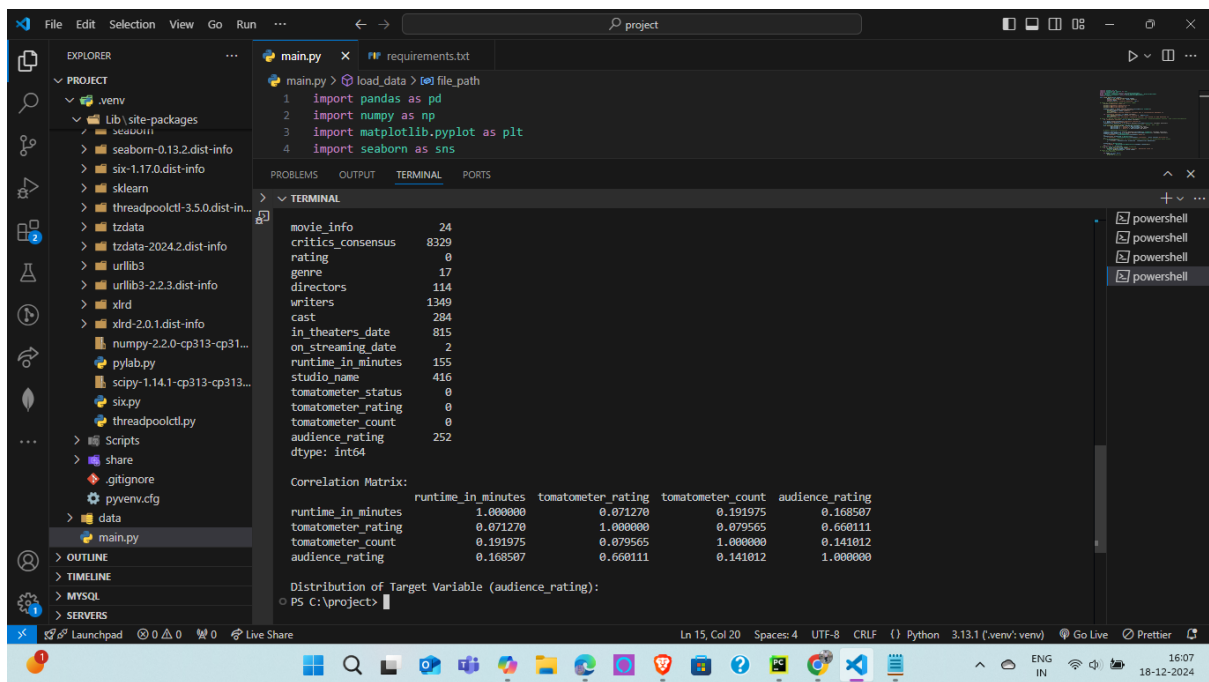


Figure 1

