



Brand guideline 1.1.

## Content

### **Page 02. Our Brand**

brand story and brand persona

### **Page 05. Logo Design**

concept, lock-ups, variations, on backgrounds,  
clear space and minimal size, dos and don'ts, and applications

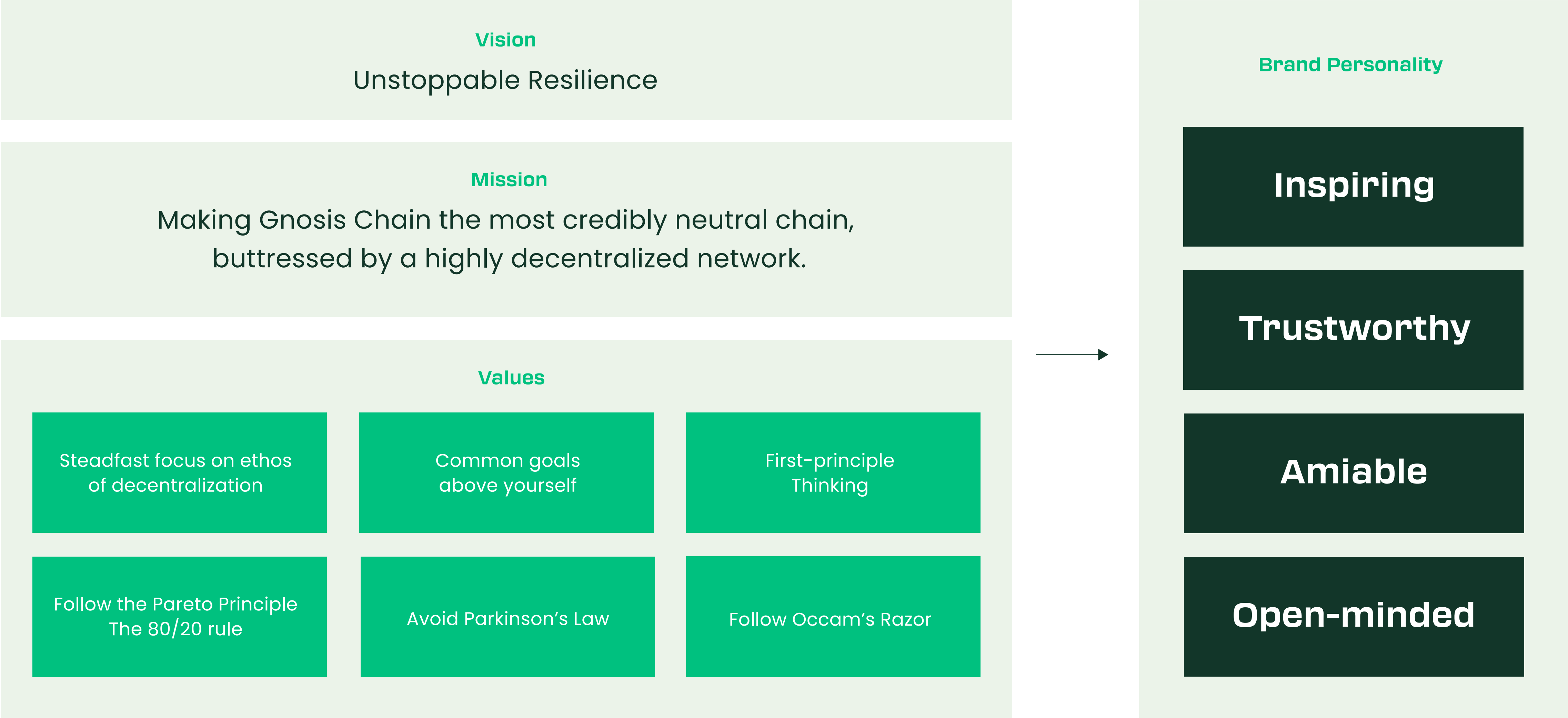
### **Page 17. Typography**

typeface, example pairings, colors in typography,  
and dos and dont's

# Our Brand

brand story and brand persona

# Brand Persona





# Brand story

## A new era for Gnosis Chain

Gnosis Builders is the ecosystem team for Gnosis Chain. Our mission is to make Gnosis Chain the most credibly neutral chain buttressed by a highly decentralized validator network.

## What we Do

Gnosis Builders is a new initiative formed to cultivate the Gnosis Chain ecosystem. Our purpose is to help build the infrastructure, tools and resources to enhance the Gnosis Chain experience.





# Logo Design

concept, lock-ups, variations, on backgrounds,  
clear space and minimal size, dos and don'ts,  
and applications

# Concept

In the logo design, stacked building blocks are composed of the owl, which echoes the logo of the Gnosis chain, to symbolize the brand's spirit that we focus on maintaining credible neutrality in the WEB3 world. In the Gnosis builders' platform, every WEB3 developer is essential to supporting the balance, and we welcome them to build the ecosystem with us !



## Building blocks

balance, neutrality, development,  
collabortaion, creating.

## Owl

The logo of Gnosis Chain

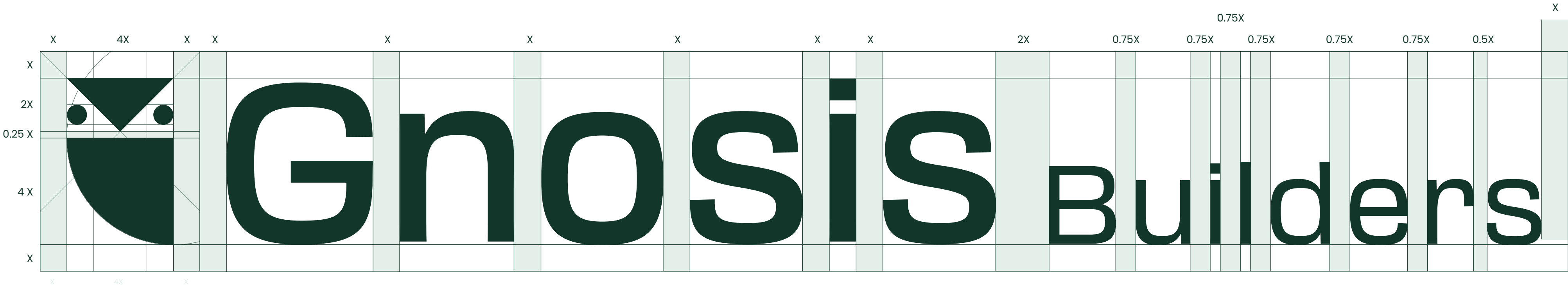
## Gnosis builders

Logo mark

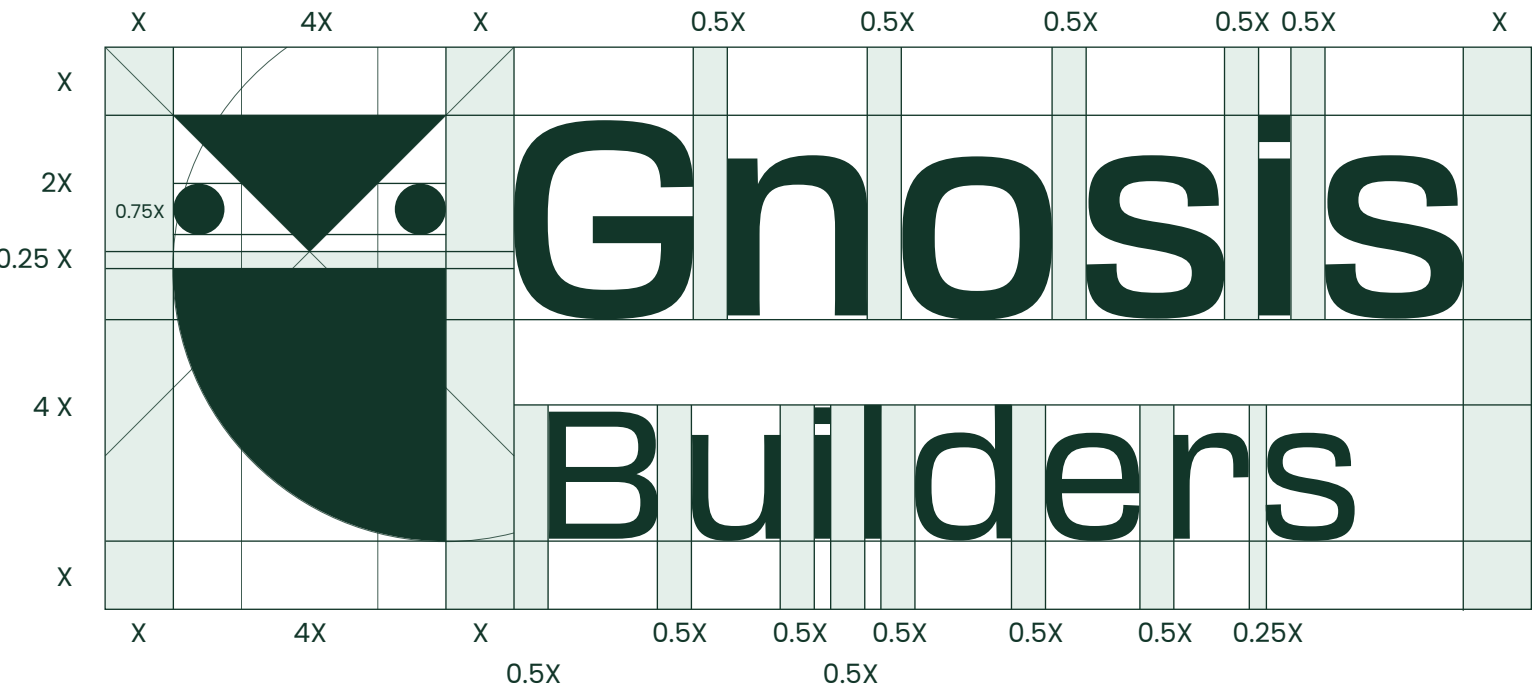
# Lock-ups

To ensure consistent presentation of logos, logo lock-ups are used to regulate the space between every element in the horizontal and vertical logo.

Horizontal logo



Vertical logo





# Variations / full-color

There are two types of color composition for full-color logos to support a more flexible use cases, including light and dark versions. In each color composition, horizontal and vertical logos are provided to create different

## Logo colors

	<p><b>Olive</b></p> <p>RGB : 18, 54, 41 CMYK : 65, 41, 60, 48 Hex code : 123629 Pantone coated : P 177-15 C Pantone uncoated : P 129-16 U</p>
	<p><b>Green</b></p> <p>RGB : 0, 193, 127 CMYK : 86, 1, 72, 3 Hex code : 00c17f Pantone coated : P 136-7 C Pantone uncoated : P 130-7 U</p>
	<p><b>White</b></p> <p>RGB : 255, 255, 255 CMYK : 3, 1, 1, 0 Hex code : ffffff Pantone coated : P 179-1 C Pantone uncoated : P 179-1 U</p>

## Light full-color logo

Horizontal



Vertical



## Dark full-color logo

Horizontal



Vertical



# Variations / black and white

Black and white logos are available to support various use cases. Moreover, horizontal and vertical versions are provided in each color to ensure better legibility in different layouts.

## Logo colors

	<p><b>Black</b></p> <p>RGB : 0, 0, 0 CMYK : 73, 66, 66, 84 Hex code : 000000 Pantone coated : P 179-16 C Pantone uncoated : P 179-16 U</p>
	<p><b>White</b></p> <p>RGB : 255, 255, 255 CMYK : 3, 1, 1, 0 Hex code : ffffff Pantone coated : P 179-1 C Pantone uncoated : P 179-1 U</p>

## White mono logo

Horizontal



Vertical



## Black mono logo

Horizontal




Vertical



# On backgrounds / full-color

Full-color logos can only be used on the listed brand background colors below. The examples show the composition of light and dark full-color logos and their suggested background. If the logo needs to be used on other color backgrounds or photo assets, please use black and white versions as alternatives ( page.09 ).


Light full-color logo

The logo for Gnosis Builders is centered on a dark olive green background. The logo consists of a stylized icon to the left of the text "Gnosis Builders". The icon is a white semi-circle with a green dot above it and a green triangle to its right. The text "Gnosis" is in a bold, white, sans-serif font, and "Builders" is in a regular, white, sans-serif font below it.

**Background - Olive**


RGB : 18, 54, 41  
CMYK : 65, 41, 60, 48  
Hex code : 123629  
Pantone coated : P 177-15 C  
Pantone uncoated : P 129-16 U

Dark full-color logo

The logo for Gnosis Builders is centered on a white background. The logo consists of a stylized icon to the left of the text "Gnosis Builders". The icon is a dark green semi-circle with a green dot above it and a green triangle to its right. The text "Gnosis" is in a bold, dark green, sans-serif font, and "Builders" is in a regular, dark green, sans-serif font below it.

**Background - White**

RGB : 255, 255, 255  
CMYK : 3, 1, 1, 0  
Hex code : ffffff  
Pantone coated : P 179-1 C  
Pantone uncoated : P 179-1 U

The logo for Gnosis Builders is centered on a light mint green background. The logo consists of a stylized icon to the left of the text "Gnosis Builders". The icon is a dark green semi-circle with a green dot above it and a green triangle to its right. The text "Gnosis" is in a bold, dark green, sans-serif font, and "Builders" is in a regular, dark green, sans-serif font below it.


**Background - Mint**

RGB : 235, 243, 233  
CMYK : 11, 1, 13, 0  
Hex code : ebf3e9  
Pantone coated : P 139-9 C  
Pantone uncoated : P 139-9 U

# On backgrounds / black and white

If logos need to be shown on unlisted background colors or photos, or the designs only can be shown in mono colors, please use black and white versions to ensure better presentation. Besides, please refer to the color chart on the left to choose the proper white or black mono logo to maintain good legibility.


White mono logo



**Black**

RGB : 0, 0, 0  
CMYK : 73, 66, 66, 84  
Hex code : 000000  
Pantone coated : P 179-16 C  
Pantone uncoated : P 179-16 U

Black mono logo



**White**

RGB : 255, 255, 255  
CMYK : 3, 1, 1, 0  
Hex code : ffffff  
Pantone coated : P 179-1 C  
Pantone uncoated : P 179-1 U

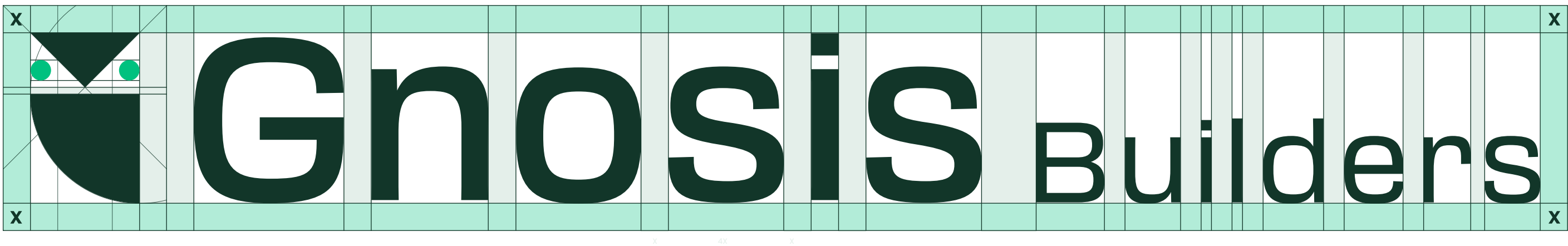


# Clear space and minimal size

Good legibility of logo presentation is essential to enhance user experience across diverse touchpoints. Therefore, When doing designs, please ensure that any design elements are not put in a clear space. Furthermore, please make the logo bigger than the minimal regulated size for digital and printed uses.

## Clear space

### Horizontal logo



Please keep 1X clear space around the logo

### Vertical logo



Please keep 1X clear space around the logo

## Minimal size

### Horizontal logo



**Minimal Height**  
Digital use : 50 px  
printed use : 7 mm

**Minimal Width**  
Fix ratio as height

### Vertical logo



**Minimal Height**  
Digital use : 75 px  
printed use : 14 mm

**Minimal Width**  
Fix ratio as height



# Dos and Dont's

Please see the examples below to avoid inappropriate use of the logo.



✗ Do not rotate any part of the logo !



✗ Do not change any color of the logo !



✗ Do not create new layouts for the logo !



✗ Do not change the ratio between the logo mark and the logotype !



✗ Do not use drop shadow or any other effects on the logo !



✗ Do not re-create using any other typeface !



✗ Do not use the logo as a pattern !



✗ Do not outline the logo !

# Dos and Dont's

Please see the examples below to avoid inappropriate use of the logo.



✗ Do not distort the logo !



✗ Do not crop the logo !



✗ Do not change the transparency of the logo !



✗ Do not use full-color logos on unlisted background colors on page.10.




✗ Do not put other elements within the clear area of the logo ! Please refer to page.12.



✗ Do not show the logo in an inappropriate size ! Please refer to page.12.



△ If need to use the logo on unlisted background colors from the page.09, please use black and white logos.



△ You can use the solo logo mark if there are any necessary cases, such as profile photos, favicon, etc.

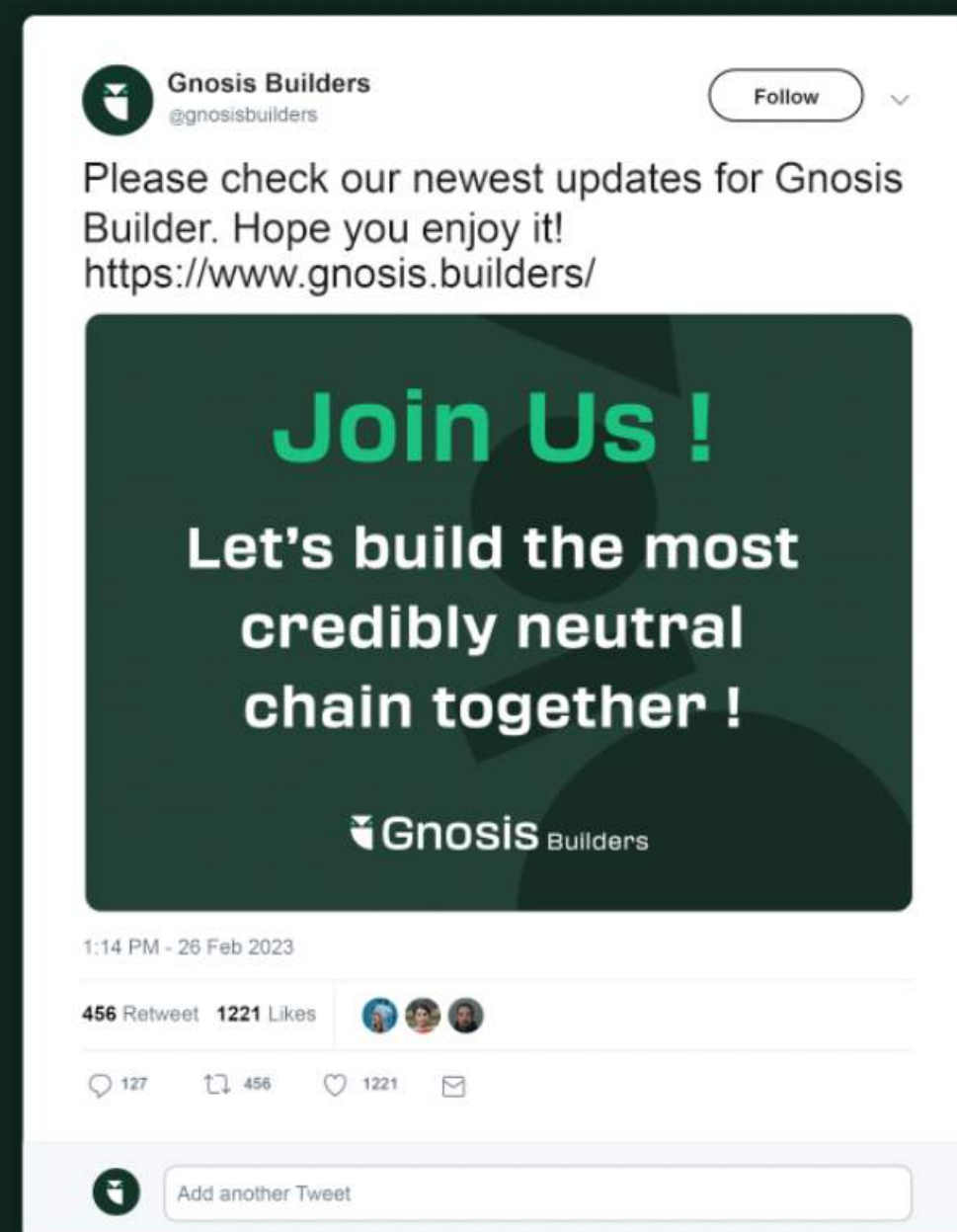


# Applications

Please refer to the examples below and follow the logo design guidelines to use the logo in different cases. The designs below are for reference and are not the final versions.









# Typography

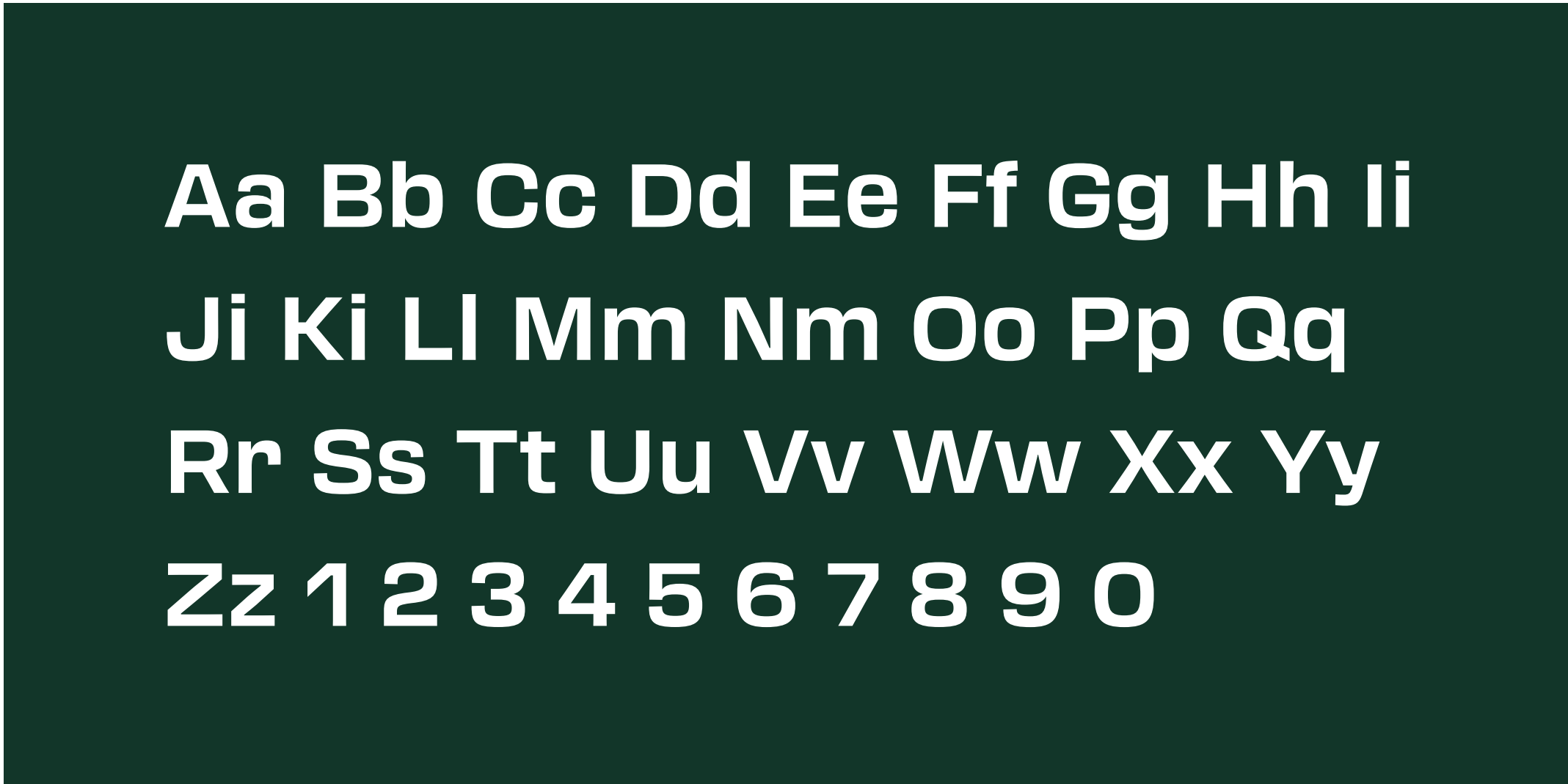
typeface, example pairings, colors in typography,  
and dos and dont's



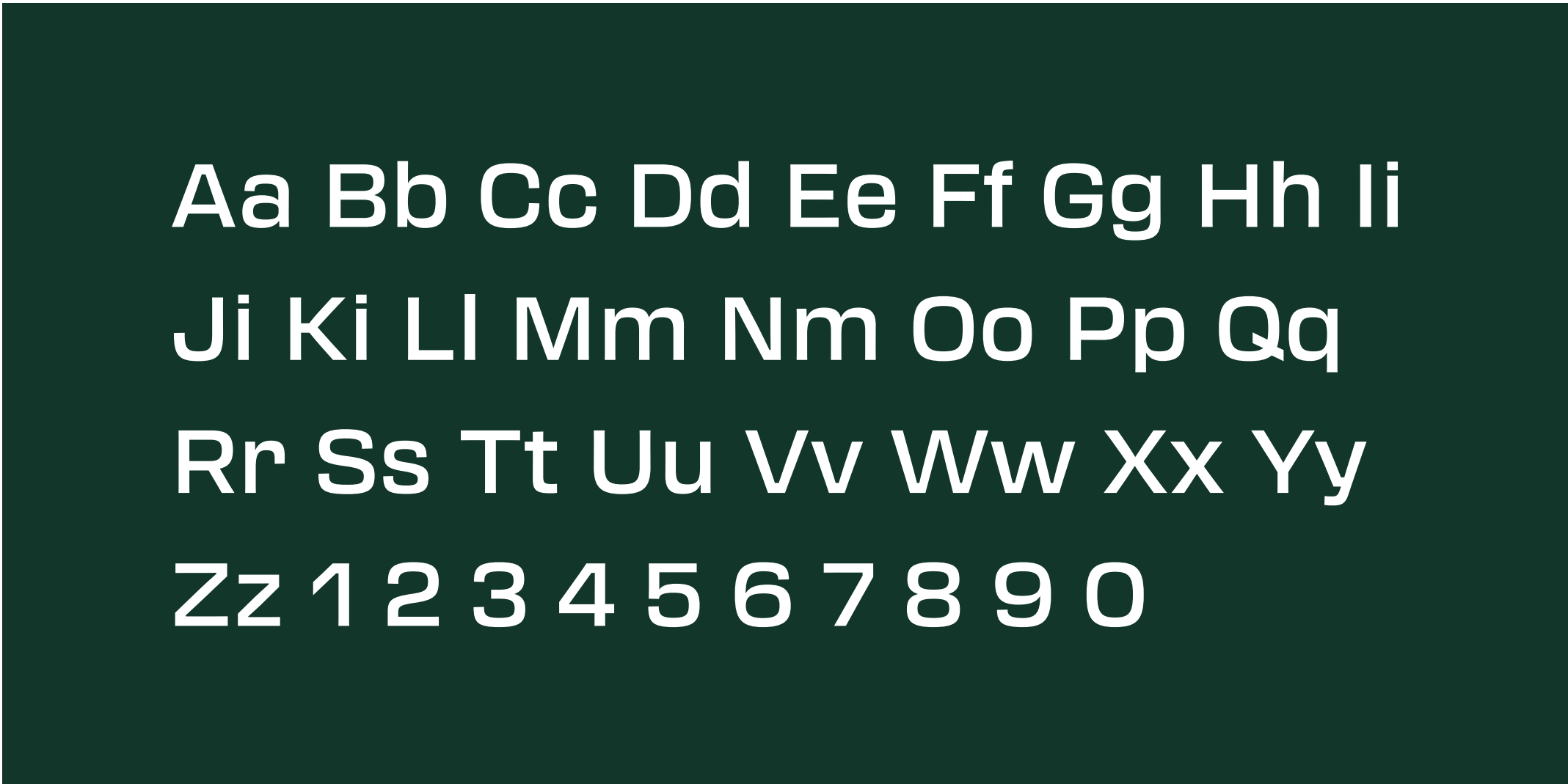
# Typeface / headline and subhead

To reach the best legibility of text presentation and keep the consistent reading experience in our designs, please use Transducer as the typeface for the headline and subhead. In this typeface, two different font weights can be selected. : **Transducer Bold** and **Transducer Medium**.

Transducer - Bold



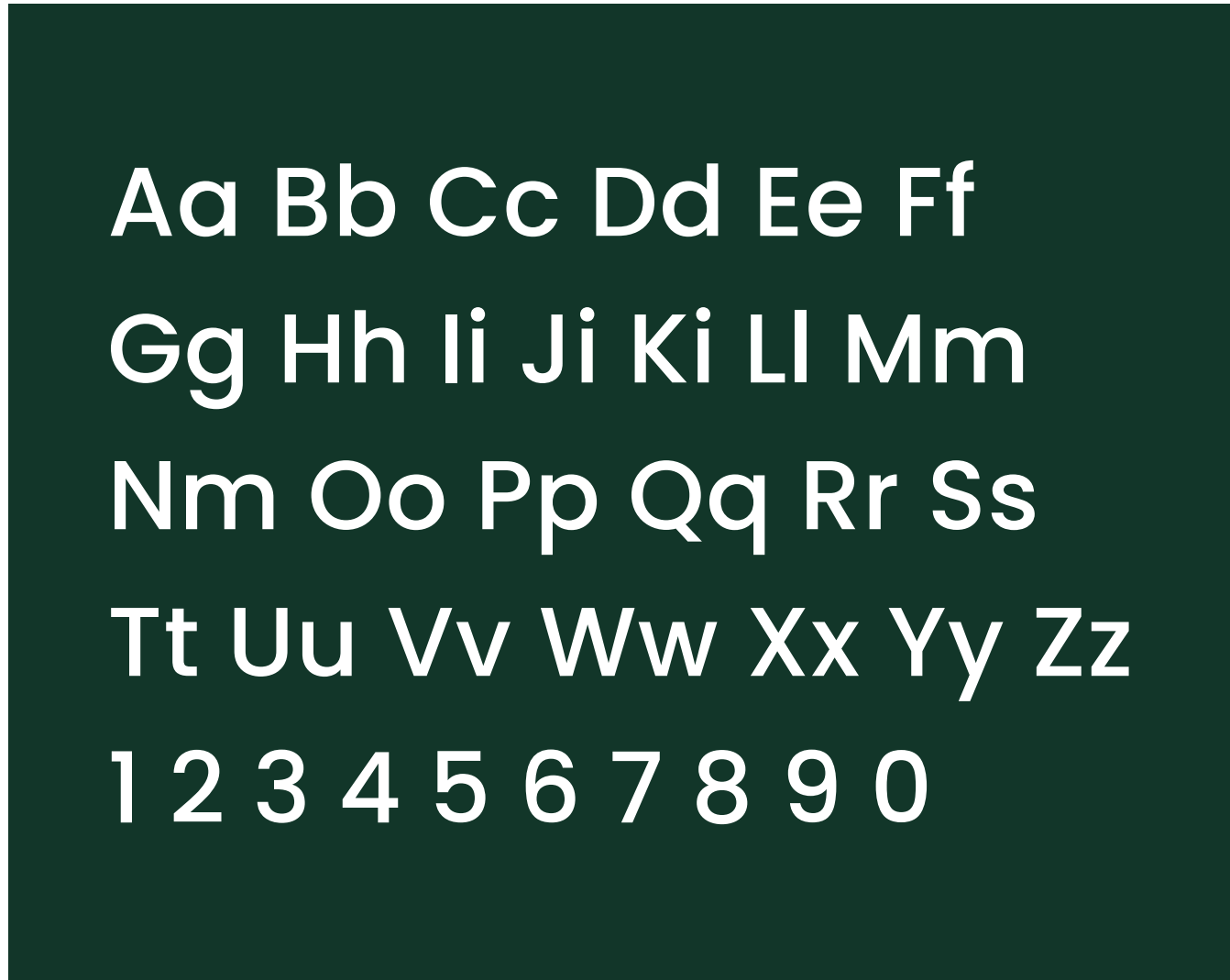
Transducer - Medium



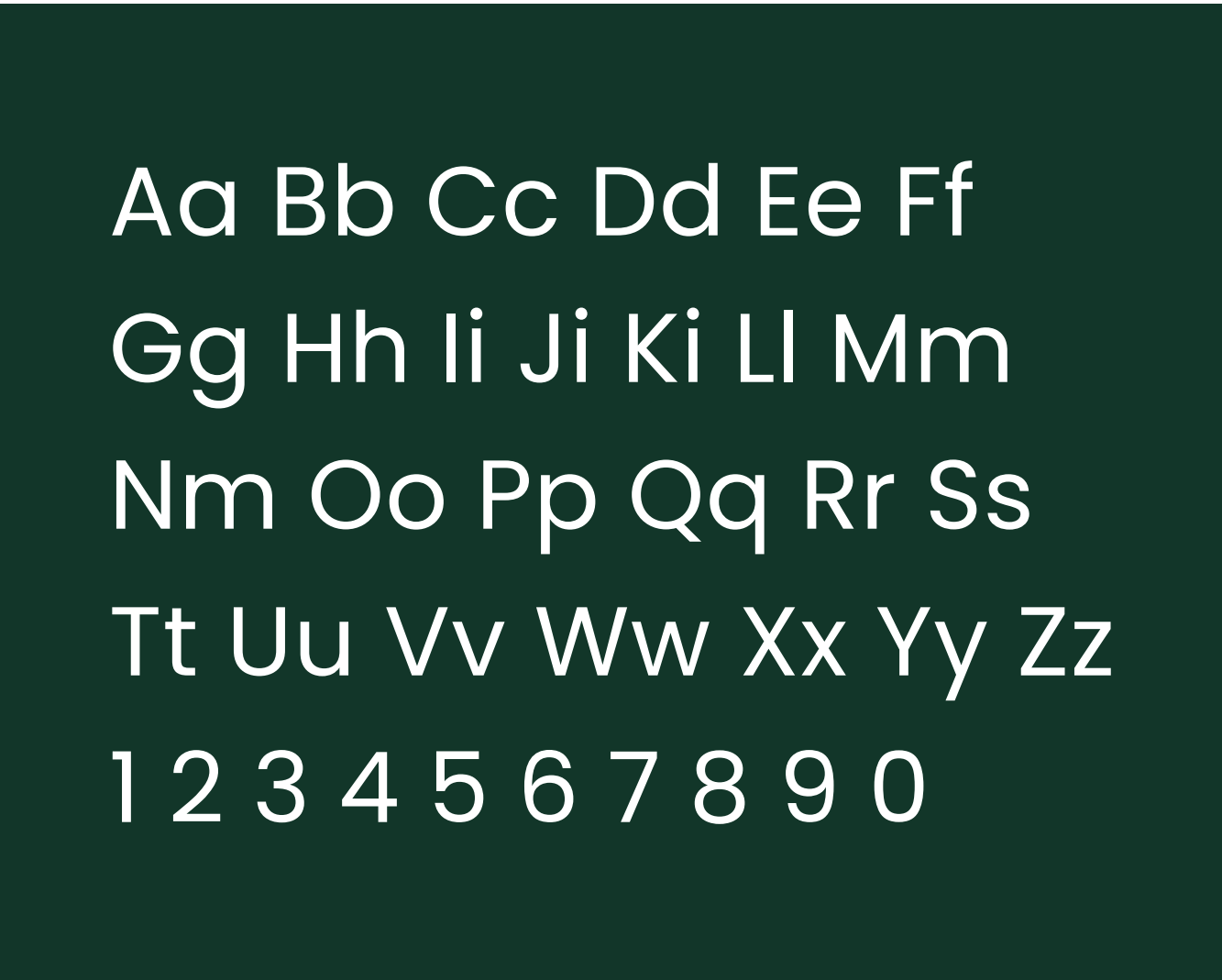
# Typeface / body copy

Regarding the body copy in the designs, please use Poppins as the typeface. In this typeface, three font weights can be selected: **Poppins Medium**, **Poppins Regular**, and **Poppins Light**.

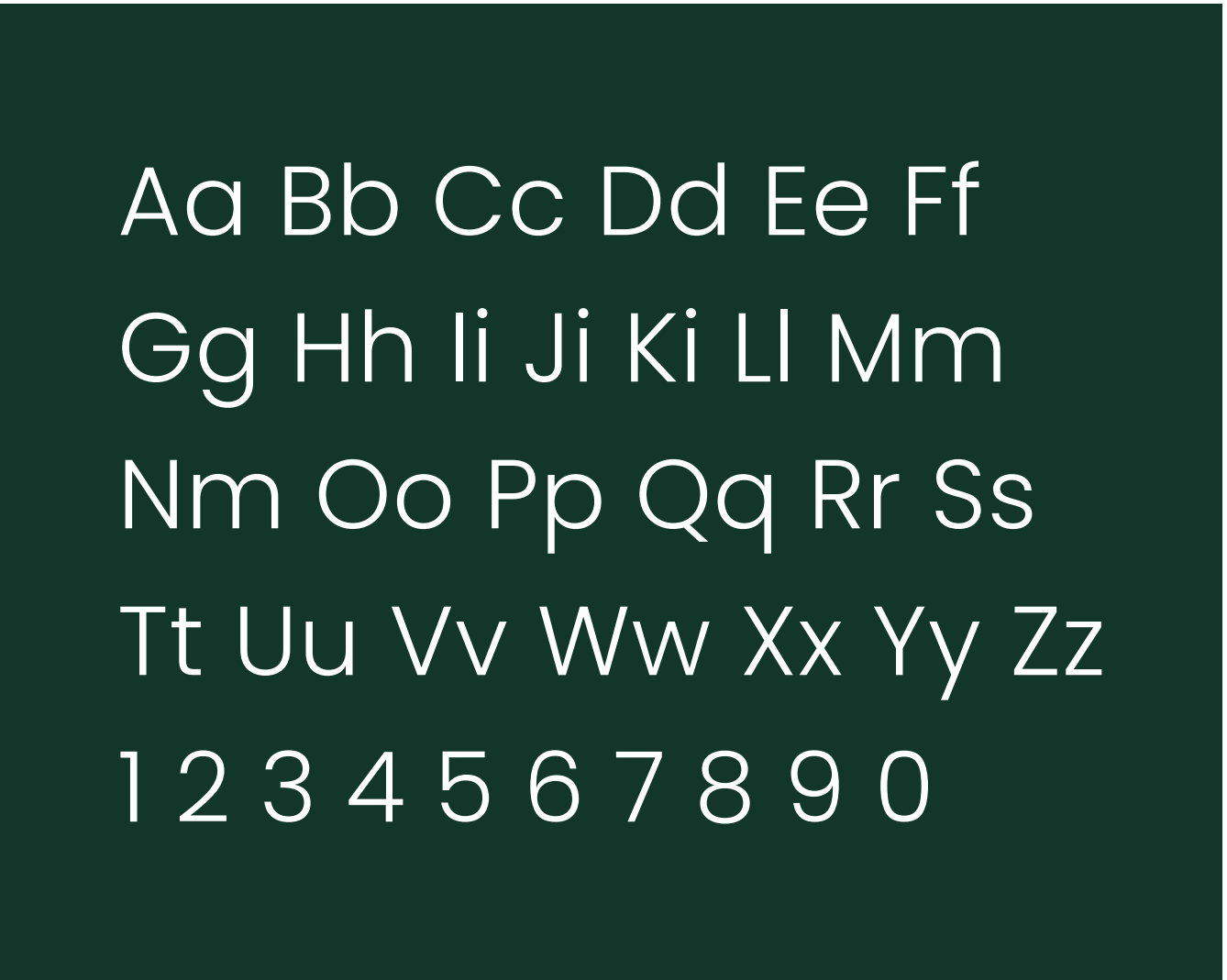
Poppins - Medium



Poppins - Regular



Poppins - Light



# Example pairings

Depending on different use cases, you can flexibly combine headline, subhead, and body copy. However, please remember to choose a suitable typeface to ensure the font presentation consistent across all designs from Gnosis Builders.

Headline + subhead + body copy

# A New Era for Gnosis Chain

## The most credibly neutral chain

Gnosis Builders is the ecosystem team for Gnosis Chain. Our mission is to make Gnosis Chain the most credibly neutral chain buttressed by a highly decentralized validator network.

Headline + subhead

# A New Era for Gnosis Chain

## The most credibly neutral chain

Headline / subhead + body copy

# A New Era for Gnosis Chain

Gnosis Builders is the ecosystem team for Gnosis Chain. Our mission is to make Gnosis Chain the most credibly neutral chain buttressed by a highly decentralized validator network.

# Colors in typography / headline and subhead

To maintain clear legibility, ensuring enough color contrast between text elements and the background behind them is essential. In the session, there are some instructions regarding the colors of the headline and subhead in your designs.

## Primary font colors

	<b>Olive</b> RGB : 18, 54, 41 CMYK : 65, 41, 60, 48 Hex code : 123629		<b>White</b> RGB : 255, 255, 255 CMYK : 3, 1, 1, 0 Hex code : ffffff
100%	<b>Hi, I’m headline</b>	100%	<b>Hi, I’m headline</b>
80%	<b>Hi, I’m headline</b>	80%	<b>Hi, I’m headline</b>

You should use olive color for the text when the background is a light color. Conversely, it is good to show the text in white when the background is a dark color. It is acceptable to use transparency in both 100% and 80%.

## Accent font colors

	<b>Green</b> RGB : 0, 193, 127 CMYK : 86, 1, 72, 3 Hex code : 00c17f
100%	<b>Hi, I’m headline</b>

When you need to emphasize the headline or subhead or a specific part of them in the designs, you can use the green color and keep 100% transparency.

# Colors in typography / body copy

To maintain clear legibility, ensuring enough color contrast between text elements and the background behind them is essential. In the session, there are some instructions regarding the colors of the body copy in your designs.

## Primary font colors

	<div><div>Olive</div><div>RGB : 18, 54, 41</div><div>CMYK : 65, 41, 60, 48</div><div>Hex code : 123629</div></div>		<div><div>White</div><div>RGB : 255, 255, 255</div><div>CMYK : 3, 1, 1, 0</div><div>Hex code : ffffff</div></div>
100%	This is body copy, the content in this area is only for presenting colors in Gnosis Builders' typography application.	100%	This is body copy, the content in this area is only for presenting colors in Gnosis Builders' typography application.
80%	This is body copy, the content in this area is only for presenting colors in Gnosis Builders' typography application.	80%	This is body copy, the content in this area is only for presenting colors in Gnosis Builders' typography application.
		60%	This is body copy, the content in this area is only for presenting colors in Gnosis Builders' typography application.

You should use olive color for the text when the background is a light color. Conversely, it is good to show the text in white when the background is a dark color. It is acceptable to use transparency in both 100% and 80%.

## Accent font colors

	<div><div>Green</div><div>RGB : 0, 193, 127</div><div>CMYK : 86, 1, 72, 3</div><div>Hex code : 00c17f</div></div>
100%	This is body copy, the content in this area is only for presenting colors in Gnosis Builders' typography application.

You only can use Green for the body copy when the background is Olive!



# Dos and Dont's

Please see the examples below to avoid inappropriate use of the typography

A New Era for Gnosis Chain

Gnosis Builders is the ecosystem team for Gnosis Chain. Our mission is to make Gnosis Chain the most credibly neutral chain buttressed by a highly decentralized validator network.

✗ Do not use the unlisted font-weight for Transducer and Poppins in the designs !

A New Era for Gnosis Chain

Gnosis Builders is the ecosystem team for Gnosis Chain. Our mission is to make Gnosis Chain the most credibly neutral chain buttressed by a highly decentralized validator network.

✗ Do not switch the typeface in headline / subhead and body copy !

A New Era for Gnosis Chain

Gnosis Builders is the ecosystem team for Gnosis Chain. Our mission is to make Gnosis Chain the most credibly neutral chain buttressed by a highly decentralized validator network.

✗ Do not use other fonts in any designs from Gnosis Builders !

A New Era for Gnosis Chain

Gnosis Builders is the ecosystem team for Gnosis Chain. Our mission is to make Gnosis Chain the most credibly neutral chain buttressed by a highly decentralized validator network.

✗ Do not use unlisted colors for the fonts !

A New Era for Gnosis Chain

Gnosis Builders is the ecosystem team for Gnosis Chain. Our mission is to make Gnosis Chain the most credibly neutral chain buttressed by a highly decentralized validator network.

✗ Do not show the fonts with low transparency when the background color is similar !

A New Era for Gnosis Chain

Gnosis Builders is the ecosystem team for Gnosis Chain. Our mission is to make Gnosis Chain the most credibly neutral chain buttressed by a highly decentralized validator network.

✗ Do not change the transparency of the headline or subhead when their colors are the Green color !

A New Era for Gnosis Chain

Gnosis Builders is the ecosystem team for Gnosis Chain. Our mission is to make Gnosis Chain the most credibly neutral chain buttressed by a highly decentralized validator network.

✗ Do not use the Green color in the body copy when the background is not the solid Olive color !

A New Era for Gnosis Chain

Gnosis Builders is the ecosystem team for Gnosis Chain. Our mission is to make Gnosis Chain the most credibly neutral chain buttressed by a highly decentralized validator network.

⚠ You can use the Green color for the body copy when the background is Olive !

# Next updates

Color palette