

AtliQ Hardwares





























FILTERS

region All
division All
market All

Customer
Performance Report
All values in INR

Row Labels	2019	2020	2021	2021 vs 2020
Acclaimed Stores	1.4M	2.9M	10.9M	278.08%
All-Out		0.2M	0.8M	395.70%
Amazon	12.2M	37.5M	82.1M	118.87%
Argos (Sainsbury's)	0.4M	0.7M	2.3M	205.98%
Atlas Stores	0.2M	0.7M	3.2M	370.34%
AtliQ e Store	7.2M	23.7M	53.0M	123.83%
AtliQ Exclusive	9.6M	17.7M	61.1M	245.77%
BestBuy	0.9M	1.8M	6.3M	256.08%
Boulanger	0.2M	0.8M	4.1M	392.93%
Chip 7	0.6M	1.3M	5.5M	316.07%
Chiptec		0.4M	3.0M	622.03%
Control	0.9M	2.2M	7.7M	249.23%
Coolblue	0.5M	1.2M	4.2M	260.00%
Costco	1.1M	2.8M	9.3M	237.37%
Croma	1.7M	2.5M	7.5M	205.11%
Currys (Dixons Carphone)	0.3M	0.8M	1.9M	146.94%
Digimarket	0.8M	1.7M	4.1M	141.05%
Ebay	2.6M	6.3M	15.2M	142.16%
Electricalsara Stores	0.1M	0.6M	1.9M	185.96%
Electricalsbea Stores		0.1M	0.7M	404.64%
Electricalslance Stores	0.1M	0.7M	2.3M	213.34%
Electricalslytical	1.8M	2.6M	11.9M	357.50%
Electricalsocity	2.3M	3.5M	12.4M	258.75%
Electricalsquipo Stores	0.2M	0.7M	3.6M	435.32%
Elite	0.4M	0.8M	4.1M	395.52%
Elkjøp	0.5M	1.3M	5.2M	291.90%
Epic Stores	0.4M	0.9M	4.2M	346.06%
Euronics	0.4M	0.9M	3.9M	344.67%
Expert	0.8M	1.8M	6.4M	263.98%
Expression	1.7M	3.0M	9.8M	228.24%
Ezone	1.5M	2.0M	7.9M	291.62%
Flawless Stores	0.1M	0.5M	1.8M	296.28%
Flipkart	2.9M	8.3M	19.3M	131.03%
Fnac-Darty	0.5M	0.8M	2.9M	249.77%
Forward Stores	0.6M	1.5M	4.1M	171.97%
Girias	1.5M	2.1M	8.7M	319.29%
Info Stores	0.1M	0.5M	1.8M	284.09%
Insight	0.4M	1.0M	2.8M	171.84%
Integration Stores		0.2M	1.4M	787.19%
Leader	4.7M	6.0M	18.8M	214.81%
Logic Stores	0.2M	0.9M	4.8M	415.17%

Lotus	1.5M	2.1M	8.1M	 282.61%
Neptune	1.0M	3.4M	16.1M	 371.50%
Nomad Stores	0.5M	1.6M	4.0M	 146.89%
Notebillig	0.2M	0.4M	1.1M	 187.39%
Nova		0.0M	0.4M	 2564.92%
Novus	1.9M	3.7M	9.9M	 164.20%
Otto	0.3M	0.4M	1.2M	 198.58%
Premium Stores	0.5M	1.1M	3.9M	 253.09%
Propel	1.6M	2.5M	10.8M	 340.64%
Radio Popular	0.5M	1.5M	5.3M	 262.56%
Radio Shack	0.8M	1.7M	5.4M	 211.51%
Reliance Digital	1.6M	2.6M	9.7M	 277.90%
Relief	0.4M	1.0M	4.1M	 303.57%
Sage	4.8M	6.4M	20.7M	 221.52%
Saturn	0.2M	0.4M	1.2M	 210.46%
Sorefoz	0.6M	1.1M	4.7M	 333.63%
Sound	0.6M	1.7M	4.4M	 160.26%
Staples	1.2M	2.9M	8.8M	 206.95%
Surface Stores	0.1M	0.5M	2.1M	 298.80%
Synthetic	1.9M	4.4M	12.2M	 175.98%
Taobao	0.2M	1.3M	3.3M	 148.66%
UniEuro	0.6M	1.6M	7.3M	 357.03%
Vijay Sales	1.7M	2.1M	8.5M	 297.78%
Viveks	1.6M	2.2M	7.8M	 248.10%
walmart	1.3M	2.6M	9.7M	 270.45%
Zone	0.3M	1.6M	5.3M	 236.20%
Grand Total	87.5M	196.7M	598.9M	204.48%