

FILTER PANEL

Location Type

All

Outlet Size

All

Item Type

All

TOTAL SALES

₹ 997.2K



AVG SALES

₹ 141.24



AVG RATINGS

3.92

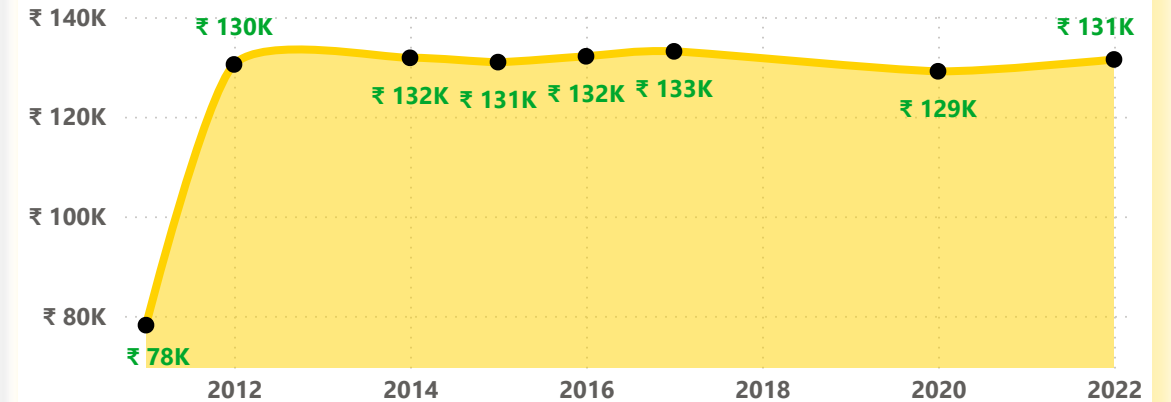


TOTAL ITEMS

7K



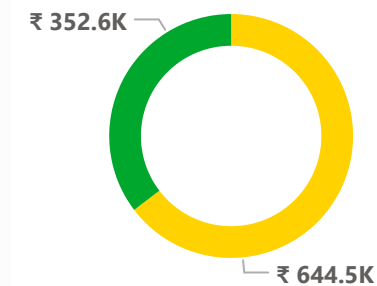
ESTABLISHMENT YEAR VS SALES



Total Sales No of items Average Sales average ratings

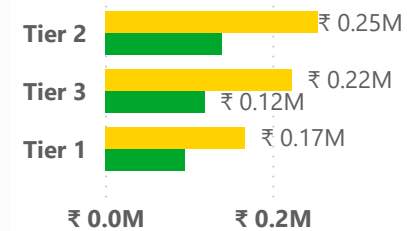
FAT CONTENT

Low Fat Regular

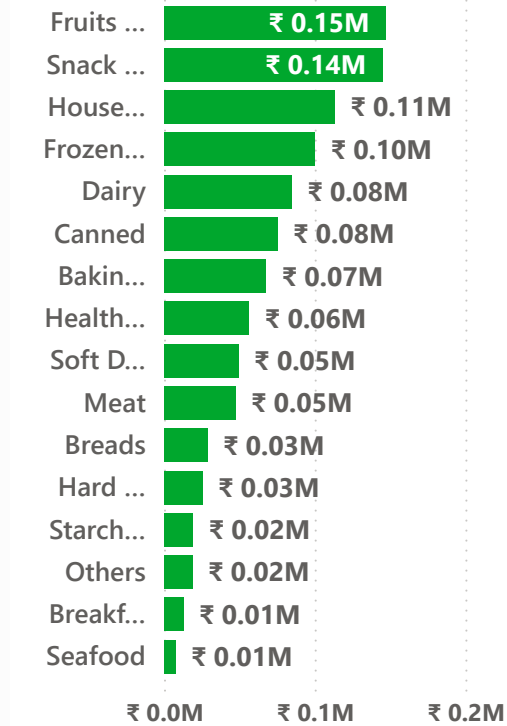


FAT BY OUTLET

Low Fat Regular

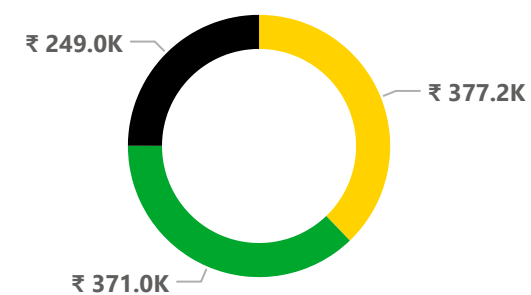


ITEM CATEGORY

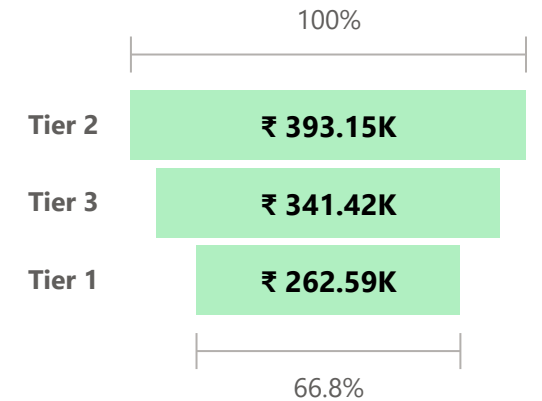


OUTLET SIZE VS SALES

Medium Small High



OUTLET LOCATION VS SALES



Outlet Type	Sales	No of items	Avg Sales	Avg Ratings	Item Vis
Grocery Store	₹ 78,131.5666	555	₹ 140.7776	3.92	0.10
Supermarket Type1	₹ 7,87,549.8928	5577	₹ 141.2139	3.92	0.06
Supermarket Type2	₹ 1,31,477.7764	928	₹ 141.6786	3.93	0.06