

NAME: GOKULACHSELVAN C D

ROLL NO: CB.EN.U4CYS21019

APPL NO: 1006560

SUBJECT: UID

TEAM NO: 3

TOPIC: ALUMINI PORTAL

ASSIGN NO: 1

DATE: 22/10/2022

USER ANALYSIS:

- Gone through the Alumni portal of various colleges like VIT, KCT, SNS and Bannari and concluded the requirements of our 'CYS ALUMNI PORTAL'.
 - **MAJOR REQUIREMENTS:**
 - **USER:** Cyber Security Department.
 - **END USER:** College alumnus and Faculties.
 - **AGE GROUP:** 20-60.
 - **3 KINDS OF PERMISSIONS:** Alumni, Faculty and Admin.
 - **DATABASE REQUIRED:** Alumni details, Staff Details
 - **WEBSITE TITLE:** "CYS ALMA CONNECT"
-

FEATURES OF THIS SITE:

- Alumni can register themselves and can easily connect with their colleagues and their respective faculties in one hassle-free platform.
 - Alumnus can easily communicate with each other using this platform.
 - They can even host or organize any events within the department.
 - Alumni will be notified about each happening in the department.
 - Alumni can find Job vacancies in the department.
 - They can even recruit their colleagues for their respective organizations.
 - Overall, they can be in good touch with the department.
-

THREE KINDS OF USER PERMISSIONS:

STUDENT:

- Can register with their respective domain(B.Tech, M.Tech, P.hd) with their credentials like (Name, DOB, Roll number, Mobile number, Email, etc..).

- Once registered their account will be activated if it is approved by faculties or Admin.
- They can also make changes to their basic profile (qualification, job, photo, etc..) anytime once they are approved.
- They can view their batch mates and alumni year-wise.
- He/She can make them friends and can chat with them.
- They can Organize or host events within departments.
- They can even connect with their faculties.
- They can find any Job vacancies within the department.
- They can even help in the advancement of their department by donating funds and other materials.
- They can even recruit their colleagues for their business/organization.

FACULTY:

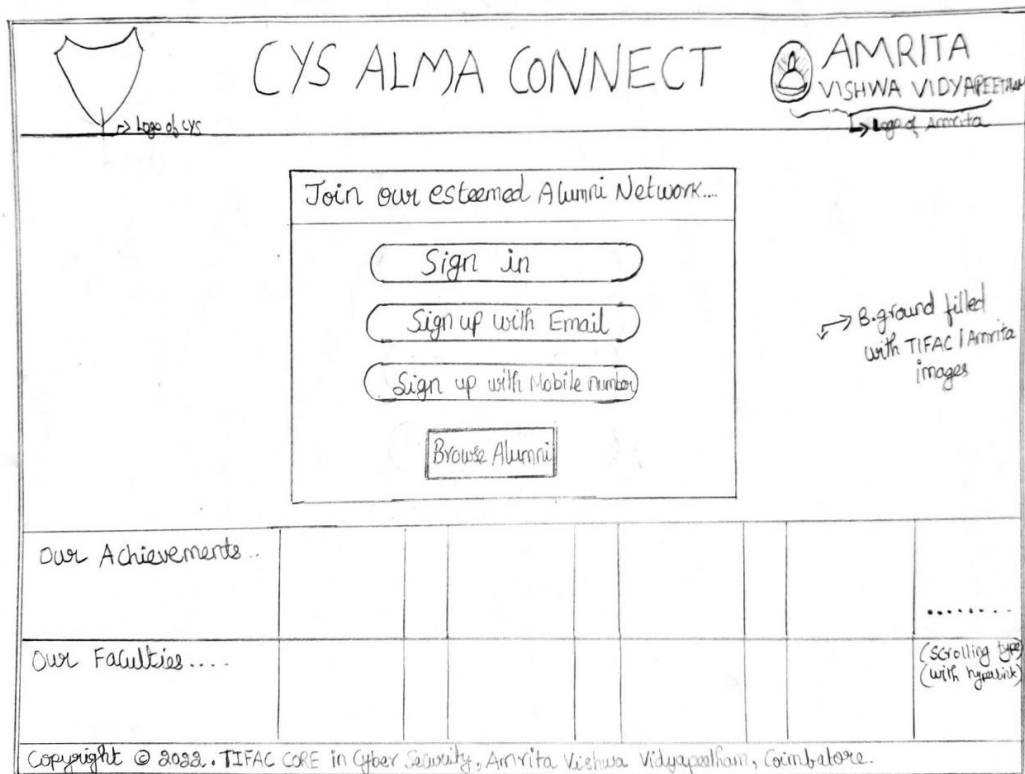
- Faculties can approve or decline the account activation of each student.
- They can make changes to their profile anytime.
- They can view their students batch-wise.
- They can chat with each of them by simply clicking their profile.
- They can even remove any of their students if they are not maintaining good social conduct.
- They can create events, add members or departments, and appoint organizers and coordinators.
- They can post any notifications or information in the community area.

ADMIN:

- Admin can add faculties of their department.
 - Admin can add or remove any student or faculty.
 - Admin can post Job vacancies in the department.
-

LAYOUT DESIGN:

→HOME PAGE:



The Homepage contains a header with the department's logo, the webpage's name and the institution's logo.

Next to it there is a permanent pop-up with various buttons for Sign in and sign up respectively and it also has a button to search and find the alumni of the department this pop-up is surrounded by a beautiful background picture of our department.

It also explains the department's testimonial to the users in an attractive way and below it, all our faculty member's images and their names are displayed in scrolling mode with hyperlink mode. Finally, there is a footer with copyright details.

→ SIGNUP PAGE:

TIFAC CORE
Logo

CYS ALMA CONNECT

Amrita
Logo

Sign Up/Register

Related icon
B.Tech

Related icon
M.Tech

Related icon
Ph.D

Some Bg images

Our Achievements.....
(Scrolling.....)

Copyright © 2022. TIFAC CORE in Cyber Security, Amrita Vishwa Vidyapeetham, Coimbatore.

If we clicked the signup button on the homepage it redirects us to a page where it asks whether you are a B.Tech or an M.Tech or a PhD student if you click on your desired option it will redirect you to a signup page.

TIFAC CORE
Logo

CYS ALMA CONNECT

Amrita
Logo

Sign up page

Photo*: Upload Photo Under 5mb
(Accepted format jpg and png)

Name*: Enter your name as in ID

Roll number*: Enter your roll number

DOB*: Enter your DOB

Email*: Enter your email

Mobile no*: Enter your mobile no

Enter OTP:

Already have an account.

Password*: Enter strong password

Confirm password*: Re-enter your password

Address*:

Joining year*: ▼

Graduating year*: ▼

Workplace name:

Workplace city:

Interested in recruiting your Colleagues ☒

Some Bg images related to TIFAC/Amrita

Copyright © 2022. TIFAC CORE in Cyber Security, Amrita Vishwa Vidyapeetham, Coimbatore.

The Signup page contains the following fields Photo, Name, Roll Number, DOB, Email, Mobile number, Address, Joining Year, Graduating year, Workspace name, Workspace city and Work Role and it also asks the user whether he/she is interested in recruiting their colleagues or not.

After filling in all these details they need to accept the Terms and Conditions of this site and they can register to this Alumni network.

→VERIFICATION PAGE:

The sketch shows a web page layout for 'CYS ALMA CONNECT'. At the top, there are two logos: 'TIFAC Logo' on the left and 'Armita Logo' on the right. The title 'CYS ALMA CONNECT' is centered at the top. Below the title, there is a large central box containing a warning icon (an exclamation mark inside a circle) and the text 'Verification Pending'. Below this, it says 'Your details will be reviewed and you'll be able to Log in Once your Profile is Verified.' and '(Verification will be completed within 24 hours)'. At the bottom of this box is an 'OK' button. To the right of this box, there is a note with an arrow pointing to the text: 'Eg. will be images of TIFAC/Armita'. Below the central box, there is a section titled 'Our Achievements.....' with the note '(scrolling)' next to it. At the very bottom of the page, there is a copyright notice: 'Copyright © 2022. TIFAC CORE in Cyber Security, Armita Vishwa Vidyapeetham, Coimbatore'.

Once they clicked the sign-up page with all the details filled they will not be able to access their accounts immediately their account details will be verified by faculty members or admin if their details are legitimate their account will be verified and they will be notified once their account is verified after successful verification they can Sign in and access all the benefits of this site.

→ SIGN-IN PAGE:

The wireframe shows a web page titled "CYS ALMA CONNECT" with "TIFAC Logo" on the left and "Amrita Logo" on the right. The main content area is titled "Sign in" and contains the following elements:

- Form fields: "Email/Phone*: [Enter Email/Phone number]", "ID number: [Enter your Roll no/ID no]", and "Password*: [Enter your password]".
- A "Verify" section with the text "Click the below checkbox to verify" and a checkbox.
- A "Login" button.
- A "Forgot Password?" link.
- A "New user.... Sign up" button.

Handwritten notes include "Eg Picture Any (Amrita/TIFAC) Picture" with an arrow pointing to the password field and "Our Achievements.... (scrolling.....)" below the form.

Copyright © 2022. TIFAC CORE in Cyber Security, Amrita Vishwa Vidyapeetham, Coimbatore.

Once the user clicked the sign-in page he will be redirected to the sign-in page where he needs to enter his email/phone number, ID number and password if all these details of his entries are matched with the database he will be successfully logged in or else it will throw a warning that 'Account does not exist with this Email/Mobile number currently register your account before Sign-in' or 'Password is incorrect please try again or click forgot password to Reset your Password'.

This page has also the option to go to the Sign-in page directly.

→ FORGOT PASSWORD PAGE:

The wireframe shows a web page titled "CYS ALMA CONNECT" with "TIFAC Logo" on the left and "Amrita Logo" on the right. The main content area is titled "Reset Password" and contains the following elements:

- Form fields: "Email/Phone*: [Enter email/Phone no]", "ID number*: [Enter Id no/roll number]", "New Password*: [Enter new Password]", and "Re-enter Password*: [Re-enter your Password]".
- A "Reset Password" button.
- A "Sign in" button.

Handwritten notes include "Eg. can be a picture from TIFAC/Amrita" with an arrow pointing to the password fields and "Our Achievements.... (scrolling.....)" below the form.

* Please use strong Password (min 8 characters with a special character and a number)

Copyright © 2022. TIFAC CORE in Cyber Security, Amrita Vishwa Vidyapeetham, Coimbatore.


Once the user forgets his/her password, he/she can click the forgot password option on the sign-in page to reset his password.

On this Reset Password page, the user needs to enter his email/phone number and his ID number to reset his password.


Once his all details are in the database his password will be changed successfully.

This page also suggests using strong passwords and also has a button to go back to the sign-in page.

→STUDENT'S HOME PAGE AFTER SIGN-IN:



CYS ALMA CONNECT




Alumni ▼	Faculties ▼	Friends ▼	Events ▼	Job ▼	Donate ▼	Profile ▼
View your batchmates View all batchmates	View your staffs View all staffs	View your friends Find a new friend Chat with your friend	Create an event Host an event Join an event	Search Jobs View vacancies Recruit your batchmates	Fund Equipment	View Edit Delete


Job vacancies in the department:

① Assistant Professor with 2 years experience, interest in Cryptography Click here to apply

Copyright © 2022. TIFAC CORE in Cyber Security, Amrita Vishwa Vidyapeetham, Coimbatore.



CYS ALMA CONNECT



Alumni ▼	Faculties ▼	Friends ▼	Events ▼	Job ▼	Donate ▼	Profile ▼
View your batchmates View all batchmates	View your staffs View all staffs	View your friends Find a new friend Chat with your friend	Create an event Host an event Join an event	Search Jobs View vacancies Recruit your batchmates	Fund Equipment	View Edit Delete

CYS ALUMNI NETWORK

2022	▼
2021	▼
2020	▼
2019	▼
2018	▼
2017	▼
2016	▼
2015	▼

Job vacancies in the department:

① Assistant Professor with 2 years experience, interest in Cryptography Click here to apply

Copyright © 2022. TIFAC CORE in Cyber Security, Amrita Vishwa Vidyapeetham, Coimbatore.

After signing in, students can view their batchmates and faculties and make inter-department friends online and chat with them. They can even create or host or join an event, they can search for any jobs listed by their alumni network or recruit their batchmates by creating new job vacancy posts. If they wish they can even donate to the department also they can view, edit or delete their profile.

→FACULTY'S HOME PAGE AFTER SIGN-IN:

Similar to students, faculties have all the above features, added they can verify or reject the student's account and they can even remove the students also they can also view their batch students year-wise.

→ADMIN'S HOME PAGE:

Admin can create an account for faculties and can add or remove any student or faculty and can post Job vacancies in the department or make any changes to the site.
